





## **Contents**

	وروائلون باو ومنالونا	- a f   C a	. al a .a (	7 la a lunga a la
	- introvationo	$\alpha \mapsto \alpha \cap \alpha$	MAP (	
02	Introduction	OFFORE	IUGI (	Juanuan

**04** Vision

**05** Mission

**06** Company Profile

**08** Shareholders' Information

**09** Organization Chart

10 Notice of Annual General Meeting English & Urdu

26 Chairman's Review English & Urdu

28 Directors' Report English & Urdu

40 Auditor's Report to the Members

**47** Financial Statements

85 Statement of Compliance with the Code of Corporate Governance

Review Report to the Members on Statement of Compliance with the Code of Corporate Governance

89 Key Operating and Financial Data

90 Pattern of Shareholding

91 Categories of Shareholders

92 Directors' Report on Consolidated Financial Statements English & Urdu

**94** Auditors' Report on Consolidated Financial Statements

99 Consolidated Financial Statements

Form of Proxy

Dividend Mandate Form

# At the helm of the wheel



Late General Habibullah Khan Khattak

# General Habibullah Khan Khattak was the Founder Chairman of the Bibojee Group of Companies.

Today, the Group is an industrial empire with an extensive portfolio of businesses comprising three cotton spinning mills, a woolen mill, two automobile assembling plants with extensive marketing setups, a general insurance company, Pakistan's largest tyre manufacturing company, a construction company and two Trusts for supporting education and wildlife protection.



#### **An Illustrious Founder**

Fondly known as 'Bibojee', General Habibullah Khan Khattak was born on October 17, 1913 in Wana. He was the son of the renowned personality Khan Bahadur Kuli Khan Khattak. He completed his F.Sc from Islamia College, Peshawar and gave an early glimpse of his potential when in 1934, he became one of 25 candidates to be selected from the Subcontinent from the First Course 'The Pioneers' at the Indian Military Academy, Dehradun.

During his career as a soldier, he rose swiftly through the ranks to become the Chief of Staff of the Pakistan Army at the young age of 45. He was mentioned in dispatches for gallantry in the Second World War and was later awarded Sitara-e-Pakistan and the American Legion of Merit. He retired from the Pakistan Army in December 1959 at the young age of 46 but instead of resting on his laurels, he soon embarked upon a new career as an industrialist, which was to bring him even greater fame and respect.

#### **Core Values: Perseverance, Dynamism and Professionalism**

The business empire of General Habibullah was built on the above-mentioned core values and with his innate knack of identifying sick units and expertly reviving them he made his Group emerge as one of the fastest growing industrial conglomerates of Pakistan. A man of vision, General Habibullah developed an informed insight into Pakistan's economy and was blessed with the Midas touch, essential for successful entrepreneurship. He is also credited with introducing the trend of professional management which was subsequently emulated by other Pakistani business houses. He believed that Human Resource is the most important and lasting asset of any business.

#### Philanthropy: The Love of Giving Back

In addition to being a gifted entrepreneur, General Habibullah was also a great philanthropist who believed in generously giving back to his country - his expertise, experience and financial resources. It was in that spirit that he founded the Waqf-e-Kuli Khan (WKK) in memory of his late father. WKK promotes education and is a fine example of Corporate Social Responsibility which has benefitted thousands of deserving students. The General was also a well-known animal lover, who established The Pakistan Wildlife Conservation Foundation (PWCF) for supporting wildlife in Pakistan. General Habibullah passed away on December 23, 1994 leaving behind a legacy of dynamic leadership, brilliant foresight and exceptional business acumen.



## **Vision**

To maximize market share by producing and marketing highest quality vehicles in Pakistan.



## **Mission**

- As a customer oriented Company, provide highest level of customer satisfaction.
- To accelerate performance in all operating areas, ensuring growth of the Company and increasing return to the stakeholders.
- To create a conducive working environment leading to enhanced productivity, job satisfaction and personal development of the employees.
- To contribute to social welfare by adopting environment friendly practices and processes for the well being of society.

## **Company Profile**

#### **Board of Directors**

Mr. Raza Kuli Khan Khattak

Lt. Gen. (Retd.) Ali Kuli Khan Khattak

Mr. Ahmed Kuli Khan Khattak

Mr. Mushtaq Ahmed Khan (FCA)

Mr. Jamil A. Shah

Mr. Syed Haroon Rashid

Mr. Mohammad Zia

Mr. Muhammad Saleem Baig

Mr. Polad Merwan Polad

Chairman
President

Chief Executive Officer

#### **Company Secretary**

Mr. Muhammad Sheharyar Aslam

#### **Registered Office**

F-3, Hub Chowki Road, S.I.T.E., Karachi

## Chief Financial Officer

Mr. Muhammad Umair

#### **Factory**

Truck / Car Plants
Port Bin Qasim, Karachi

#### **Bankers of the Company**

National Bank of Pakistan

Faysal Bank Limited

Habib Bank Limited

Allied Bank Limited

United Bank Limited

Soneri Bank Limited

MCB Bank Limited

The Bank of Tokyo – Mitsubishi, Ltd.

Standard Chartered Bank (Pakistan) Limited

Industrial & Commercial Bank of China

Summit Bank Limited

The Bank of Punjab

The Bank of Khyber

Askari Commercial Bank Limited

Meezan Bank Limited - (Shariah)

Bank Al Habib Limited

Bank Alfalah Islamic - (Shariah)

Al Baraka Bank (Pakistan) Limited - (Shariah)

JS Bank Limited

Samba Bank Limited

#### **Audit Committee**

Mr. Polad Merwan Polad Chairman
Lt. Gen. (Retd.) Ali Kuli Khan Khattak Member
Mr. Jamil A. Shah Member
Mr. Mohammad Zia Member

## Human Resource & Remuneration Committee

Lt. Gen. (Retd.) Ali Kuli Khan Khattak

Mr. Ahmed Kuli Khan Khattak

Member

Mr. Muhammad Zia

Mr. Jamil A. Shah

Member

#### **Auditors**

M/s. Shinewing Hameed Chaudhri & Co. Chartered Accountants 5th Floor, Karachi Chambers Hasrat Mohani Road Karachi

#### Legal & Tax Advisors

Ahmed & Qazi Associates Advocates & Legal Consultants 404 Clifton Centre, Clifton Karachi

Shekha & Mufti Chartered Accountants C-253, P.E.C.H.S., Block 6 Off Shahrah-e-Faisal Karachi M/s. Junaidy Shoaib Asad Chartered Accountants 1/6, Block-6, P.E.C.H.S, Mohtarma Laeeq Begum Road, Off Shahrah-e-Faisal Near Nursery Flyover, Karachi

#### **Share Registrars**

T.H.K. Associates (Pvt.) Ltd. 1st Floor, 40-C, Block-6, P.E.C.H.S Karachi-75400

#### NTN:

0802990-3

#### **Sales Tax Registration No:**

12-03-8702-001-46



#### Shareholders' Information

#### **REGISTERED OFFICE**

F-3, Hub Chowki Road, SITE, Karachi Tel: (92-21) 32556901-10 UAN (92-21) 111-190-190 Fax: (92-21) 32556911-12

#### **EXCHANGE LISTING**

Ghandhara Nissan Limited (the Company) is listed on Pakistan Stock Exchange Limited (PSX).

#### STOCK SYMBOL

The stock code for dealing in equity shares of the Company at Pakistan Stock Exchange Limited is GHNL.

#### **LISTING FEES**

The annual listing fees for the financial year 2017 - 18 were paid to the PSX and Central Depository Company of Pakistan Limited within the prescribed time limit.

#### STATUTORY COMPLIANCE

During the year, the Company has complied with all applicable provisions, filed all returns / forms and furnished all relevant particulars / information as required under the Companies Act 2017, Companies Ordinance 1984 (now repealed) and allied rules, the listing requirements and any other relevant laws, rules and regulations prescribed by the Securities and Exchange Commission of Pakistan (SECP).

#### ANNUAL GENERAL MEETING

Date: October 23, 2018 Time: 09:30 A.M.

Venue: F-3, Hub Chowki Road, SITE, Karachi.

#### FINANCIAL CALENDAR

September 2018 Audited annual results for the year

ended June 30, 2018

September 2018 Mailing of annual reports
October 2018 Annual General Meeting

October 2018 Unaudited first quarter financial results
February 2019 Unaudited half year financial results
April 2019 Unaudited third quarter financial results

#### **DATES OF BOOK CLOSURE**

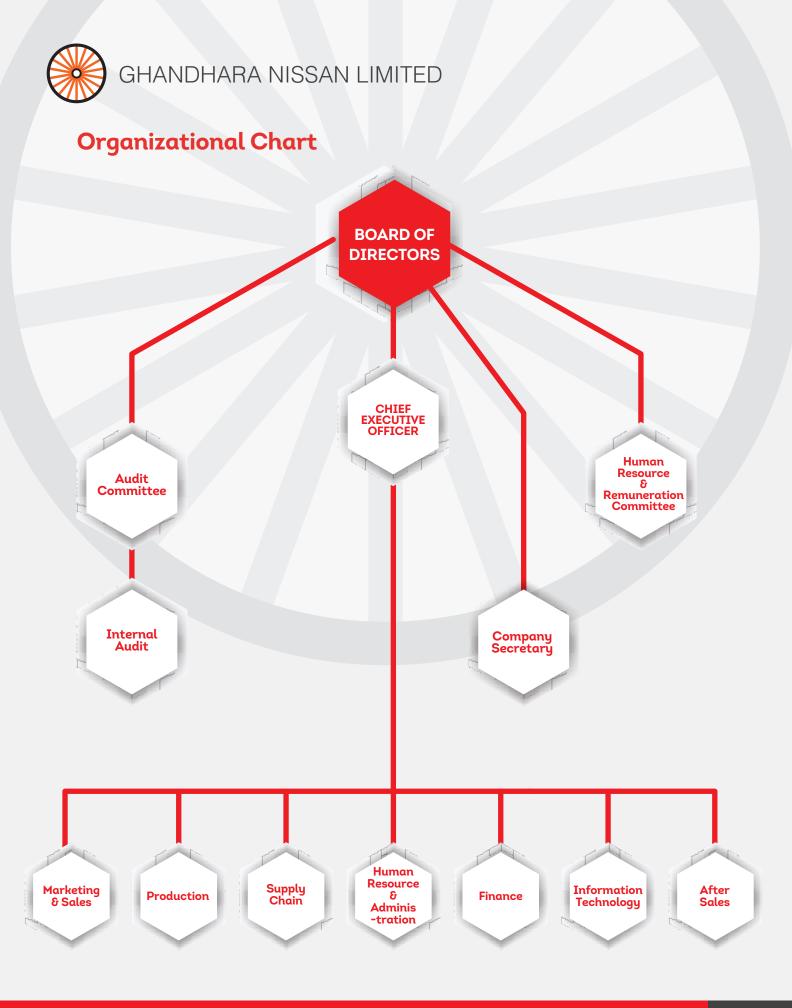
The register of the members and shares transfer books of the Company will remain closed from October 17, 2018 to October 23, 2018 (both days inclusive).

## CIRCULATION OF ANNUAL REPORTS THROUGH CD/DVD/USB

As notified by the Securities and Exchange Commission of Pakistan (SECP) vide SRO 470(1)/2016, dated May 31, 2016, and in continuation with the SRO 787(1)/2014 dated September 8, 2014, further supported by Section 223(6) of the Companies Act 2017 and approved by the Shareholders in the Annual General Meeting of the Company held on October 23, 2017, the Company shall circulate Annual Report 2018 to its shareholders in the form of CD. Any member requiring printed copy of Annual Report 2018 may send a request using a Standard Request Form placed on Company website.

#### **E-DIVIDEND MANDATE (MANDATORY)**

Under the provisions of Section 242 of the Companies Act, 2017, it is mandatory for a listed Company to pay cash dividend to its shareholders only through electronic mode directly into bank account designated by the entitled shareholders. In order to receive dividends directly into their bank account, shareholders are requested to fill in Dividend Mandate Form available on Company's website i.e. http://www.ghandharanissan.com.pk and send it duly signed along with a copy of CNIC to the Registrar of the Company.



## **Notice of Annual General Meeting**

Notice is hereby given that 36th Annual General Meeting of the Shareholders of Ghandhara Nissan Limited will be held on Tuesday, 23rd October 2018 at 09:30 A.M., at F-3, Hub Chauki Road, S.I.T.E., Karachi, to transact the following business:

#### **Ordinary Business:**

- 1. To confirm the minutes of the Annual General Meeting held on 23rd October 2017.
- 2. To receive, consider and adopt the Audited Accounts of the Company for the year ended 30th June, 2018 together with Directors' and Auditors' Reports thereon.
- 3. To appoint Auditors for the year ending 30th June, 2019 and fix their remuneration. The Board of Directors have recommended reappointment of M/s. Shinewing Hameed Chaudhri & Co., Chartered Accountants.

#### **Special Business:**

- 4. To consider to pass the following ordinary resolutions:
  - a) "RESOLVED that the transactions carried out in normal course of business with associated companies during the year ended June 30, 2018 (as disclosed in Note-41 of Financial Statements for the year ended June 30, 2018) be and are hereby ratified and approved."
  - b) "RESOLVED that the Chief Executive Officer of the Company be and is hereby authorized to approve all the transactions carried out and to be carried out in normal course of business with associated companies during the year ending June 30, 2019 and in this connection the Chief Executive Officer be and is hereby also authorized to take any and all necessary actions and sign/execute any and all such documents/indentures as may be required in this regard on behalf of the Company."
- 5. To consider and approve the renewal of the cash advance facility of PKR 800 million to M/s Ghandhara DF (Pvt.) Limited (GDFPL), a wholly owned subsidiary company, and to pass the following resolution as Special Resolution, with or without modification, under Section 199 of the Companies Act, 2017, as recommended by the Board of Directors of the Company:
  - "Resolved that the approval of the members of the Company be and is hereby accorded in terms of Section 199 of the Companies Act 2017 for cash advance facility Rs.800 million to M/s Ghandhara DF (Pvt.) Limited (GDFPL), a wholly owned subsidiary company for further period of three years to support its working capital requirements, at a markup of 6 months KIBOR+1.85%.
  - Further resolved that the Board of Directors be and is hereby authorized to review the said facility every year during the said three years."
- 6. To amend Article 86 of the Articles of Association of the Company to enhance the Directors' meeting fee from Rs.25,000/- to Rs.50,000/-. For that purpose, following resolution is proposed:
  - "Resolved that Directors' meeting fee be and is hereby enhanced from Rs.25,000/- to Rs.50,000/- which will be paid through crossed cheque or pay order.

Further resolved that Article 86 of the Articles of Association of the Company be and is hereby amended to substitute the figure 'Rs.25,000/-' by the figure 'Rs.50,000/-' "

A statement of material facts under Section 134 (3) of the Companies Act, 2017 pertaining to the Special Business stated above is annexed to this Notice of the meeting.

7. To transact any other business with the permission of the Chair.

By Order of the Board

Karachi: 2nd October, 2018

M. SHEHARYAR ASLAM (COMPANY SECRETARY)

#### **NOTES:**

- i. The share transfer books of the Company will remain closed from October 17, 2018 to October 23, 2018 (both days inclusive). The request for transfers shall be received at Company's Share Registrar namely M/s. T.H.K Associates (Pvt.) Limited, 1st Floor, 40-C, Block-6, P.E.CH.S, Karachi, Pakistan by the close of business on October 16, 2018.
- ii. A member entitled to attend and vote at this Annual General Meeting shall be entitled to appoint another member, as a proxy to attend and vote on his / her behalf. For proxies in order to be effective, instrument appointing Proxy must be received at the Registered Office or Share Registrar of the Company not less than 48 hours before the time of the meeting. For the convenience of the members, a Proxy Application Form is attached at the end of the Annual Report 2018.
- iii. Members holding physical shares are requested to notify any change in their addresses immediately to our Share Registrars, M/s. T.H.K Associates (Pvt.) Limited, 1st Floor, 40-C, Block-6, P.E.CH.S, Karachi, Pakistan.
- iv. Any individual Beneficial Owner of CDC, entitled to vote at this Meeting, must bring his / her original Computerized National Identity Card (CNIC) to prove identity, and in case of proxy, a copy of shareholder's attested CNIC must be attached with the proxy form. Representatives of corporate members should bring the usual documents required for such purpose.

CDC Account Holders will also have to follow the under mentioned guidelines as laid down in Circular 1 dated January 26, 2000 issued by the Securities and Exchange Commission of Pakistan (SECP).

#### A. For Attending the Meeting:

- (i) In case of individuals, the account holder or sub-account holder and / or the person, whose securities are in group account and their registration details are uploaded as per the regulations, shall authenticate identity by showing his / her original Computerized National Identity Card (CNIC) or original passport at the time of attending the Meeting.
- (ii) Members registered on CDC are also requested to bring their particulars, I.D. Numbers and account numbers in CDS.

#### **NOTES:**

(iii) In case of corporate entity, the Board of Directors' resolution / power of attorney with specimen signature of the nominee shall be produced (unless it has been provided earlier) at the time of Meeting.

#### **B.** For Appointing Proxies:

- (i) In case of individuals, the account holder or sub-account holder and / or the person, whose securities are in group account and their registration details are uploaded as per the regulations, shall submit the proxy form as per the above requirement.
- (ii) The proxy form shall be witnessed by the person whose name, address and CNIC number shall be mentioned on the form.
- (iii) Attested copies of CNIC or the passport of the beneficial owners and the proxy shall be furnished with the proxy form.
- (iv) The proxy shall produce his / her original CNIC or original passport at the time of Meeting.
- (v) In case of corporate entity, the Board of Directors' resolution / power of attorney with specimen signature shall be submitted (unless it has been provided earlier) along with proxy form to the Company.

#### v. Circulation of Annual Audited Accounts via CD/DVD/USB or Any Other Media

SECP through its SRO 470(1)/2016, dated May 31, 2016, has allowed companies to circulate the annual balance sheet, profit and loss account, auditors' report and Directors' report etc ("annual audited accounts") to its members through CD/DVD/USB at their registered addresses. In view of the above, the Company has sent its Annual Report 2018 to its shareholders in the form of CD. Any member requiring printed copy of Annual Report 2018 may send a request using a Standard Request Form placed on Company website.

Members are hereby informed that pursuant to SECP SRO 787(1)/2014 dated September 8, 2014, and under Section 223(6) of the Companies Act 2017, circulation of Audited Financial Statements and Notice of Annual General Meeting has been allowed in electronic format through email.

Members can request a hard copy which shall be provided free of cost within seven days from receipt of requisition.

#### vi. Video Conference Facility

If the Company receives consent from members holding in aggregate 10% or more shareholding residing at a geographical location, to participate in the meeting through video conference at least 10 days prior to date of meeting, the Company will arrange video conference facility in that city subject to availability of such facility in that city. The Company will intimate Members regarding venue of video conference facility at least 5 days before the date of the Annual General Meeting along with complete information necessary to enable them to access such facility.

#### vii. Submission of CNIC / SNIC / NTN

The SRO 831(2)/2012 dated July 5, 2012 read with SRO 19(1)/2014 dated January 10, 2014 issued by SECP, requires printing of CNIC / SNIC or NTN (in case of corporate entities) on the dividend warrant, without which no dividend warrant shall be issued. Therefore, the individual members who have not yet submitted photocopy of their valid CNICs / SNICs, are once again reminded to send the same at the earliest directly to the Company's share registrar. The Corporate entities are requested to provide their NTN. Please give folio number with the copy of CNIC / SNIC / NTN details.

#### viii. Dividend Mandate

Under the provisions of Section 242 of the Companies Act, 2017, it is mandatory for a listed Company to pay cash dividend to its shareholders only through electronic mode directly into bank account designated by the entitled shareholders. In order to receive dividends directly into their bank account, shareholders are requested to fill in Dividend Mandate Form available on Company's website i.e. http://www.ghandharanissan.com.pk and send it duly signed along with a copy of CNIC to the Registrar of the Company M/s. T.H.K Associates (Pvt.) Limited, 1st Floor, 40-C, Block-6, P.E.CH.S, Karachi, Pakistan in case of physical shares. In case shares are held in CDC then Dividend Mandate Form must be submitted directly to shareholder's broker/ participant/CDC account services.

#### ix. Unclaimed Dividend

Pursuant to Section 244 of the Companies Act, 2017, any shares issued or dividend declared by the Company, which remain unclaimed or unpaid for a period of three years from the date it become due payable shall vest with the Federal Government after compliance of procedures prescribed under the Company Act, 2017. Section 244(I)(a) of the Act requires the Company to give a 90 days' notice to the members to file their claims with the Company. Further SECP vide Direction No. 16 of 2017 issued on July 07, 2017 directed all listed Companies to issue such notice to the members and submit statement of unclaimed shares or dividend or any other instruments which remain unclaimed or unpaid for a period of three years from the date it is due and payable as of May 30, 2017

#### STATEMENT OF MATERIAL FACTS UNDER SECTION 134 (3) OF THE COMPANIES ACT, 2017

Below statements sets out the material facts concerning the Special Business, given in agenda of the Notice that will be considered by the members.

1) Agenda Item No.4 (a) of the Notice – Transactions carried out with associated companies during the year ended June 30, 2018 to be passed as an Ordinary Resolution.

The transactions carried out in normal course of business with associated companies (Related parties) were being approved by the Board as recommended by the Audit Committee on quarterly basis pursuant to Clause-15 of the Listed Companies (Code of Corporate Governance) Regulations, 2017.

During the Board meeting it was pointed out by the Directors that as the majority of the company Directors were interested in this/these transactions(s) due to their common directorship and holding of shares in the associated companies, the quorum of directors could not be formed for approval of this/these transaction(s) which has/have to be approved by the shareholders in the General Meeting.

In view of the above, the transactions conducted during the financial year ended June 30, 2018 with associated company as shown in relevant notes of the Audited Financial Statements are being placed before the shareholders for their consideration and approval/ratification.

The Directors are interested in the resolution to the extent of their common directorships and their shareholding in the associated companies.

2) Agenda Item No.4(b) of the Notice – Authorization of the Chief Executive for the transactions carried out and to be carried out with associated companies during the ensuing year ending June 30, 2019 to be passed as an Ordinary Resolution.

The Company would be conducting transactions with associated companies in the normal course of business. The majority of Directors are interested in these transactions due to their common directorship and shareholding in the associated companies. Therefore, such transactions with associated companies have to be approved by the shareholders.

In order to comply with the provisions of Clause-15 of the Listed Companies (Code of Corporate Governance) Regulations, 2017, the shareholders may authorize the Chief Executive to approve transactions carried out and to be carried out in normal course of business with associated companies during the ensuing year ending June 30, 2019.

The Directors are interested in the resolution to the extent of their common directorships and their shareholding in the associated companies.

3) Agenda Item No.5 of the Notice - to consider and approve the renewal of the cash advance facility of PKR 800 million to M/s Ghandhara DF (Pvt.) Limited (GDFPL), a wholly owned subsidiary company:

S.NO	DESCRIPTION	INFORMATION REQUIRED
1.	Name of associated company or associated undertaking along with criteria based on which the associated relationship is established.	Ghandhara DF (Pvt.) Limited, a wholly owned subsidiary of Ghandhara Nissan Limited
II.	Amount of loans or advances	Advance upto PKR 800 Million
III.	Purpose of loan and advances and benefits likely to accrue to the investing company and its members from such loans or advances.	To supplement the working capital requirement of GDFPL.
	members nom such loans of advances.	The investing company being the holding company of GDFPL, will derive benefit in the form of dividend, which will eventually benefit all stakeholders of GNL.
IV.	In case any loan has already been granted to the associated company or associated undertaking, the complete details thereof	No other advance/loan granted to GDFPL except the advance given under the above mentioned facility.
V.	Financial position, including main items of balance sheet and profit and loss account of the associated company or associated undertaking on the basis of its latest financial statements	Please refer Annexure 1
VI.	Rate of interest, mark up, profits, fees of commission, etc. to be charged to associated company	The advance will carry markup @6 M KIBOR+1.85%
VII.	Source of fund from where loans or advances will be given	The amount will be advanced to GDFPL from GNL's cash reserves.
VIII.	Where loans or advances are being granted using borrowed funds:	Not applicable
	a) Justification for granting loan or advance out of borrowed funds	
	b) Detail of guarantees/ assets pledged for obtaining such funds, if any	
	c) Repayment schedules of borrowing of the investing company	

S.NO	DESCRIPTION	INFORMATION REQUIRED
IX.	Particulars of collateral security to be obtained against loan to the borrowing company or undertaking, if any	Not applicable
X.	If the loans or advance carry conversion feature i.e. it is convertible to securities, this fact along with complete detail including conversion formula, circumstances in which the conversion may take place and the time when the conversion maybe exercisable	Not applicable
XI.	Repayment schedule and terms of loans or advances to be given to the investee company.	The advance will be for a period of three years.
	advances to be given to the investee company.	GDFPL can repay / draw the advance or any part thereof as and when required during the period.
		Markup shall be paid by GDFPL to GNL quarterly in arrears.
XII.	Salient feature of all agreement entered or to be entered with its associated company or associated undertaking with regards to proposed investment	a) GNL shall advance to GDFPL any amount as requested by GDFPL to meet its working capital requirement and to satisfy both its obligation and operational expenses; provided that the outstanding principal amount at any point in time shall not exceed PKR 800 million.
		b) GDFPL shall pay the mark-up due to GNL quarterly in arrears.
XIII.	Direct or indirect interest of directors, sponsors, majority shareholders and their relatives, if any, in the associated company or associated undertaking or the transaction under consideration	GNL, being sponsor of GDFPL, will receive dividend. There is no direct interest of the Directors of GNL in GDFPL, except that they are nominated by GNL.
XIV.	Any other important detail necessary for the members to understand the transaction.	None
XV.	In case of investment in a project of an associated company or associated undertaking that has not commenced operations, in addition to the information referred to above, the following further information is required, namely:	Not applicable
	A description of the project and its I history since conceptualization	
	b) Starting date and expected date of completion	
	<ul><li>c) Time by which such project shall become commercially operational</li><li>d) Expected return on total capital employed in the project</li></ul>	
	<ul> <li>in the project</li> <li>e) Funds invested or to be invested by the promoters distinguishing between cash and non-cash amounts.</li> </ul>	

4) Agenda Item No.6 of the Notice – The Board of Directors in their meeting held on 24th February, 2018 proposed to enhance Directors' Meeting Fee from Rs.25,000/- to Rs.50,000/-. The meeting fee was last revised in Annual General Meeting dated 28th October, 2014.

The revised fee will be effective from 23rd October, 2018.

#### Annexure 1

## FINANCIAL POSITION - GDFPL EXTRACTS FROM AUDITED FINANCIAL STATEMENTS FOR THE YEAR ENDED JUNE 30, 2018

Total Assets	Rs.2,271.2 Million
Totals Liabilities	Rs 1,734.2 Million
Equity	Rs.536.9 Million
Revenue	Rs 2,837.2 Million
Gross Profit	Rs.345.6 Million
Operating Profit	Rs.307.9 Million
Net Profit After Tax	Rs.176.3 Million

4) نوٹس کا ایجنڈا آئٹم نمبر 6 \_ بورڈ آف ڈائر کیٹرز نے اپنے اجلاس مور خہ 24 فروری 2018 میں ڈائر کیٹر ان کے اجلاس میں شرکت کی فیس 25,000 روپے سے بڑھا کر 50,000 روپے کرنے کی تجویز دی ہے۔ آخری مرتبہ اجلاس میں حاضر ہونے کی فیس کو سالانہ اجلاس عام منعقدہ 28 اکتوبر 2014 میں بڑھا گیا تھا۔

تبدیل شدہ فیس 23 اکتوبر 2018 سے نافذ العمل ہوگی۔

## گوشواره 1

## GDFPL - مالیاتی بوزیشن آڈٹ شدہ مالیاتی گوشوارے برائے محتتمہ سال 30 جون 2018 سے اقتباس

2,271.2 ملين روپي	كل اثاثي
1,734.2 ملين روپي	كل واجبات
536.9 ملين روپي	اربكوىشى
2,837.2 ملين روپي	ماحاصلات 
345.6 ملين روپي	خام منافع
307.9 ملين روپي	کاروباری منافع
176.3 ملين روپي	خالص منافع بعد از مثیس

کوئی نزییں	دیگر کوئی اہم تفصیلات جو کہ ممبران کو اس سودے کو سمجھنے کے لئے ضروری ہوں	XIV
نا قابل اطلاق	اگر کسی ملحقہ سمپنی یا ملحقہ ادارے کے پروجیکٹ میں سرمایہ کاری کے بعد کاروبار کا آغاز نہ ہوا تو اوپر دی گئی معلومات کے علاوہ مندرجہ	XV
	ذیل معلومات بھی فراہم کریں: a) پروجیکٹ کی تفصیلات اور اس کی تصوراتی شکل سے اس کی تاریخ	
	b) تاریخ آغاز اور متوقع تاریخ شمیل c) کب تک پروچیکٹ تحارتی طور پر کاروبار شر وع کردیے گا	
	d) پروجیکٹ میں لگائے گئے سرمائے پر متوقع شرح منفعت e) پروموٹرز کی جانب سے فراہم کردہ سرمایہ کی نقذی اور غیر نقذی	
	۳) پرو توٹرر کی جاب سے کراہ م کردہ سرمایہ کی تفکری اور بیر تفکری رقومات میں تفریق ۔	

نا قابل اطلاق	ملحقہ سمپنی کا نام یا ملحقہ ادارے کے ساتھ کس طریقہ کار کے تحت الحاقی تعلق قائم ہے	IX
ناقابل اطلاق	اگر قرض یا ادھار کی شکل تبدیل ہوجائے یعنی یہ شمسکات میں تبدیل ہوجائے تو پھر اس حقیقت کی مکمل تفصیلات بشمول تبدیلی کا فارمولہ، حالات وواقعات جن میں تبدیلی رونما ہوگی اور وقت جس میں تبدیلی متوقع ہے	X
قرضہ تین سال کی مدت کے لئے ہو گا	قرض دہندہ عمینی کو دئیے گئے قرضہ کی مدت اور واپسی کا جدول	XI
GDFPL قرضہ یا اس کے کسی حصے کو واپس / استعمال کر سکتی ہے جب اور جیسے مدت کے دوران ضرورت پڑی۔		
GDFPL مارک اپ کی ادائیگی GNL کو سہ ماہی بنیاد پر بقایا جات کے ساتھ ادا کرے گی۔		
GDFPL(a کی درخواست پر GNL قرضہ فراہم کرے گی جس سے GDFPL کے کاروبار کو جاری	ملحقہ سمپنی یا ملحقہ ادارے کے ساتھ تمام معاہدوں کے نمایاں خدوخال جن کا تعلق مجوزہ سرمایہ کاری سے ہے	XII
ر کھنے کے لئے درکار سرمایہ کی ضروریات کو پورا کیا جائے گااور واجب الادا بنیادی رقم کسی بھی وفت 800 ملین روپے سے زیادہ نہیں ہوگی۔ GDFPL (b) سہ ماہی بنیاد پر بقایا جات پر GNL کو مارک اپ کی ادائیگی کرنے گی۔		
GDFPL کے سرپرست ہونے کے ناطے GNL کو منافع منقسمہ ملے گا۔ اس کے علاوہ ڈائر یکٹران یا GNDFPL کی مفاد نہیں سوائے اس کے کہ انہیں SNDFPL کی طرف سے نامز دکیا کیا گیا ہے۔	ملحقہ سمپنی یا ملحقہ ادارے کے ساتھ زیر غور سودے سے متعلق ڈائر یکٹر ان، بڑے خصص یافتگان اور ان کے رشتہ داروں کا بالواسطہ یا بلاواسطہ کوئی مفاد ، اگر کوئی ہو	XIII

در کار معلومات	تفصيلات	نمبر شار
گندھارا ڈی ایف (پرائیویٹ) لمیٹٹ جو کہ مکمل طور پر گندھارانسان لمیٹٹ کی ملکیت میں ایک ذیلی سمپنی ہے	ملحقہ سمپنی کا نام یا ملحقہ ادارے کے ساتھ کس طریقہ کار کے تحت الحاقی تعلق قائم ہے	I
قرض 800 ملین روپے تک	قرض یا ادھار کی رقم	II
GDFPL کو کاروبار کو چلانے کے لئے درکار سرمائے کی ضرورت کو بچرا کرنا	قرض یا ادھار کا مقصد اور اس قسم کے قرض یا ادھار سے سرمایہ کار سمپنی یا اس کے ممبر ان کو پہنچے والے فوائد	III
سرمایہ کار سمپنی بطور GDFPL کی بالا دست سمپنی ہونے کے ناطے منافع منقسمہ کی حقدار ہوگی، جس سے آخر کار GNL کے مستفیدان کو فائدہ پہنچے گا۔		
کوئی ادھار / قرضہ GDFPL کو منظور نہیں کیا گیا سوائے مندرجہ بالا سہولت کے	اگر پہلے سے کوئی قرضہ ملحقہ سمپنی یا ملحقہ ادارے کو منظور کیا گیا ہو، اس کی تفصیلات	IV
برائے مہربانی منسلکہ نمبر 1 کا مطالعہ کریں	ملحقہ سمپنی یا ملحقہ ادارے کے حالیہ مالیاتی گوشواروں کی بنیاد پر اس کی مالیاتی بوزیشن، کشمول میرزائے اور منافع و خسارہ کھاتے کے بنیادی اجزاء	V
قرضہ پر مارک آپ 6M KIBOR کے ساتھ 1.85 فیصد اضافی	شرح سود، مارک اپ ، منافع، کمیش فیس وغیرہ کی مد میں ملحقہ کمپنی سے وصولی	VI
GDFPL کو قرضہ کی رقم GNL کے کیش کے ذخار سے فراہم کی جائے گ	فنڈ کے ذرائع جہاں سے قرضہ یا ادھار دیا جائے گا	VII
نا قابل اطلاق	جہاں پر ادھار کئے گئے فنڈ سے قرضہ یا ادھار منظور کیا گیا ہو: (a) ادھار کئے گئے فنڈ سے قرض یا ادھار منظور کرنے کا جواز (b) ضمانتیں /اثاثے اس فنڈ کے لئے رہن رکھے گئے ہوں (c) سرمایہ کار کمپنی کے ادھار کی واپسی کا جدول	VIII

ملحقہ کپنیوں (ملحقہ فریقین) کے ساتھ عمومی طریقہ کار کے مطابق کئے گئے سودوں کو بورڈ نے سہ ماہی بنیاد پر آڈٹ سمیٹی کی سفارش پر لسٹاڑ کپنیوں کی شق 15 (ادارتی نظم و ضبط) ریگولیشنز 2017 کے تحت منظور کئے۔

بورڈ کے اجلاس کے دوران اس بات کی نشاندہی کی گئی کہ چونکہ بورڈ کے ممبر ان کی ایک بڑی تعداد کا مفاد ان کی مشتر کہ ڈائر یکٹر شپ اور ملحقہ کپنیوں میں ان کے خصص کی ملکیت کی وجہ سے ان سودوں سے وابستہ ہے ، اس لئے ڈائر یکٹر ان کی مطلوبہ تعداد موجود نہیں ہے جو کہ ان سودوں کی منظوری دے اس لئے ان کی منظوری سالنہ اجلاس عام میں خصص یافتگان سے کی جائے۔

مندرجہ بالا کو مد نظر رکھتے ہوئے، مالیاتی سال محتتمہ 30 جون 2018 کے دوران ملحقہ کیمنیوں کے ساتھ کئے گئے سودے جنہیں آڈٹ شدہ مالیاتی گوشواروں کے متعلقہ نوٹس میں ظاہر کیا گیاہے حصص یافتگان کے روبرو غور اور منظوری / نوثین کے لئے پیش کئے جائیں گے۔

اس قرارداد سے ڈائز یکٹران کا مفاد صرف ان کی مشتر کہ ڈائز یکٹرشپ اور ان کی ملحقہ کیبنیوں میں حصص داری تک محدود ہے۔

2) ایجنڈا آئٹم نمبر 4(b)۔ سال30 جون 2019 کے دوران ملحقہ کپینیوں کے ساتھ کئے جانے والے سودوں کی تشکیل کے لئے چیف ایگز یکٹو کو مجاز بنانا جس کے لئے ایک عمومی قرادار منظور کی جائے۔

ملحقہ کپینیوں کے ساتھ سودے عمومی طریقہ کار کے تحت انجام دینے جائیں گے۔ بورڈ کے ممبران کی بڑی تعداد کا مفاد ان کی مشتر کہ ڈائر یکٹر شپ اور ملحقہ کپینیوں کے ساتھ ان سودول کی منظوری حصص ڈائر یکٹر شپ اور ملحقہ کپینیوں میں حصص داری کی وجہ سے ان سودول سے وابستہ ہے لہذا ملحقہ کپینیوں کے ساتھ ان سودول کی منظوری حصص یافتگان سے لی جائے گی۔

لسٹر کہنیوں (ادارتی نظم و ضبط کے ضابطہ) ریگولیشنز 2017 کی شق 15 کی پاسداری کرتے ہوئے سال30جون 2019 کے دوران حصص یافتگان چیف ایگزیکٹو کو ملحقہ کہنیوں کے ساتھ ہونے والے سودوں کی عمومی طریقہ کار کے مطابق منظوری کے لئے مجاز بناسکتے ہیں۔

اس قرارداد سے ڈائر یکٹران کا مفاد صرف ان کی مشتر کہ ڈائر یکٹرشپ اور ان کی ملحقہ کیبنیوں میں حصص داری تک محدود ہے۔

3) نوٹس کا ایجنڈا آئٹم نمبر 5 ۔ میسرز گندھار ڈی ایف (پرائیویٹ) لمیٹڈ (GDFPL) جو کہ مکمل ملکیت میں ذیلی سمپنی ہے ، کو 800 ملین روپے کی نقد قرضہ کی سہولت کی تجدید پر غور اور منظوری جہاں سے وہ اجلاس میں شرکت نہیں کرسکتے تو پھر اگر میٹنگ میں بذریعہ وڈیو کانفرنس شریک ہونا چاہیں تو اجلاس سے 10 دن قبل مطلع کریں، اس صورت میں کمپنی اس شہر میں وڈیو کانفرنس کی سہولت کا اہتمام کرے گی بشر طیکہ وہ سہولت اس شہر میں وستیاب ہو۔ کمپنی سالانہ اجلاس عام کی تاریخ سے 5 دن قبل وڈیو کانفرنس کے مقام کے ساتھ مکمل ضروری معلومات سے ممبران کو مطلع کرے گی تاکہ وہ اس سہولت سے فائدہ اٹھا سکیس۔

## CNIC / SNIC / NTN-vii کی فراہمی

ایس ای سی پی کے جاری کردہ 2012/2012 SRO مور خہ 5 جولائی 2012 جے 2014/1)/2014 مور خہ 10 جنوری 2014 کے مطابق منافع منقسمہ کے پروانوں پرONIC/SNIC یا NTN (صرف کارپوریٹ ادارے کی صورت میں) چھپے ہونے چاہئیں، جس کے بغیر منافع منقسمہ کا کوئی پروانہ جاری نہیں کیا جائے گا۔ لہذا تمام انفرادی ممبران جنہوں نے اب تک لپنی درست / CNICs چاہئیں، جس کے بغیر منافع منقسمہ کا کوئی پروانہ جاری نہیں کیا جائے گا۔ لہذا تمام انفرادی ممبران جنہوں نے اب تک لپنی درست / SNICs فراہم کمیں۔ کارپوریٹ ادارے کی صورت میں لپنا NTN فراہم کریں۔ CNIC/SNIC/NTN کے ساتھ لپنا فولیو نمبر بھی بھیجیں۔

### ِviii۔ مینڈیٹ برائے منافع منقسمہ

کمپنیز ایکٹ 2017 کی شقوں کے مطابق لسٹر کمپنی کے لئے لازمی ہے کہ وہ نقد منافع منقسمہ اپنے اہل حصص یافتگان کو بذریعہ برقی طریقہ بلاواسطہ ان کے تفویض کردہ اکاؤنٹ میں منتقل کرے ۔ اپنے بینک اکاؤنٹ میں بلاواسطہ منافع منقسمہ کی وصولی کے لئے حصص یافتگان سے درخواست ہے کہ وہ کمپنی کی ویب سائٹ http://www.ghandharanissan.com.pk پر موجود مینڈیٹ برائے منافع منقسمہ فارم کو بھریں اور طبعی حصص کی ملکیت کی صورت میں با قاعدہ اس پر دستخط کرکے لینی CNIC کی نقل کے ہمراہ شمپنی کے شیئر رجسٹر ار میسرز ٹی ان کے کے ایسوسی ایٹس (پرائیویٹ) کمپیٹر، فرسٹ فلور، -40-40 بلاکہ، کراچی، پاکستان پر بھیج دیں۔ CDC شیئرز کی صورت میں مینڈیٹ برائے منافع منقسمہ فارم بلاواسطہ حصص یافتگان کے بروکر / شریک (CDC) اکاؤنٹ سروسز کو بھیجے جائیں۔

### ix - غير دعويٰ شده منافع منقسمه

کمپنیز ایکٹ 2017 کی دفعہ 244 کے تحت کسی بھی کمپنی کے جاری کردہ خصص یا منافع منقسمہ کے اعلان کے بعد اس کے واجب ادا ہونے کی تاریخ سے تین سال تک غیر دعویٰ شدہ یا غیر اداشدہ رہا تو کمپنیز ایکٹ 2017 کے طریقہ کار کے مطابق اسے وفاقی حکومت کے پاس جمع کروادیا جائے گا۔ ایکٹ کی دفعہ 244 (a)(1)(24) کے تحت کمپنی کے لئے لازمی ہوگاہے کہ وہ ممبر ان کو اپنے دعوے دائر کرنے کے لئے 90 دن کا نوٹس مبر ان کو دے۔ مزید ایس ای سی پی کی ہدیات نمبر 16 سن 2017 جسے 70 جولائی 2017 کو جاری کیا گیا ، کے مطابق تمام لسٹر کمپنیال یہ نوٹس ممبر ان کو جاری کریں گی اور غیر دعویٰ شدہ خصص یا منافع منقسمہ یا دیگر مصنوعات کا گوشوارہ جو کہ واجب الادا ہونے کی تاریخ سے تین سال سے غیر دعویٰ شدہ یا غیر ادا شدہ رہے ہوں اور 30 مئی 2017 سے واجب الادا ہوں، کا گوشوارہ پیش کریں گی۔

## کمپنیز ایکٹ کی دفعہ 134 (3) کے تحت تھوس حقائق کا گوشوارہ

نوٹس کے ایجنڈے میں دئیے گئے خصوصی امور کی بابت کھوس حقائق سے متعلق بیانات درج ذیل ہیں جن پر ممبران غور کریں گے:

1) نوٹس کا ایجنڈا آئٹم نمبر 4(a)۔ مختتمہ سال30جون 2018 کے دوران ملحقہ کپینیوں کے ساتھ کئے گئے سودوں کے لئے ایک عمومی قرارداد منظور منظور کی جائے۔ تفصیلات ضابطوں کے تحت اپ لوڈ کر دی گئی ہوں، وہ اپنی شاخت کی تصدیق کے لئے اجلاس میں حاضری کے وقت اپنا اصل کمپیوٹر ائزڈ تومی شاختی کارڈ (CNIC) یا اصل پاسپورٹ دکھائیں۔

(ii) جو ممبران CDC میں رجسٹر ہیں ان سے گزارش ہے کہ وہ اپنے کوائف، آئی ڈی نمبرز اور CDS کا اکاؤنٹ نمبر اپنے ہمراہ لائیں۔

(iii) کار پوریٹ ادارے کی صورت میں اجلاس میں شرکت کے وقت بورڈ آف ڈائر یکٹرز کی قرارداد /مختیار نامہ کے ساتھ نامز د فرد کے نمونہ دستخط پیش کئے جائیں گے (اگر پہلے سے فراہم نہ کئے گئے ہوں)۔

## B- پراکسی کی تقرری کے لئے

i - انفرادی فرد کی صورت میں اکاؤنٹ ہولڈر یا ذیلی اکاؤنٹ ہولڈر یا فرد جن کے حصص گروپ اکاؤنٹ میں ہیں اور ان کی رجسٹریشن کی تفصیلات ضابطوں کے تحت اپ لوڈ کردی گئی ہیں، وہ اپنے پراکسی فارم مذکورہ بالا مطلوبات کے تحت پیش کریں گے۔

ii۔ پراکسی فارم پر گواہ کا نام پینہ اور CNIC نمبر درج کئے جائیں گے۔

iii۔ انتفاعی مالکان اور پراکسی کے پاسپورٹ یا CNIC کی مصدقہ نقول پراکسی فارم کے ساتھ پیش کی جائیں گی۔

iv پراکسی اپنا اصل CNIC یا اصل پاسپورٹ اجلاس میں حاضری کے وقت پیش کرے گا۔

v کارپوریٹ ادارے کی صورت میں پراکسی فارم کے ساتھ بورڈ آف ڈائر یکٹرز کی قرارداد /محتیار نامہ کے ساتھ نامز د فرد کے نمونہ دستخط پیش کئے جائیں گے (اگر پہلے سے فراہم نہ کئے گئے ہوں)۔

٧- آڈٹ شدہ مالیاتی گوشواروں کی بذریعہ سی ڈی /ڈی وی ڈی /یو ایس بی یا کسِی اور ذریعے سے تقسیم

ایس ای سی پی نے اپنے 2016/(1) SRO 470 مورخہ 31 مئ 2016 کے تحت کمپنیز کو سالانہ میزائیہ ، منافع و خسارہ کا کھاتہ، آڈیٹرزکی رپورٹ اور ڈائر کیٹران کی رپورٹ وغیرہ (سالانہ آڈٹ شدہ مالیاتی گوشوارے) ممبران کو بذریعہ سی ڈی /ڈی وی ڈی /یو ایس بی ان کے رجسٹر د پتوں پر جھیجنے کی اجازت دی ہے۔ کسی ممبر کو اگر سالانہ رپورٹ 2018 کی چھپی ہوئی نقل درکار ہو تو وہ کمپنی کی ویب سائٹ پر دستیاب معیاری درخواست فارم بھرکے اپنی درخواست بھیج سکتا ہے۔

ممبران کو مطلع کیا جاتا ہے کہ ایس ای سی پی کے 2014/(1)/3870787 مور خد 8 ستمبر 2014 اور کمپنیز ایکٹ 2017 کی دفعہ 223(6) کے تحت آڈٹ شدہ مالیاتی گوشواروں اور نوٹس برائے اجلاس عام کو بذریعہ برقی طریقہ کار تقسیم کرنے کی اجازت دی ہے۔

ممبران چاہیں تو انہیں کاغذی نقل بھی درخواست موصول ہونے کے 7 دن کے اندر مفت فراہم کی جائے گی۔

vi وڈیو کا نفرنس کی سہولت

اگر سمینی کو ایسے ممبران جن کی ملکیت میں مجموعی طور پر 10 فیصد یا اس سے زیادہ خصص ہول اور وہ ایسے جغرافیائی محل و توع پر موجود ہوں

"متفقہ قرارداد کہ بورڈ اجلاس کی فیس کو25,000 روپے سے بڑھا کر50,000 روپے کیا جاتا ہے جسے بذریعہ چیک یا پے آرڈر ادا کیا جائے گا

مزید متفقہ قرارداد کہ سمپنی کے قواعد و ضوابط کے ضابطہ نمبر 86 میں 25,000 روپے کو 50,000 روپے سے تبدیل کر دیا جائے"

اس سلسے میں زیر دفعہ 134 (3) کمپنیز ایکٹ 2017 فد کورہ بالا خاص امور سے متعلق کھوس حقائق پر مبنی بیان اس نوٹس برائے سالانہ اجلاس کے ساتھ منلک ہے۔

7۔ صدر مجلس کی اجازت سے دیگر کسی امور کی انجام دبی

بحكم بورد

ایم شهر بار اسلم ممپنی سیر بیری

كراچى:2 اكتوبر 2018

#### گزارشات:

i - کمپنی کی حصص منتقلی کی کتابیں 17 اکتوبر 2018 سے 23 اکتوبر 2018 (دونوں دن شامل ہونگے) تک بند رہیں گی - منتقلی کی درخواستیں کمپنی کے شیئر رجسٹر ار میسرزٹی ان کے ایسوسی ایٹس (پرائیویٹ) کمپیٹی کے شیئر رجسٹر ار میسرزٹی ان کے ایسوسی ایٹس (پرائیویٹ) کمپیٹر، فرسٹ فلور، C-40، بلاک6، کراچی، پاکستان پر کتابیں بند ہونے سے قبل 16 اکتوبر 2018 تک موصول کی جائیں گی۔

ii-جو ممبر اجلاس میں حاضر ہونے اور ووٹ دینے کا اہل ہو وہ اپنی طرف سے حاضر ہونے اور ووٹ دینے کے لئے کسی پراکسی کا تقرر کر سکتاہے۔ پراکسی کی موثر تقرری کے لئے ضروری ہے کہ وہ ممبرین کے اجلاس کے منعقد ہونے سے کم از کم 48 گھنٹے قبل موصول ہوں۔ ممبران کی سہولت کے لئے ایک پراکسی درخواست فارم سالانہ رپورٹ 2018 کے آخر میں منسلک کیا گیاہے۔

iii۔ جو ممبر طبعی خصص کے مالک ہوں ان سے درخواست ہے کہ اپنے پنے میں کسی تبدیلی سے ہمارے شیئر رجسٹر ار میسرزٹی ان کے ایسوسی ایٹس (پرائیویٹ) لمیٹٹر، فرسٹ فلور، C-40، بلاک6، کراچی، پاکستان کو مطلع کریں۔

CDC-iv کا کوئی انفرادی انتفاعی مالک اجلاس میں ووٹ دینے کا حقدار ہے لہذا وہ اپنے اصل کمپیوٹرائزڈ قومی شاختی کارڈ (CNIC)کے ہمراہ تشریف لائیں تاکہ ان کی شاخت ہوسکے اور پراکسی کی صورت میں حصص یافتہ کی CNIC کی مصدقہ نقل پراکسی فارم کے ساتھ منسلک ہونی چاہئے۔ ادارتی ممبران کے نمائندے اس مقصد کے لئے درکار عمومی دستاویزات ساتھ لے کر آئیں۔

CDC کے اکاؤنٹ ہولڈرز کو بھی درج ذیل رہنمااصولوں کی پاسداری کرنی ہو گی جن کا تذکرہ سیکیورٹیز اینڈ ایکسچینج کمیشن آف پاکستان (SECP) کے سر کلر نمبر 1 مورخہ 26 جنوری 2000 میں کیا گیا ہے۔

### A۔ اجلاس میں شرکت کے لئے

(i) انفرادی فرد کی صورت میں اکاؤنٹ ہولڈر یا ذیلی اکاؤنٹ ہولڈر یا فرد جن کے حصص گروپ اکاؤنٹ میں ہوں اور ان کی رجسٹریش کی

## نوٹس برائے سالانہ اجلاس عام

مطلع کیا جاتا ہے کہ گندھارا نسان لمیٹڈ کے حصص یافتگان کا 36 وال سالانہ اجلاس عام بروز منگل 23 اکتوبر 2018 صبح 9:30 بجے مندرجہ ذیل امور کی انجام وہی کے لئے F-3، حب چوکی، سائٹ، کراچی پر منعقد ہوگا:

#### عام امور

1) ممینی کے اجلاس عام مورخہ 23 اکتوبر 2017 کی کارروائی کی توثیق

2) مختتمہ سال30 جون 2018 کے آڈٹ شدہ مالیاتی گوشواروں کے ساتھ ڈائر یکٹر ان اورآڈیٹرز کی رپورٹ کی وصولی، ان پر غور اوران کو اختیار کرنا 3) مالیاتی سال30 جون 2019 کے لئے آڈیٹرز کی تقر رکی اور ان کے معاوضہ کا تعین۔ بورڈ آف ڈائر یکٹرز نے میسرز شائن ونگ حمید چوہدری اینڈ کو چارٹرڈ اکاؤنٹینٹس کی دوبارہ تقر رکی کی سفارش کی ہے۔

#### خاص امور

4) مندرجه ذیل عمو می قرارداد کی متفقه منظوری پر غور

a)"متفقہ قرارداد کہ مختتمہ سال30 جون 2018 کے دوران عمومی طریقہ کار کے مطابق ملحقہ کیمنیوں کے ساتھ کئے گئے سودوں (جیسا کہ مالیاتی گوشواروں برائے مختتمہ سال 2018 کے نوٹ نمبر 41میں منکشف کیا گیاہے) کی توثیق اور منظوری دی جاتی ہے۔"

b) متفقہ قرارداد کہ ممپنی کے چیف ایگزیکٹو آفیسر کو مجاز بنایا جاتا ہے کہ وہ ملحقہ کپنیوں کے ساتھ عمومی طریقہ کار کے مطابق کئے گئے تمام سودوں کو منظور کرے اور اس سلسلے میں چیف ایگزیکٹو کو اختیار دیا جاتا ہے کہ وہ کوئی اور تمام ضروری کارروائی کرے اور کسی اور تمام دستاویزات/اقرارنامے کو تشکیل دے/دستخط کرے جو کہ سمپنی کی طرف سے ضروری ہوں۔

5۔ میسرز گندھارا ڈی ایف (پرائیویٹ) لمیٹٹ (GDFP) جو کہ مکمل ملکیت میں ذیلی سمپنی ہے، کو800 ملین پاکستانی روپے کی نقد قرضہ جاتی سہولت کی تجدید اور اس سلسلے میں کمپنیز ایکٹ 2017 کی وفعہ 199 کے تحت ایک خصوصی متفقہ قراداد کی منظوری، تبدیلی کے ساتھ یا تبدیلی کے ساتھ یا تبدیلی کے ساتھ یا تبدیلی کے ساتھ یا تبدیلی کے باتھ یا تبدیلی کے باتھ یا تبدیلی کے باتھ کے بغیر، جس کی سفارش سمپنی کے بورڈ آف ڈائر کیٹرزنے کی ہے۔

" کمپنیز ایکٹ 2017 کی دفعہ 199 کے تحت متفقہ قرارداد سمپنی کے ممبران کی جانب سے منظور کی جاتی ہے کہ میسرز گندھارا ڈی ایف (پرائیویٹ) کمپٹٹر (GDFPL) جو کہ مکمل ملکیت میں ذیلی سمپنی ہے، کو 800 ملین پاکستانی روپے کی نفذ قرضہ جاتی سہولت کی مزید تین سال کے لئے تجدید کی جائے تاکہ کاروبار چلانے کے لئے درکار سرمائے کی ضروریات کو پورا کیا جاسکے، جس پر 6 ماہی مارک اپ مجلال 1.85 مجمولا۔ ہوگا۔

مزید متفقه قرارداد که اس تین ساله مدت کے دوران بورڈ آف ڈائر کیٹرز کو ہر سال مذکورہ سہولت کا جائزہ لینے کامجاز بنایا جاتا ہے"۔

6۔ کمپنی کے تواعد و ضوابط کے ضابطہ نمبر 86 میں تبدیلی جس سے ڈائر کیٹر ان کے اجلاس میں شرکت کی فیس 25,000 روپے سے بڑھ کر 50,000 روپے ہوجائے گی۔ اس مقصد کے لئے مندرجہ ذیل قرارد کی تجویز دی گئی ہے:

#### **CHAIRMAN'S REVIEW**

I am pleased to present the 36th Annual Report of the Company for the year ended June 30, 2018.

#### **Economy at a Glance**

Pakistan's economy has continued to grow at an encouraging pace with positive macroeconomic factors such as GDP which had rose to record high level during the financial year 2017-18. The continued implementation of CPEC projects, new power generation capacity, sustained recovery of agriculture and strong growth in consumption were instrumental in achieving the recent performance.

#### Company's performance

The Company has been providing optimum mobility solutions to its customers by consistently adopting latest technologies and keeping up with emerging trends. Hence, the company has gained trust for reliability, durability and enduring stakeholder value.

Your Company has shown progress in the current year specially keeping into account the discontinuation of UD Trucks. Resultantly, the company has attained an after tax profit of Rs.1,037.5 million (Rs.409.9 million last year), contributed significantly by capital gain realized on disposal of shares of associated company.

As a development during the year, the Company launched JAC X-200 (light commercial vehicle) in the commercial market. This has been a good addition in company's product line and we are expecting good performance in this segment.

#### **Future Outlook**

Keeping in view the encouraging response from the market, we foresee improvements in market share of Dongfeng and JAC Trucks. Further, the newly introduced Renault Trucks is anticipated to add value to the company's revenue stream in the days ahead.

#### Acknowledgement

I take this opportunity to thank our valued customers for the trust they continued to place on us, the management team for its sincere efforts, the Board of Directors for their guidance and our principals Nissan Motor Co. (Japan), UD Trucks Corporation (Formerly Nissan Diesel Motor Co. Limited, Japan), Dongfeng Commercial Vehicle Company (China), Dongfeng Automobile Company Limited (China), Anhui Jianghuai Automobile Group Corp., Limited (China) and Renault Trucks S.A.S for their support and cooperation throughout the year.

Karachi

Dated: 19th September, 2018

Raza Kuli Khan Khattak

For and on behalf of the Board of Directors

## چيئر مين كا جائزه

میں تمپنی کی 36 ویں سالانہ رپورٹ برائے محتتمہ سال 30جون 2018 پیش کرتا ہوں۔

## معيشت كالمخضراً جائزه

پاکستان کی معیشت حوصلہ افزار فنارسے آگے بڑھ رہی ہے ،بڑے اقتصادی عناصر جیسے جی ڈی پی میں مالیاتی سال 18-2017 کے دوران ریکارڈ سطح کا بلندترین اضافہ ہوا ہے۔ سی پی ای سی پروجیکٹس پر مسلسل عملدرآمد، توانائی پیداکرنے کی گنجائش میں اضافہ، زراعت کی پائیدار بحالی اور اشیائے صرف میں مستحکم نمو نے حالیہ کارکردگی کے حصول میں کلیدی کردار اداکیا۔

## سمپنی کی کار کردگی

تسلسل کے ساتھ جدید ٹیکنالوجی سے استفادہ اور نئے ابھرتے ہوئے رجحانات سے مطابقت پیدا کرتے ہوئے کمپنی نے اپنے گاہکوں کو اعلی معیاری مصنوعات فراہم کیں۔ اس طرح دیریا ، پائیدار اور قابل بھروسہ مصنوعات فراہم کرکے کمپنی نے گاہکوں کا اعتماد حاصل کرلیا۔

UD ٹرکس کی پیدا وار منقطع ہونے کو مد نظر رکھتے ہوئے دیکھا جائے تو آپ کی کمپنی کی کارکردگی موجودہ سال میں بہتررہی۔ جس کے نتیجے میں کمپنی کو بعد از ٹیکس منافع 1,037.5 ملین روپے(گزشتہ سال 409.9 ملین روپے) ہوا ، اس طرح کمپنی کی جانب سے ملحقہ کمپنی کے حصص کی فروخت سے قابل ذکر سرمایہ جاتی منافع حاصل ہوا۔ سال کے دوران دوسری پیشقدمی یہ ہوئی کہ کمپنی نے JACX-200 (لائٹ کمر شیل وہیکل) کو کمر شیل مارکیٹ میں متعارف کروایا۔ یہ کمپنی کی مصنوعات میں ایک بہتر اضافہ ہے اور ہمیں اس شعبہ سے اچھی کارکردگی کی توقع ہے۔

## مستقبل کی پیش بنی

مار کیٹ کے حوصلہ افزارد عمل کو مد نظر رکھتے ہوئے ہمیں دیکھ رہے ہیں کہ ڈونگ فینگ اور JAC کی مانگ میں خاطر خواہ اضافہ متوقع ہے۔ مزید یہ کہ نئے متعارف کردہ رینالٹ ٹرکول سے آنے والے دنوں میں سمپنی کی آمدن میں اضافہ ہو گا۔

### اعتراف

اس موقع پر میں سال کے دوران اپنے معرز گاہوں کے مسلسل اعتاد ، انتظامی ٹیم کی مخلصانہ کو ششوں، بورڈ آف ڈائر یکٹرز کی رہنمائی اور ہمارے پر نسپلز نسان موٹر عمینی (جاپان)، یو ڈی ٹر کس کارپوریشن (سابقہ نسان ڈیزل موٹر عمینی لمیٹڈ جاپان)، ڈونگ فینگ کمر شیل وہیکل عمینی (چائنہ)، ڈونگفینگ آٹو موہائل گروپ کارپوریشن لمیٹڈ (چائنہ) اور رینالٹ ٹر کس S.A.S. کے تعاون اور معاونت پر ان کا مشکور ہوں۔

المجان المحسم المحمد ا

کراچی مورخه: 19 ستمبر 2018

### **Directors' Report**

The Directors of your Company are pleased to present their Report together with the Audited Accounts and Auditors' Report thereon for the year ended 30th June 2018.

#### **Financial Results**

The financial results for the year ended 30th June 2018 are summarized below:

	2018	<u>2017</u>
	(Rupees in the	ousands)
Profit before taxation	1,252,196	740,609
Taxation		
Current	(219,348)	(316,679)
Deferred	4,673	(13,970)
	(214,675)	(330,649)
Profit after taxation	1,037,521	409,960
Other comprehensive Income/(Loss)	(2,982)	(11,689)
Total comprehensive Income	1,046,437	398,271
Accumulated profit		
Brought forward	1,313,543	1,111,191
Incremental depreciation	16,329	29,094
Final Dividend	(225,013)	(225,013)
	1,104,859	915,272
Accumulated profit		
Carried forward	2,151,296	1,313,543

#### Earnings per Share:

The earnings per share for the current year is Rs.23.02/- (last year Rs.9.10/-).

#### **Developments during the Financial Year**

The Company has obtained franchise of JAC (Light Commercial Vehicle). Starting with CBU units, the company also commenced CKD operations during the year.

Moreover, the company has also signed an exclusive distribution agreement with Renault Trucks SAS for the distribution of heavy duty CBU units.

In the passenger car segment, the company has been awarded 'Brownfield Investment Status' by the Ministry of Industries and Production for its Datsun Car Project. To finance the project, the company has issued right shares during the current year.

Considering the growing economy in general and in particular the company's potential projects, we are confident on the future outlook of the company.

#### Holding company

Bibojee Services (Pvt.) Limited, incorporated in Pakistan, is the holding company of Ghandhara Nissan Limited with 56.32% shares.

#### Chairman's Review

The Chairman's review included in the Annual Report deals inter alia with the nature of business, performance of the Company, future prospects and uncertainties.

#### **Board of Directors and its Committees**

#### The Board

The Board comprises of one independent Director, one executive and seven non-executive Directors.

#### Human Resource and Remuneration (HR&R) Committee

The Committee meets annually to review and recommend improvement in compensation / remuneration of employees and devise policies for the development of senior executives. The CEO of the Company and the Head of HR attended the Human Resource and Remuneration Committee meeting held during the year.

#### **Board Audit Committee (BAC)**

The Board Audit Committee assists the Board in fulfilling its oversight responsibilities, primarily in reviewing and reporting financial and non-financial information to share-holders, systems of internal control and risk management and the audit process. It has the autonomy to call for information from management and to consult directly with the external auditors or advisors as considered appropriate. The Chief Financial Officer regularly attends the Board Audit Committee meetings by invitation.

After each meeting, the Chairman of the Committee reports to the Board. During the year 2017-18, four BAC meetings were held. Attendance by each member is as follows:

#### S.No. Name of Director

#### No. of Meetings Attended

1.	Mr. Muhammad Zia	4
2.	Lt.Gen (Retd.) Ali Kuli Khan Khattak	3
3.	Mr. Jamil A. Shah	3
4.	Mr. Polad Merwan Polad	2

Leave of absence was granted to the Directors who could not attend the Audit Committee Meetings.

#### **Meetings of Board of Directors**

During the year 2017-18, five meetings of Board of Directors were held. Attendance by each Director is as follows:

#### S.No. Name of Director

#### No. of Meetings Attended

1.	Mr. Raza Kuli Khan Khattak	3
2.	Lt.Gen (Retd.) Ali Kuli Khan Khattak	5
3.	Mr. Ahmed Kuli Khan Khattak	5
4.	Mr. Jamil A. Shah	4
5.	Mr. Mushtaq Ahmed Khan (FCA) <sup>1</sup>	0
6.	Syed Haroon Rashid	4
7.	Mr. Muhammad Zia	5
8.	Mr. Muhammad Saleem Baig	3
9.	Mr. Polad Merwan Polad	5

<sup>1</sup> Could not attend on medical grounds

Leave of absence was granted to the Directors who could not attend the Board Meetings.

#### Performance Evaluation of Board of Directors and Committees of the Board

The evaluation of Board's role of oversight and its effectiveness is a continual process, which is appraised by the Board itself. The core areas of focus are:

- Alignment of corporate goals and objectives with the vision and mission of the Company;
- Strategy formulation for sustainable operation;
- Board's independence; and
- Evaluation of Board's Committees performance in relation to discharging their responsibilities set out in respective terms of reference.

#### Review of CEO's Performance

The performance of the CEO is formally appraised through the evaluation system which is based on quantitative and qualitative values. It includes the performance of the business, the accomplishment of objectives with reference to profits, organization building, succession planning and corporate success.

#### **Directors' Remuneration**

The remuneration of the Board members is recommended by Board and approved by the shareholders in General meeting. However, in accordance with the Code of Corporate Governance, it is ensured that no Director takes part in deciding his own remuneration. The Company does not pay remuneration to non-executive directors except fee for attending the meetings. In order to retain the best talent, the Company's remuneration policies are structured in line with prevailing industry trends and business practices. For information on remuneration of Directors and CEO in 2017-18, please refer notes to the Financial Statements.

#### **External Auditors**

The present External Auditors M/s Shinewing Hameed Chaudhri & Co. Chartered Accountants and M/s. Junaidy Shoaib Asad Chartered Accountants, retire, and being eligible, offer themselves for reappointment. The Board of Directors recommend the reappointment of M/s Shinewing Hameed Chaudhri & Co. Chartered Accountants.

#### **Internal Audit**

The Company has an independent Internal Audit function. The Board Audit Committee quarterly reviews the appropriateness of resources and authority of this function. The Head of Internal Audit functionally reports to the Audit Committee. The Board Audit Committee approves the audit plan, based on an annual and quarterly assessment of the operating areas. The Internal Audit function carries out reviews on the financial, operational and compliance controls and reports findings to the Board Audit Committee, Chief Executive and the divisional management.

#### Material changes

There have been no material changes since June 30, 2018 to date of the report and the Company has not entered into any material commitment during this period, which would have an adverse impact on the financial position of the Company. All the material events and other price sensitive informations have been reported to PSX on as and when basis.

#### Pattern of Shareholding

The pattern of shareholding of the Company has been annexed to this report.

#### **Related Party Transactions**

All transactions with related parties have been executed at arm's length and have been disclosed in the financial statements under relevant notes.

#### Communication

The Company focuses on the importance of the communication with the shareholders. The annual, half yearly and quarterly reports are distributed to them within the time specified in the Companies Act, 2017. The activities of the company are updated on its web site at www.ghandharanissan.com.pk on timely basis.

#### Safeguarding of Records

The company puts great emphasis for storage and safe custody of its financial records. The access to electronic documentation has been secured through implementation of a comprehensive password protected system.

#### Health, Safety and Environment

We strongly believe in maintaining the highest standards in health, safety and environment to ensure the well-being of the people who work with us as well as of the communities where we operate.

#### Corporate Social Responsibility

The company considers social, environmental, and ethical obligations in the context of the overall business environment. The Company is committed to work in the best interest of all the stakeholders. The management is keen to ensure that society is not affected by any means through any activity of company.

#### Corporate and Financial reporting framework

The Directors confirm the compliance with Corporate and Financial Reporting Framework of the Securities and Exchange Commission of Pakistan and Code of Corporate Governance for the following matters:

- The financial statements, prepared by the management of the company, present its state of affairs fairly, the result of its operations, cash flows and changes in equity;
- Proper books of account of the company have been maintained;
- Appropriate accounting policies have been consistently applied in preparation of financial statements and accounting estimates are based on reasonable and prudent judgment;
- International Financial Reporting Standards, as applicable in Pakistan, have been followed in preparation of financial statements and any departures therefrom have been adequately disclosed and explained;
- The system of the internal control is sound in design and has been effectively implemented and monitored;
- There are no significant doubts upon the company's ability to continue as a going concern;
- Key operating and financial data of last six years has been included in the Annual Report;
- Information about taxes and levies is given in the respective notes to the Financial Statements;
- The value of investments made by the staff retirement funds as per their respective audited accounts are given below:

#### Value of investment

#### Year ended

Provident Fund	Rs. 92.187 million	June 30, 2017
Gratuity Fund	Rs. 69.496 million	June 30, 2017

• No trading in the shares of the Company was carried out by the Directors, CFO, Company Secretary, their spouses and minor children.

For and on behalf of the Board of Directors

Ahmed Kuli Khan Khattak Chief Executive Officer

-cull

Karachi

Dated: 19th September, 2018

Syed Haroon Rashid
Director

۔ گزشتہ چھ سالوں کے اہم کاروباری اور مالیاتی اعداد وشار اس رپورٹ میں شامل کئے گئے ہیں۔ ۔ ٹیکسوں اور محصولات سے متعلق معلومات مالیاتی گوشواروں کے متعلقہ نوٹس میں دی گئی ہیں۔ ۔ عملہ کے ریٹائرمنٹ فنڈز سے کی گئی سرمایہ کاربوں کی مالیت ان کے متعلقہ آڈٹ شدہ مالیاتی گوشواروں کے مطابق درج ذیل ہیں:

## سرمایه کاری کی مالیت سال مختشمه

پروویڈنٹ فنڈ 92.187 ملین روپ 30 جون 2017 گریچویٹی فنڈ 69.496 ملین روپے 30 جون 2017

۔ ڈائر یکٹر ان، سی ایف او ، کمپنی سیریٹری، ان کے شریک حیات اور چھوٹے بچول نے سال کے دوران کمپنی کے حصص میں کوئی کاروبار نہیں کیا۔

بورڈ آف ڈائر زکی جنانب سے

مسسه هدف سید بارول رشید ڈائز یکٹر م تلی خان ختک احمد قلی خان ختک چیف ایگز یکٹو آفسر

کراچی مورخه: 19 ستمبر 2018

## حصص داری کی ساخت

سمینی کی خصص داری کی ساخت اس ربورٹ کے ساتھ منسلک ہے۔

## ملحقہ یارٹیوں کے سودے

ملحقہ پارٹیوں کے ساتھ تمام سودے عمومی طریقہ کار کے مطابق انجام پائے اور مالیاتی گوشواروں کے متعلقہ نوٹس میں انہیں منکشف کیا گیا ہے۔

#### دابطے

کمپنی حصص یافتگان کے ساتھ را لطے کی اہمیت پر زور دیتی ہے۔ سالانہ ، ششاہی اور سہ ماہی رپورٹیں کمپنیز ایکٹ2017 کے مطابق مقررہ مدت پر انہیں تقسیم کی جاتی ہیں۔ سمپنی کی سر گرمیوں کو اس کی ویب سائٹ www.ghandharanissan.com.pk پر بروقت اپ ڈیٹ کیا جاتا ہے۔

#### ريكارد كانتحفظ

سمپنی مالیاتی ریکارڈ کی حفاظتی تحویل اور ذخیرہ کو خصوصی اہمیت دیتی ہے۔ برقی دستاویزات تک رسائی کو جامع پاسورڈ پروٹیکشن سسٹم کے ذریعے تحفظ فراہم کیا گیاہے۔

#### صحت، تحفظ اور ماحول

ہم صحت، تحفظ اور ماحول کے اعلیٰ معیارات کو بر قرار رکھنے پر مضبوط یقین رکھتے ہیں تاکہ جو لوگ ہمارے ساتھ کام کررہے ہیں اور جس جگہ کی برادریوں میں کاروبار کررہے ہیں، ان کوخوشحالی میسر آئے۔

## ادارتی ساجی ذمه داری

کمپنی اپنی مجموعی کاروباری ماحول کے تناظر میں اپنی ساجی ، ماحولیاتی اور اخلاقی ذمہ داریوں سے آگاہ ہے۔ کمپنی اپنے تمام مستفیدان کے بہترین مفاد کے لئے پرعزم ہے۔ انتظامیہ اس بات کے لئے کوشاں ہے کہ کمپنی کی کارباری سر گرمیوں کی وجہ سے معاشرہ متاثر نہ ہو۔

## ادارتی اور مالیاتی رپورٹنگ کا فریم ورک

بورڈ اس بات کی تصدیق کر تاہے کہ مندرجہ ذیل معاملات میں سیکیورٹیز اینڈ ایکنچینج کمیشن آف پاکستان کے وضح کردہ ادارتی اور مالیاتی رپورٹنگ فریم ورک اور ادارتی نظم و ضبط کے ضابط کی پاسداری کی گئی ہے:

۔ کمپنی کی انتظامیہ کے تیار کردہ مالیاتی گوشوارے کمپنی کے معاملات، اس کے کارباری نتائج، نقدی کے بہاؤ اور ایکویٹی میں تبدیلیوں کو شفافیت کے ساتھ پیش کرتے ہیں۔

- ممینی میں حسابات کی کتابیں مناسب انداز میں رکھی گئی ہیں۔

۔ درست حساباتی پالیسیوں کو تسلسل کے ساتھ مالیاتی گوشواروں کی تیاری کے دوران ملحوظ خاطر رکھا گیا ہے اور حساباتی تخمینوں کی بنیاد معقول اور مضبوط فیصلوں پر ہے۔

۔ مالیاتی گوشواروں کی تیاری کے دوران عالمی مالیاتی رپورٹنگ معیارات، جو پاکستان میں لاگو ہیں، کو ملحوظ خاطر رکھا گیا ہے۔اور ان سے روگر دانی کی صورت میں انھیں حسابات میں نمایاں اور واضع کیا گیا ہے۔

> ۔ اندرونی گرفت کے نظام کی شکل مضبوط ہے اور موثر انداز میں نافذالعمل ہے اور اس کی تگرانی کی جاتی ہے۔ ۔ تمپنی کے کاروبار کے چلنے کی صلاحیت میں کوئی قابل ذکر شک و شبہ نہیں ہے۔

بورڈ اور اسکی کمیٹول کی کارکر گی کی نگرانی ، جو کہ بورڈ بذات خود کرتا ہے۔ اس کے بنیادی اجزاء درج ذیل ہیں:

\* تمینی کے وژن اور مشن کے تحت اس کے اہداف اور مقاصد سے مطابقت

\* یأئیدار آپریشز کے لئے حکمت عملی وضح کرنا

\* آزادنه بورد کا قیام

\* بورڈ کی کیٹیوں کی کار کردگی کی تگرانی اور اس کی اثر پزیری کی تشخیص ایک مسلسل عمل ہے

سی ای او کی کار کردگی یکا جائزہ

سی ای او کی کار کردگی کی تشخیص ایک تشخیصی نظام کے تحت کی جاتی ہے جس کی بنیاد مقدار می اور معیاری اقدار ہیں۔ اس میں کاروباری کار کردگی، مقاصد کا حصول بلحاظ منافع، ادارے کی تعمیر، عملہ کی منصوبہ بندی اور ادارتی کامیابیاں شامل ہیں۔

# ڈائر بکٹران کا معاوضہ

بورڈ ممبران کے معاوضہ کی سفارش بورڈ کرتا ہے اور اس کی منظوری خصص یافتگان سے سالانہ اجلاس میں لی جاتی ہے۔ تاہم، ادارتی نظم و ضبط کے ضابطے کے تحت اس بات کو یقینی بنایا جاتا ہے کہ کوئی ڈائر کیٹر بھی اپنے معاوضہ کے تعین کے فیصلے میں شریک نہ ہو۔ اجلاس میں شریک ہونے کی فیس کے علاوہ نان ایگز یکٹو ڈائر کیٹر ان کو کوئی معاوضہ نہیں دیا جاتا۔ بہترین قابل افراد کے لگا تار ساتھ کے لئے کمپنی کی معاوضہ کی پالیسیاں اور ساخت صنعت میں جاری رجیانات اور بہترین طور طریقوں سے مطابقت رکھتی ہیں۔18-2017 میں ڈائر کیٹر ان اور سی ای او کے معاوضہ سے متعلق معلومات کے لئے مالیاتی گوشواروں کے نوٹس کا مطالعہ کریں۔

# بيرونى آڈيٹرز

موجود آؤیٹرز میسرز شین ونگ حمید چوہدری اینڈ کو، چارٹرڈ اکاؤنٹنٹس اور میسر زجندی شعیب اسد چارٹرڈ اکاؤنٹنٹس ریٹائر ہورہے ہیں اور اہلیت کے باعث انہوں نے اپنی دوبارہ تقرری کی پیشش کی ہے۔ بورڈ آف ڈائر کیٹرز نے میسرز شین ونگ حمید چوہدری اینڈ کو، چارٹرڈ اکاؤنٹنٹس کی دوبارہ تقرری کی سفارش کی ہے۔

# اندرونی آڈٹ

کمپنی کے پاس اپنا خود مختار اندرونی آؤٹ کا نظام ہے۔ بورڈ کی آؤٹ کمپٹی ہر سہ ماہی میں اس کے وسائل کی موزونیت اور اس کے اختیارات کا جائزہ لیتی ہے۔ اندرونی آڈٹ کا سربراہ اپنی رپورٹ آڈٹ کمپٹی کو پیش کرتا ہے۔ بورڈ کی آڈٹ کمپٹی آڈٹ کے منصوبے کو منظور کرتی ہے جس میں کاروباری شعبوں کی سالانہ اور سہ ماہی شخیص ہوتی ہے۔ اندرونی آڈٹ کے نظام میں مالیاتی، کاروباری اور کنٹرول پر عملدرآ مد کا جائزہ لیا جاتا ہے اور رپورٹ کے نتائج بورڈ کی آڈٹ کمپٹی، چیف ایگز یکٹو اور انتظامی سربراہوں کو پیش کئے جاتے ہیں۔

# برطی تنبه بلیار

30 جون 2018 سے لے کر اس رپورٹ کی تاریخ تک کوئی بڑی تبدیلیاں رونما نہیں ہوئیں اور اس مدت کے دوران عمینی نے کوئی ایسا بڑا معاہدہ نہیں کیا جو کہ سمینی کی مالیاتی پوزیشن پر برا اثر ڈالے۔ تمام بڑے واقعات اور قیمت سے متعلق حساس معلومات سے PSX کو جب اور جیسے کی بنیاد پر آگاہ کیا گیا ۔ ہے۔ ہے۔ ہے۔ ہے۔ ہے۔

ہر اجلاس کے بعد سمینٹی کا چیئر مین اپنی رپورٹ بورڈ کو پیش کرتا ہے۔سال 18-2017 کے دوران BAC کے چار اجلاس ہوئے۔ ہر ممبر کی حاضری درج ذیل رہی:

حاضر اجلاسوں کی تعداد	ڈائر بکٹر کا نام	نمبر شار
4	جناب محمد ضياء	.1
3	لىفتىينىڭ جىزل (رىيائرۇ) على قلى خان خىگ	.2
3	جناب جمیل اے شاہ	.3
2	جناب بوِلاڈ مروان بوِلاڈ	.4

جو ڈائر کیٹر ان آڈٹ کمیٹی کے اجلاسوں میں حاضر نہ ہوسکے ان کی رخصت منظور کرلی گئی۔

# بورڈ آف ڈائر یکٹرز کے اجلاس

سال 18-2017 کے دوران بورڈ آف ڈائر یکٹرز کے پانچ اجلاس منعقد ہوئے۔ ہر ڈائر یکٹر کی حاضری درج ذیل رہی:

حاضر اجلاسوں کی تعداد	ڈائر بکٹر کا نام	نمبر شار
3	جناب رضا قلی خان خٹک	.1
5	ليفتينن جزل (ريٹائرڈ) علی قلی خان خٹک	.2
5	جناب احمد قلی خان ختک	.3
4	جناب جميل اے شاہ	.4
0	جناب مشاق احمد خان FCA *	.5
4	سيد ہارون رشيد	.6
5	جناب محمد ضياء	.7
3	جناب محمد سليم بيگ	.8
5	جناب بوِلادُ مروان بوِلادُ	.9

<sup>\*</sup> طبی بنیاد پر اجلاس میں حاضر نه ہو سکے۔

جو ڈائر یکٹر ان بورڈ کے اجلاسوں میں حاضر نہ ہوسکے ان کی رخصت منظور کرلی گئی۔

# مالیاتی سال کے دوران پیش قدمیاں

کمپنی نے JAC X-200 ماڈل (لائٹ کمر شیل وہیکل) کی فرنچائز حاصل کرلی ہے۔ سال کے دوران CBU یو نٹس کی شروعات کے ساتھ کمپنی نے CKD آپریشنز کا بھی آغاز کیا۔

مزید برال سمینی نے رینالٹ ٹرک SAS کے ساتھ ان کے ہیوی ڈیوٹی CBU یونٹس کی تقسیم کا امتیازی معاہدہ کیا۔

مسافر کارول کے شعبہ میں وزارت صنعت و پیداوار نے سمپنی کو اس کے ڈاٹس کار پروجیکٹ پر "براؤن فیلڈ اسٹیٹس" کے ایوارڈ سے نوازا۔ اس پروجیکٹ کی سرمایہ کاری کے لئے سمپنی نے سال کے دوران رائٹ حصص کا اجراء کیا ہے۔

بڑھتی ہوئی معیشت سے عمومی اور تمپنی کے متوقع امکانی پروجیکٹس سے خصوصی طور پر ہم تمپنی کے بہتر مستقبل کے لئے پراعتاد ہیں۔

# بالادست سميني

بیوبی سروسز (پرائیویٹ) لمیٹر جس کی تشکیل پاکستان میں ہوئی ، وہ گندھارا نسان لمیٹر کے 56.32 فیصد حصص داری کی وجہ سے ہماری بالادست سمپنی ہے

# چيئرمين كا جائزه

چیئر مین کا جائزہ جو سالانہ رپورٹ میں شامل ہے اس میں دیگر کے علاوہ کاروبار کی نوعیت، کمپنی کی کار کردگی ، مستقبل کے امکانات اور غیریقینی صور تحال کے متعلق بتایا گیاہے

# بورڈ آف ڈائر یکٹرز اور اس کی کمیٹیاں

# دی بورڈ

بوردُ ایک خود مختار ڈائر یکٹر، ایک ایگز یکٹو اور سات نان ایگز یکٹو ڈائر یکٹران پر مشتمل ہے۔

# انسانی وسائل اور معاوضه ممینی (HR & R Committee)

اس کمیٹی کے اجلاس سال میں ایک دفعہ ہوتا ہے جن میں ملاز مین کے لئے تلافی بدل/معاوضہ کا جائزہ اور ان میں بہتری کی سفارشات تیار کی جاتی ہیں۔ کمپنی کے CEO اور HR کے سربراہ انسانی وسائل انتظامی عہدیداران کی ترویج کے لئے پالیسیاں وضح کی جاتی ہیں۔ کمپنی کے CEO اور HR کے سربراہ انسانی وسائل اور معاوضہ کمپٹی کے سال کے دوران ہونے والے اجلاس میں شریک ہوتے ہیں۔

# ورڈ کی آڈٹ میٹی (BAC)

بورڈ کی آڈٹ کمیٹی بورڈ کی بحیثیت نگرال ذمہ داریوں، بنیادی طور پر خصص یافتگان کو مالیاتی اور غیر مالیاتی معلومات کی فراہمی اور اس کا جائزہ لیتی ہے ، اندرونی گرفت کے نظام اور خطرات سے نمٹنے اور آڈٹ کے عمل میں مدد کرتی ہے۔ اس کے پاس اختیارات ہیں کہ وہ انتظامیہ سے کوئی بھی معلومات طلب کرے اور بلاواسطہ آڈیٹرز یا مشیر ول سے مشاورت کرے جس طرح بھی مناسب سمجھتی ہو۔ طلب کرنے پر چیف فنانشل آفیسر با قاعد گی سے بورڈ آڈٹ کمیٹی کے اجلاسوں میں حاضر ہو تا ہے۔

# گندهارا نسان لمیشر

# ڈائر یکٹران کی رپورٹ

آپ کی کمپنی ڈائر یکٹران اپنی رپورٹ کے ساتھ آڈٹ شدہ مالیاتی گوشوارے اور آڈیٹرز کی رپورٹ برائے مختتمہ سال30 جون 2018 پیش کرتے ہوئے اظہار مسرت کرتے ہیں۔

# مالياتى نتارِئج

مالياتى نتائج برائے محتتمہ سال 30 جون 2018 مخضر أورج ذيل ہيں:

2017 **2018** (روپ ہز اروں میں) 740,609 **1,252,19**6

قبل از طیکس منافع

<sup>ط</sup>ىيكسىيىش

(316,679)(219,348)(13,970)4,673 (330,649)(214.675)409,960 1,037,521 (11,689)(2,982)398271 1.046,437 1,313,543 1,111,191 16,329 29,094 (225,013)(225,013)915,272 1,104,859 1,313,543 2,151,296

موجوده ملتوی ش*د*ه

منافع بعد از عیکس دیگر جامع آمدن / (خسارہ) کل جامع آمدن جمع شدہ منافع (پیچھے سے لایا گیا) اضافی فرسود گی

جع شدہ منافع (آگے لے جایا گیا)

# في خصص آمدني

موجودہ سال کی فی حصص آمدنی 23.02 روپے (گزشتہ سال 9.10 روپے) رہی۔



# INDEPENDENT AUDITOR'S REPORT TO THE MEMBERS OF GHANDHARA NISSAN LIMITED

# REPORT ON THE AUDIT OF THE FINANCIAL STATEMENTS

# Opinion

We have audited the annexed financial statements of Ghandhara Nissan Limited (the Company), which comprise the statement of financial position as at June 30, 2018, and the statement of profit or loss and other comprehensive income, the statement of changes in equity, the statement of cash flows for the year then ended, and notes to the financial statements, including a summary of significant accounting policies and other explanatory information, and we state that we have obtained all the information and explanations which, to the best of our knowledge and belief, were necessary for the purposes of the audit.

In our opinion and to the best of our information and according to the explanations given to us, the statement of financial position, statement of profit or loss and other comprehensive income, the statement of changes in equity and the statement of cash flows together with the notes forming part thereof conform with the accounting and reporting standards as applicable in Pakistan and give the information required by the Companies Act, 2017 (XIX of 2017), in the manner so required and respectively give a true and fair view of the state of the Company's affairs as at June 30, 2018 and of the profit and other comprehensive income, the changes in equity and its cash flows for the year then ended.

# **Basis for Opinion**

We conducted our audit in accordance with International Standards on Auditing (ISAs) as applicable in Pakistan. Our responsibilities under those standards are further described in the Auditor's Responsibilities for the Audit of the Financial Statements section of our report. We are independent of the Company in accordance with the International Ethics Standards Board for Accountants' Code of Ethics for Professional Accountants as adopted by the Institute of Chartered Accountants of Pakistan (the Code) and we have fulfilled our other ethical responsibilities in accordance with the Code. We believe that the audit evidence we have obtained is sufficient and appropriate to provide a basis for our opinion.

# **Key Audit Matters**

Key audit matters are those matters that, in our professional judgment, were of most significance in our audit of the financial statements of the current period. These matters were addressed in the context of our audit of the financial statements as a whole, and in forming our opinion thereon, and we do not provide a separate opinion on these matters.

Following are the Key Audit Matters:

# S.No. Key Audit Matters

# How the matter was addressed in our audit

# 1. Compliance with Laws and Regulations and changes in 4th Schedule

The Companies Act, 2017 (the Act, 2017) promulgated on May 30, 2017. The Act, 2017 revised and replaced the Fourth Schedule of the Companies Ordinance, 1984 and brought changes in the presentation and disclosures of the financial statements by elimination of duplicative disclosures with IFRS disclosure requirements and incorporation of significant additional disclosures. These changes are applicable first time to the Company's financial statements for the year ended June 30, 2018.

Our audit procedures in respect of this area included:

Obtained an understanding of the related provisions and schedules of the Act, 2017 applicable to the Company and prepared document to assess the Company's compliance with the disclosure requirements of the Act, 2017;

We discussed the applicable changes with the Company's management and those charged with governance as to whether the Company is in compliance with such changes;

We also maintained a high level of vigilance when carrying out our other audit procedures for indication of non-compliance; and

Following are the Key Audit Matters:

# S.No. Key Audit Matters

The changes are considered as a key audit matter in view of the extensive impacts on the financial statements of the Company.

Refer note 2, 6, 7, 10, 12.2, 15.3, 16.2, 38.2, 45, 47 and 49 for changes in disclosures made through the Act, 2017.

# How the matter was addressed in our audit

We ensured that the financial statements have been prepared in accordance with the approved accounting standards as applicable in Pakistan and the Act, 2017.

# 2. Disposal of investment in an Associated Company and resulting gain

The Company during the year, after approval from its Board of Directors disposed-off 1.1 million shares of Ghandhara Industries Limited - an Associated Company and recorded a gain of Rs.925.5 million. The disposal made for generating cashflows to be used in planned expansion of car plant. We identified this area as key audit matter because the gain on disposal of shares constitutes 88.44% of profit before tax of the Company for the year ended June 30, 2018.

Refer note 2.1 and 9.1 of the financial statements.

Our audit procedures in respect of this area included:

Reviewed minutes of meeting of the Board of Directors regarding partial disposal of shares in Associated Company;

Verified number of shares disposed, share price and other relevant information from underlying supporting documents;

Performed recalculation for computation of gain on sale of shares; and

We also considered the adequacy of the disclosures made in the financial statements in relation to the above disposal.

# 3. Stock-in-trade

The Company's stock-in-trade has been increased significantly from Rs.277.69 million at June 30, 2017, to Rs.738.32 million at June 30, 2018. During the current financial year, the management increased the stock levels of the Company due to local assembly of JAC trucks. We identified this area as key audit matter because stock-in-trade constitutes 12.64% of the total assets of the Company as at June 30, 2018.

Refer note 2.3 and 14 of the financial statements.

Our audit procedures in respect of this area included:

Observation of physical inventory count procedures and compared on a sample basis, physical count with valuations sheets;

Compared on a sample basis specific purchases and directly attributable cost with underlying supporting documents;

Compared the NRV, on a sample basis, to the cost of finished goods to assess whether any adjustments are required to value stocks in accordance with applicable accounting and reporting standards; and

We also considered the adequacy of the disclosures made in the financial statements.

# Information Other than the Financial Statements and Auditor's Report Thereon

Management is responsible for the other information. The other information comprises the information included in the Annual Report, but does not include the financial statements and our auditor's report thereon.

Our opinion on the financial statements does not cover the other information and we do not express any form of assurance conclusion thereon.

In connection with our audit of the financial statements, our responsibility is to read the other information and, in doing so, consider whether the other information is materially inconsistent with the financial statements or our knowledge obtained in the audit or otherwise appears to be materially misstated. If, based on the work we have performed, we conclude that there is a material misstatement of this other information, we are required to report that fact. We have nothing to report in this regard.

# Responsibilities of Management and Board of Directors for the Financial Statements

Management is responsible for the preparation and fair presentation of the financial statements in accordance with the accounting and reporting standards as applicable in Pakistan and the requirements of Companies Act, 2017 (XIX of 2017) and for such internal control as management determines is necessary to enable the preparation of financial statements that are free from material misstatement, whether due to fraud or error.

In preparing the financial statements, management is responsible for assessing the Company's ability to continue as a going concern, disclosing, as applicable, matters related to going concern and using the going concern basis of accounting unless management either intends to liquidate the Company or to cease operations, or has no realistic alternative but to do so.

Board of directors are responsible for overseeing the Company's financial reporting process.

# Auditor's Responsibilities for the Audit of the Financial Statements

Our objectives are to obtain reasonable assurance about whether the financial statements as a whole are free from material misstatement, whether due to fraud or error, and to issue an auditor's report that includes our opinion. Reasonable assurance is a high level of assurance, but is not a guarantee that an audit conducted in accordance with ISAs as applicable in Pakistan will always detect a material misstatement when it exists. Misstatements can arise from fraud or error and are considered material if, individually or in the aggregate, they could reasonably be expected to influence the economic decisions of users taken on the basis of these financial statements.

As part of an audit in accordance with ISAs as applicable in Pakistan, we exercise professional judgment and maintain professional skepticism throughout the audit. We also:

- Identify and assess the risks of material misstatement of the financial statements, whether due to fraud or error, design and perform audit procedures responsive to those risks, and obtain audit evidence that is sufficient and appropriate to provide a basis for our opinion. The risk of not detecting a material misstatement resulting from fraud is higher than for one resulting from error, as fraud may involve collusion, forgery, intentional omissions, misrepresentations, or the override of internal control.
- Obtain an understanding of internal control relevant to the audit in order to design audit procedures that are appropriate in the circumstances, but not for the purpose of expressing an opinion on the effectiveness of the Company's internal control.
- Evaluate the appropriateness of accounting policies used and the reasonableness of accounting estimates and related disclosures made by management.
- Conclude on the appropriateness of management's use of the going concern basis of accounting and, based on the audit evidence obtained, whether a material uncertainty exists related to events or conditions that may cast significant doubt on the Company's ability to continue as a going concern. If we conclude that a material uncertainty exists, we are required to draw attention in our auditor's report to the related disclosures in the financial statements or, if such disclosures are inadequate, to modify our opinion. Our conclusions are based on the audit evidence obtained up to the date of our auditor's report. However, future events or conditions may cause the Company to cease to continue as a going concern.
- Evaluate the overall presentation, structure and content of the financial statements, including the disclosures, and whether the financial statements represent the underlying transactions and events in a manner that achieves fair presentation.

We communicate with the board of directors regarding, among other matters, the planned scope and timing of the audit and significant audit findings, including any significant deficiencies in internal control that we identify during our audit.

We also provide the board of directors with a statement that we have complied with relevant ethical requirements regarding independence, and to communicate with them all relationships and other matters that may reasonably be thought to bear on our independence, and where applicable, related safeguards.

From the matters communicated with the board of directors, we determine those matters that were of most significance in the audit of the financial statements of the current period and are therefore the key audit matters. We describe these matters in our auditor's report unless law or regulation precludes public disclosure about the matter or when, in extremely rare circumstances, we determine that a matter should not be communicated in our report because the adverse consequences of doing so would reasonably be expected to outweigh the public interest benefits of such communication.

# REPORT ON OTHER LEGAL AND REGULATORY REQUIREMENTS


Based on our audit, we further report that in our opinion:

- a) proper books of account have been kept by the Company as required by the Companies Act, 2017 (XIX of 2017);
- b) the statement of financial position, the statement of profit or loss and other comprehensive income, the statement of changes in equity and the statement of cash flows together with the notes thereon have been drawn up in conformity with the Companies Act, 2017 (XIX of 2017) and are in agreement with the books of account and returns:
- c) investments made, expenditure incurred and guarantees extended during the year were for the purpose of the Company's business; and
- d) zakat deductible at source under the Zakat and Ushr Ordinance, 1980 (XVIII of 1980), was deducted by the Company and deposited in the Central Zakat Fund established under section 7 of that Ordinance.

The engagement partners on the audit resulting in this independent auditor's report are Farrukh V. Junaidy from Junaidy Shoaib Asad and Raheel Ahmed from ShineWing Hameed Chaudhri & Co.

JUNAIDY SHOAIB ASAD CHARTERED ACCOUNTANTS KARACHI: SEPTEMBER 19, 2018

CCOUNTANTS CHARTERED ACCOUNTANTS
EMBER 19, 2018 KARACHI: SEPTEMBER 19, 2018



Ghandhara Nissan Limited has over the years remained mobile towards progression. We believe, through time we have remained abreast of the changes and tackled them to remain successful through advancement and innovation. Our projection to progress is aimed and goes hand in hand with the progress of this great country.





# **Financial Statements** 48. Statement of Financial Position 49. Statement of Profit or Loss Account and other Comprehensive Income 50. Statement of Cash Flows 51. Statement of Changes in Equity 52. Notes to the Financial Statements

# **STATEMENT OF FINANCIAL POSITION** AS AT JUNE 30, 2018

ASSETS	Note	2018 	Restated 2017 - Rupees in '	Restated July 1, 2016
Non current assets Property, plant and equipment Intangible assets Long term investments Long term loans Long term deposits Due from Subsidiary Company	7 8 9 10 11 12	2,133,465 2,744 222,906 6,972 20,247 766,994 3,153,328	1,983,445 50 242,630 9,546 19,266 313,140 2,568,077	1,852,218 66 242,630 9,438 17,487 478,444 2,600,283
Current assets Stores, spares and loose tools Stock-in-trade Trade debts Loans and advances Deposits and prepayments Investment Other receivables Accrued interest / mark-up Taxation - net Bank balances	13 14 15 16 17 18 19 20	91,767 738,323 260,537 72,190 11,260 100,928 64,605 17,755 - 1,314,660 2,672,025	86,474 277,690 181,088 49,773 16,625 - 18,082 7,669 - 514,390 1,151,791	68,048 604,689 188,332 51,116 18,317 - 86,131 6,648 82,118 375,408
Non current asset classified as held for sale Total assets EQUITY AND LIABILITIES Share capital and reserves Share capital Subscription money against right issue Capital reserve - share premium - surplus on revaluation of fixed assets	22 23	450,025 1,054,319 40,000 972,241	137,909 3,857,777 450,025 - 40,000 988,570	450,025 - 40,000 1,017,664
Revenue reserve - unappropriated profit  Total equity Liabilities Non current liabilities Liabilities against assets subject to finance lease Long term deposits Deferred gain on sale and lease back transaction Deferred taxation	24 25 26 27	1,012,241 2,151,296 4,667,881 47,439 9,611 - 264,738 321,788	1,028,570 1,313,543 2,792,138 53,699 9,611 6 282,527 345,843	1,057,664 1,111,191 2,618,880 40,177 8,611 11 273,566 322,365
Current liabilities Trade and other payables Accrued mark-up on running finance Running finance under mark-up arrangements Current portion of liabilities against assets subject to finance lease Taxation - net Unclaimed dividend	28 29 24	695,581 6,736 - 17,721 104,971 10,675 835,684	621,077 347 - 18,474 72,166 7,732 719,796	1,121,197 136 - 13,659 - 4,853 1,139,845
Total liabilities Contingencies and commitments Total equity and liabilities	30	1,157,472 5,825,353	1,065,639 3,857,777	1,462,210 4,081,090

The annexed notes from 1 to 50 form an integral part of these financial statements.

**Ahmed Kuli Khan Khattak** Chief Executive Officer

**Syed Haroon Rashid** Director

**Muhammad Umair** 

Chief Financial Officer

# STATEMENT OF PROFIT OR LOSS ACCOUNT & OTHER COMPREHENSIVE INCOME

FOR THE YEAR ENDED JUNE 30, 2018

	Note	2018	2017 s in '000
	Note	Hupees	3 111 000
Revenue	31	2,218,734	4,858,178
Cost of sales	32	(1,785,430)	(3,927,183)
Gross profit		433,304	930,995
Distribution cost	33	(53,669)	(39,842)
Administrative expenses	34	(213,207)	(201,836)
Other income	35	1,130,227	114,320
Other expenses	36	(21,677)	(54,889)
Profit from operations		1,274,978	748,748
Finance cost	37	(22,782)	(8,139)
Profit before taxation		1,252,196	740,609
Taxation	38	(214,675)	(330,649)
Profit after taxation		1,037,521	409,960
Other comprehensive income			
Items that will not be reclassified to profit or loss			
Re-measurement of staff retirement benefit obligation		(4,200)	(16,698)
Impact of deferred tax		1,218	5,009
Other comprehensive loss for the year - net of tax		(2,982)	(11,689)
Effect of change in tax rates on balance			
of revaluation of fixed assets		11,898	
Other comprehensive income / (loss) for the year - net of tax		8,916	(11,689)
Total comprehensive income for the year		1,046,437	398,271
			Restated
		Rup	ees
Earnings per share - basic and diluted	39	23.02	9.10

The annexed notes from 1 to 50 form an integral part of these financial statements.

Ahmed Kuli Khan Khattak Chief Executive Officer Syed Haroon Rashid
Director

Muhammad Umair Chief Financial Officer

# **STATEMENT OF CASH FLOWS** FOR THE YEAR ENDED JUNE 30, 2018

	2018 Rupees	2017 in '000
CASH FLOWS FROM OPERATING ACTIVITIES		
Profit before taxation	1,252,196	740,609
Adjustments for non-cash charges and other items:		
Depreciation and amortisation	108,478	95,191
Provision for gratuity and compensated absences	8,120	8,654
Interest income	(67,480)	(43,765)
Dividend income	(77,493)	(51,662)
Loss / (gain) on disposal of property, plant and equipment	293	(3,692)
Gain on disposal of non current assets for sale	(36,802)	-
Gain on disposal of investment in an associated company	(925,506)	-
Unrealised gain on investments	(928)	-
Amortization of gain on sale and lease back		
of fixed assets	(6)	(5)
Finance cost	20,361	6,216
Exchange loss - net	1,226	
Operating profit before working capital changes	282,459	751,546
(Increase) / decrease in current assets:		
Stores, spares and loose tools	(5,293)	(18,426)
Stock-in-trade	(460,633)	326,999
Trade debts	(79,449)	7,244
Loans and advances	(22,417)	1,343
Deposit and prepayments	5,365	1,692
Other receivables	(46,523)	68,049
	(608,950)	386,901
Increase / (decrease) in trade and other payables  Cash (used in) / generated from operations	74,385 (252,106)	(446,509)
Gratuity and compensated absences paid	(13,427)	691,938 (78,963)
Long term loans - net	2,574	(108)
Long term deposits - net	2,374	1,000
Finance cost paid	(13,972)	(6,005)
Taxes paid	(186,543)	(162,395)
Net cash (used in) / generated from operating activities	(463,474)	445,467
CASH FLOWS FROM INVESTING ACTIVITIES	(100,111)	,
	(040,040)	(004.000)
Fixed capital expenditure	(246,613)	(334,082)
Intangible assets Proceeds from disposal of property, plant and equipment	(2,980)	5,986
Proceeds from disposal of investment in an Associated Company	177,914 945,230	5,960
Interest income received	57,394	42,744
Due from Subsidiary Company - net	(453,854)	165,304
Short term investment - net	(100,000)	100,004
Long term deposits - net	(981)	(1,779)
Dividend received	77,493	51,662
Net cash generated from / (used in) investing activities	453,603	(70,165)
	455,005	(70,103)
CASH FLOWS FROM FINANCING ACTIVITIES	(22.100)	(14 100)
Lease finances - net	(22,108)	(14,186) (222,134)
Dividend paid Subscription money against right issue	(222,070) 1,054,319	(222, 134)
Net cash generated from / (used in) financing activities	810,141	(236,320)
Net increase in cash and cash equivalents	800,270	138,982
Cash and cash equivalents at beginning of the year	514,390	375,408
Cash and cash equivalents at beginning of the year	1,314,660	514,390
		2,000

The annexed notes from 1 to 50 form an integral part of these financial statements.

**Ahmed Kuli Khan Khattak** Chief Executive Officer

**Syed Haroon Rashid** Director

**Muhammad Umair** Chief Financial Officer

# **STATEMENT OF CHANGES IN EQUITY** FOR THE YEAR ENDED JUNE 30, 2018

	Share capital	Subscript- ion money against right issue	Share Premium	Unappropriated profit	Surplus on revaluation of fixed assets	Total
			Rupees	s in '000		
Balance as at July 1, 2016 - as						
previously stated	450,025	-	40,000	1,111,191	-	1,601,216
Effect of restatement - note 6	-	-	-	-	1,017,664	1,017,664
Balance as at July 1, 2016 - as restated	450,025	-	40,000	1,111,191	1,017,664	2,618,880
Transactions with owners,						
recognised directly in equity						
Final dividend for the year ended June 30,						
2016 at the rate of Rs.5.00 per share	-	-	-	(225,013)	-	(225,013)
Total comprehensive income for						
the year ended June 30, 2017						
Profit for the year	-	-	-	409,960	-	409,960
Other comprehensive loss	-	-	-	(11,689)	-	(11,689)
·	-		-	398,271		398,271
Transfer from surplus on revaluation of						
fixed assets on account of incremental						
depreciation - net of deferred tax	-	-	-	29,094	(29,094)	-
Balance as at June 30, 2017 - as restated	450,025	-	40,000	1,313,543	988,570	2,792,138
Transaction with owners,						
recognised directly in equity						
Final dividend for the year ended June 30,						
2017 at the rate of Rs.5.00 per share	-	-	-	(225,013)	-	(225,013)
Total comprehensive income for						
the year ended June 30, 2018						
Profit for the year	-	-	-	1,037,521	-	1,037,521
Other comprehensive (loss) / income	-	-	-	(2,982)	11,898	8,916
	-	-	-	1,034,539	11,898	1,046,437
Transfer from surplus on revaluation of						
fixed assets on account of incremental						
depreciation - net of deferred tax	-		-	28,227	(28,227)	
Gross subscription money received	-	1,068,306	-	-	-	1,068,306
Issuance cost	-	(13,987)	-	-	-	(13,987)
	-	1,054,319	-			1,054,319
Balance as at June 30, 2018	450,025	1,054,319	40,000	2,151,296	972,241	4,667,881

The annexed notes from 1 to 50 form an integral part of these financial statements.

**Ahmed Kuli Khan Khattak** Chief Executive Officer

**Syed Haroon Rashid** Director

**Muhammad Umair** Chief Financial Officer

# FOR THE YEAR ENDED JUNE 30, 2018

# 1. THE COMPANY AND ITS OPERATIONS

Ghandhara Nissan Limited (the Company) was incorporated on August 8, 1981 in Pakistan as a private limited company and subsequently converted into a public limited company on May 24, 1992. The Company is a subsidiary of Bibojee Services (Private) Limited. The registered office of the Company is situated at F-3, Hub Chowki Road, S.I.T.E., Karachi. Its manufacturing facilities are located at Port Qasim, Karachi and regional offices in Lahore and Rawalpindi. The Company's shares are listed on Pakistan Stock Exchange Limited.

The principal business of the Company is assembly / progressive manufacturing of vehicles including JAC Trucks, import and sale of Nissan, Dongfeng and Renault vehicles in Completely Built-up condition and assembly of other vehicles under contract agreement.

# 2. SUMMARY OF SIGNIFICANT TRANSACTIONS AND EVENTS

# 2.1 Disposal of 1.1 million shares of an Associated Company

During the year, the Company has disposed-off 1.1 million shares of Ghandhara Industries Limited - an associated company for the purpose of expansion of car plant. Refer note 9.1 for detailed information.

#### 2.2 Subscription money against right issue

During the year, the Board of Directors in their meeting held on April 24, 2018 approved issue of 12,000,000 right shares of Rs.100 each (including premium of Rs.90 per right share) in proportion of 26.67 shares for every 100 shares held as at May 15, 2018. At June 30, 2018, the Company received 1,068.31 million against the above right issue in a seperate bank account maintained with Summit Bank Limited (Refer note 21).

#### 2.3 Introduction of JAC trucks

The Company initially started import and marketing of JAC trucks in CBU condition. It was followed by local assembly of JAC units in CKD condition. The sales from JAC trucks constitute 33.7% of sales. The JAC trucks constitutes 53.40% of stock-in-trade.

# 2.4 Companies Act, 2017

Due to applicability of the Companies Act, 2017, the amounts reported for equity for the previous years have been restated. Refer note 6 for detailed information.

**2.5** For details on performance review of the Company, refer Directors' Report.

#### 3. BASIS OF PREPARATION

# 3.1 Statement of compliance

These financial statements have been prepared in accordance with the accounting and reporting standards as applicable in Pakistan. The accounting and reporting standards applicable in Pakistan comprise:

- International Financial Reporting Standards (IFRS) issued by the International Accounting Standards Board (IASB) as notified under the Companies Act, 2017;
- Islamic Financial Accounting Standards (IFAS) issued by the Institute of Chartered Accountants of Pakistan as notified under the Companies Act, 2017; and
- Provision of and directives issued under the Companies Act, 2017.

Where provision of and directives issued under the Companies Act, 2017 differ from the IFRS, the provision of and directives issued under the Companies Act, 2017 have been followed.

# FOR THE YEAR ENDED JUNE 30, 2018

# 3.2 Functional and presentation currency

These financial statements are presented in Pakistan Rupees which is the functional currency of the Company and figures are rounded off to the nearest thousand of rupees unless otherwise specified.

# 3.3 Changes in accounting standards and interpretations

# 3.3.1 Standards and amendments to approved accounting standards effective in current year

New and amended standards mandatory for the first time for the financial year beginning July 1, 2017:

- (a) Amendments to IAS 7, 'Statement of cash flows' are applicable for annual periods beginning on or after January 1, 2017. The amendment requires disclosures that enable users of financial statements to evaluate changes in liabilities arising from financing activities, including both changes arising from cash flow and non-cash changes.
- (b) Amendment to IAS 12, 'Income taxes' is applicable on annual periods beginning on or after January 1, 2017. The amendment clarifies deferred tax treatment for debt instrument and also addresses questions regarding determination of future taxable profit for the recognition test of deferred tax.
- (c) The Companies Act, 2017, promulgated last year, is applicable on the presentation of the financial statements for the current year. The Companies Act, 2017 has also revised the 4th Schedule to the Companies Ordinance, 1984 and brought changes in the presentation and disclosures of financial statement of the listed companies. These changes are applicable on the financial statements for the year ended June 30, 2018.

The other new standards, amendments to approved accounting standards and interpretations that are mandatory for the financial year beginning on July 1, 2017 are considered not to be relevant or to have any significant effect on the Company's financial reporting and operations.

# 3.3.2 Standards, amendments to approved accounting standards and interpretations that are not yet effective and have not been early adopted by the Company

The following new standards and amendments to approved accounting standards are not effective for the financial year beginning on July 1, 2017 and have not been early adopted by the Company:

- (a) IFRS 9, 'Financial instruments' is applicable in Pakistan on accounting periods beginning on or after July 1, 2018. IASB has published the complete version of IFRS 9, 'Financial instruments', which replaces the guidance in IAS 39. This final version includes requirements on the classification and measurement of financial assets and liabilities; it also includes an expected credit losses model that replaces the incurred loss impairment model currently being used. The standard not likely to have material impact on the Company's financial statements.
- (b) IFRS 15, 'Revenue from contracts with customers' is applicable in Pakistan on accounting periods beginning on or after July 1, 2018. The IASB has issued a new standard for the recognition of revenue. This will replace IAS 18 which covers contracts for goods and services and IAS 11 which covers construction contracts. The new standard is based on the principle that revenue is recognised when control of a good or service transfers to a customer so the notion of control replaces the existing notion of risks and rewards. The standard permits a modified retrospective approach for the adoption. Under this approach entities will recognise transitional adjustments in retained earnings on the date of initial application (e.g. July 1, 2018), i.e. without restating the comparative period. They will only need to apply the new rules to contracts that are not completed as of the date of initial application. The Company has yet to assess the full impact of this standard on its financial statements.
- (c) Amendment to IAS 12 'Income taxes' as part of annual improvement 2015-2017 cycle is applicable on accounting periods beginning on or after January 1, 2019. The amendment clarifies that all income tax consequences of dividends (including payments on financial instruments classified as equity) are recognised consistently with the transactions that generated the distributable profits i.e. in profit or loss, other comprehensive income or equity. The amendment is not likely to have material impact on the Company's financial statements.

FOR THE YEAR ENDED JUNE 30, 2018

- (d) Amendments to IAS 23 'Borrowing Costs' as part of annual improvement 2015-2017 cycle is applicable on accounting periods beginning on or after January 1, 2019. The amendments clarify that the general borrowings pool used to calculate eligible borrowing costs excludes only borrowings that specifically finance qualifying assets that are still under development or construction. Borrowings that were intended to specifically finance qualifying assets that are now ready for their intended use or sale or any non qualifying assets are included in that general pool. This amendment will be applied prospectively to borrowing costs incurred on or after the date an entity adopts the amendments. The amendments are not likely to have material impact on the Company's financial statements.
- (e) IFRIC 22 'Foreign Currency Transactions and Advance Consideration' is applicable for annual periods beginning on or after January 1, 2018. The interpretation clarifies which date should be used for translation when a foreign currency transaction involves an advance payment or receipt. The related item is translated using the exchange rate on the date that the advance foreign currency was paid or received and the prepayment or deferred income recognised. The interpretation is not expected to have a material impact on the Company's financial statements.
- (f) IFRIC 23 'Uncertainty over Income Tax Treatment' is applicable for annual periods beginning on or after January 1, 2019. The interpretation clarifies the accounting for income tax when there is uncertainty over income tax treatment under IAS12. The interpretation requires the uncertainty over tax treatment be reflected in the measurement of current and deferred tax. The interpretation is not expected to have a material impact on the Company's financial statements.

There are a number of other standards, amendments and interpretations to the published standards that are not yet effective and are also not relevant to the Company and, therefore, have not been presented here.

# 4. BASIS OF MEASUREMENT

- 4.1 These financial statements have been prepared under the historical cost convention, except for certain classes of property, plant and equipment which have been included at revalued amounts and provision for gratuity which is carried at present value of defined benefit obligation net of fair value of plan assets.
- 4.2 The preparation of financial statements in conformity with approved accounting standards requires management to make judgments, estimates and assumptions that affect the application of accounting policies and the reported amounts of assets, liabilities, income and expenses. Actual results may differ from these estimates.

Estimates and underlying assumptions are reviewed on an on-going basis. Revisions to accounting estimates are recognised in the period in which the estimate is revised and in any future periods affected.

The areas where various assumptions and estimates are significant to the Company's financial statements or where judgment was exercised in application of accounting policies are as follows:

- (i) Estimate of useful lives and residual values of property, plant & equipment and intangible assets (notes 5.1 and 5.2)
- (ii) Stock-in-trade (note 5.6)
- (iii) Provision for staff benefits (note 5.11)
- (iv) Provision for warranty (note 5.13)
- (v) Provision for taxation (note 5.15)

#### 5. SIGNIFICANT ACCOUNTING POLICIES

The principal accounting policies applied in the preparation of these financial statements are set out below. These polices have been consistently applied to all the years presented, unless otherwise stated.

# FOR THE YEAR ENDED JUNE 30, 2018

# 5.1 Property, plant and equipment

## 5.1.1 Operating fixed assets

#### **Owned assets**

Operating fixed assets except for freehold land, building on freehold land and plant & machinery are stated at cost less accumulated depreciation and impairment loss, if any. Freehold land is stated at revalued amount and building on freehold land and plant & machinery are stated at revalued amounts less accumulated depreciation. Cost includes expenditure that is directly attributable to the acquisition of the asset.

### Subsequent cost

Subsequent cost are included in the asset's carrying amount or recognised as a separate asset, as appropriate, only when it is probable that future economic benefits associated with the item will flow to the entity and its cost can be reliably measured. Cost incurred to replace a component of an item of operating fixed assets is capitalised and the asset so replaced is retired from use. Normal repairs and maintenance are charged to the profit or loss during the period in which they are incurred.

#### **Depreciation**

Depreciation on all items of operating fixed assets other than freehold land is charged to profit or loss applying the reducing balance method at the rates stated in note 7.1. Depreciation on additions to operating fixed assets is charged from the month in which an asset is acquired or capitalised while no depreciation is charged for the month in which the asset is disposed-off.

The depreciation method and useful lives of items of operating fixed assets are reviewed periodically and altered if circumstances or expectations have changed significantly. Any change is accounted for as a change in accounting estimate by changing depreciation charge for the current and future periods.

### **Disposal**

Gains or losses on disposal or retirement of fixed assets are determined as the difference between the sale proceeds and the carrying amounts of assets and are included in the profit or loss.

#### **Revaluation of assets**

Revaluation is carried out with sufficient regularity to ensure that the carrying amount of assets does not differ materially from the fair value. Any Surplus on revaluation of fixed assets is recognised in other comprehensive income and presented as a separate component of equity as "Surplus on revaluation of fixed assets", except to the extent that it reverses a revaluation decrease for the same asset previously recognised in profit or loss, in which case the increase is credited to profit or loss to the extent of the decrease previously charged. Any decrease in carrying amount arising on the revaluation of operating fixed assets is charged to profit or loss to the extent that it exceeds the balance, if any, held in the revaluation surplus on operating fixed assets relating to a previous revaluation of that asset. The revaluation reserve is not available for distribution to the Company's shareholders.

#### Leased assets

Fixed assets acquired by way of finance lease are stated at an amount equal to the lower of its fair value and present value of the minimum lease payments at inception of the lease less accumulated depreciation and impairment losses, if any.

#### **Impairment**

The Company assesses at each reporting date whether there is any indication that operating fixed assets may be impaired. If such indication exists, the carrying amounts of such assets are reviewed to assess whether they are recorded in excess of their recoverable amount. Where carrying values exceed the respective recoverable amount, assets are written down to their recoverable amounts and the resulting impairment loss is taken to profit or loss except for impairment loss on revalued assets, which is adjusted against related revaluation surplus to the extent that the impairment loss does not exceed the surplus on revaluation of that asset.

FOR THE YEAR ENDED JUNE 30, 2018

# 5.1.2 Capital work-in-progress

Capital work-in-progress is stated at cost less identified impairment loss, if any. All expenditure connected with specific assets incurred during installation and construction period are carried under capital work-in-progress. These are transferred to specific assets as and when assets are available for use.

#### 5.2 Intangible assets

Intangible assets are stated at cost less accumulated amortisation and impairment loss, if any.

Cost associated with developing or maintaining computer software programs are recognised as an expense as incurred. Costs that are directly associated with identifiable and unique software products controlled by the Company and will probably generate economic benefits exceeding costs beyond one year, are recognised as intangible assets. Direct costs include staff cost, costs of the software development team and an appropriate portion of relevant overheads.

# Subsequent expenditure

Expenditure which enhance or extend the performance of computer software programs beyond their original specifications are recognised as capital improvement and added to the original cost of the software.

#### **Amortisation**

Intangible assets are amortised using the reducing balance method at the rate stated in note 8.

#### 5.3 Non current assets held for sale

Non current assets are classified as assets held for sale when their carrying amount is to be recovered principally through a sale transaction rather than continuing use and sale is considered highly probable. They are stated at the lower of carrying amount and fair value less cost to sell.

#### 5.4 Investments

#### 5.4.1 Investments in Subsidiary and Associated Company

Investments in Subsidiary and Associated Company are carried at cost less impairment, if any. Impairment losses are recognised as an expense. At each reporting date, the Company reviews the carrying amounts of investments and its recoverability to determine whether there is an indication that such investments have suffered an impairment loss. If any such indication exists, the carrying amount of the investments is adjusted to the extent of impairment loss which is recognised as an expense in profit or loss.

#### 5.4.2 Held to maturity

Held to maturity investments are non derivative financial assets with fixed or determinable payments and fixed maturity with a positive intention and ability to hold to maturity. They are included in non-current assets unless the investment matures or management intends to dispose-off it within 12 months of the end of the reporting date.

Subsequent to initial recognition held to maturity investments are carried at amortised cost using the effective interest method. Interest on held to maturity investments is calculated using the effective interest method and is recognised in the profit or loss.

#### 5.4.3 Available for sale

Investments which are intended to be held for an undefined period of time but may be sold in response to the need for liquidity or changes in interest rates are classified as available for sale.

Subsequent to initial recognition at cost, these are re-measured at fair value, with any resultant gain or loss being recognised in other comprehensive income. Gains or losses on available for sale investments are recognised in other comprehensive income until the investments are sold or disposed-off, or until the investments are determined to be impaired, at that time cumulative gain or loss previously reported in other comprehensive income is included in current period's profit or loss.

# FOR THE YEAR ENDED JUNE 30, 2018

# 5.5 Stores, spares and loose tools

Stores, spares and loose tools are stated at the cost which is based on weighted average cost less provision for obsolescence, if any. Items in transit are stated at cost comprising of invoice value plus other charges thereon accumulated upto the reporting date.

#### 5.6 Stock-in-trade

These are valued at lower of cost and net realisable value. The cost of various classes of stock-in-trade is determined as follows:

Stock category	Valuation method
Complete Knock Down Kits (CKD)	Specific cost identification
Complete Built-up Units (CBU)	Specific cost identification
Local raw materials	At cost on weighted average basis.
Work-in-process and finished goods	At cost which comprises of raw materials, import incidentals, direct labour and appropriate portion of manufacturing overheads.
Stock-in-transit	At invoice price plus all charges paid thereon upto the reporting date.

Net realisable value signifies the estimated selling price in the ordinary course of business less costs necessary to be incurred in order to make the sale.

#### 5.7 Trade debts and other receivables

Trade debts are initially recognised at original invoice amount which is the fair value of consideration to be received in future and subsequently carried at cost less provision for doubtful debts, if any. Carrying amounts of trade and other receivables are assessed at each reporting date and a provision is made for doubtful receivables when collection of the amount is no longer probable. Debts considered irrecoverable are written-off.

#### 5.8 Loans and receivables

Loans and receivables are non-derivative financial assets with fixed or determinable payments that are not quoted in an active market. They are included in current assets, except for maturities outstanding for more than 12 months as at the reporting date, in which case, they are classified as non-current assets.

# 5.9 Cash and cash equivalents

Cash and cash equivalents are carried in the statement of financial position at cost. For the purpose of statement of cash flows, cash and cash equivalents include deposits held at call with banks and other short term highly liquid investments with original maturities of three months or less.

# 5.10 Mark-up bearing loans and borrowings

Mark-up bearing loans and borrowings are recorded at the proceeds received. Finance charges are accounted for on accrual basis.

FOR THE YEAR ENDED JUNE 30, 2018

#### 5.11 Staff benefits

# 5.11.1 Defined benefit plan

The Company operates funded gratuity scheme which defines the amount of benefit that an employee will receive on retirement subject to minimum qualifying period of service under the scheme. The amount of retirement benefit is usually dependent on one or more factors such as age, years of service and salary. Provision for gratuity is made annually to cover obligation under the scheme in accordance with the actuarial recommendations. Latest actuarial valuation was conducted on June 30, 2018 on the basis of the projected unit credit method by an independent Actuary. The liability recognised in the statement of financial position in respect of defined benefit plan is the present value of the defined benefit obligation at the end of the reporting period less the fair value of plan assets.

The amount arising as a result of re-measurement is recognised in the statement of financial position immediately, with a charge or credit to other comprehensive income in the periods in which they occur. Past-service cost, if any, are recognised immediately in income.

# 5.11.2 Defined contribution plan

The Company operates defined contribution plan (i.e. recognised provident fund scheme) for all its permanent employees. The Company and the employees make equal monthly contributions to the fund at the rate of 8.33% of the basic salary and cost of living allowance. The assets of the fund are held separately under the control of trustees.

# 5.12 Trade and other payables

Trade and other payables are stated at their cost which is the fair value of the consideration to be paid in future for goods and services, whether or not billed to the Company.

#### 5.13 Warranty obligations

The Company recognises the estimated liability, on an accrual basis, to repair parts of trucks under warranty at the reporting date, and recognises the estimated product warranty costs in profit or loss when the sale is recognised.

#### 5.14 Research and development cost

Research and development cost is charged in the year in which it is incurred. Development costs previously charged to income are not recognised as an asset in the subsequent period.

# 5.15 Taxation

Income tax expense represents the sum of current tax payable, adjustments, if any, to provision for tax made in previous years arising from assessments framed during the year for such years and deferred tax.

#### Current

Provision of current tax is based on the taxable income for the year determined in accordance with the prevailing law for taxation of income. The charge for current tax is calculated using prevailing tax rates or tax rates expected to apply to the profit for the year, if enacted.

### **Deferred**

Deferred tax is accounted for using the balance sheet liability method in respect of all temporary differences arising from differences between the carrying amounts of assets and liabilities in the financial statements and the corresponding tax base used in the computation of the taxable profit.

Deferred tax liabilities are generally recognised for all taxable temporary differences and deferred tax assets are recognised to the extent that it is probable that taxable profit shall be available against which the deductible temporary differences, unused tax losses and tax credits can be utilised.

# FOR THE YEAR ENDED JUNE 30, 2018

Deferred tax is calculated at the rates that are expected to apply to the period when the differences reverse based on tax rates that have been enacted or substantively enacted by the reporting date. Deferred tax is charged or credited in the profit or loss, except in the case of items credited or charged to equity in which case it is included in equity.

#### 5.16 Financial assets and liabilities

Financial assets and financial liabilities are recognised at the time when the Company becomes a party to the contractual provisions of the instrument and derecognised when the Company loses control of contractual rights that comprise the financial assets and in the case of financial liabilities when the obligation specified in the contract is discharged, cancelled or expired. Any gain or loss on derecognition of financial assets and financial liabilities is included in the profit or loss for the year.

Financial instruments carried on the statement of financial position includes long term loans, long term deposits, due from Subsidiary Company, trade debts, loans & advances, short term deposits, accrued interest / mark-up, investments, other receivables, bank balances, liabilities against assets subject to finance lease, long term deposits, trade and other payables, accrued mark-up, running finance under mark-up arrangements. All financial assets and liabilities are initially measured at cost, which is the fair value of consideration given and received respectively. These financial assets and liabilities are subsequently measured at fair value, amortised cost or cost as the case may be. The particular recognition methods adopted are disclosed in the individual policy statements associated with each item.

# 5.17 Off-setting of financial assets and liabilities

Financial assets and liabilities are offset and the net amount reported in the statement of financial position when there is a legally enforceable right to offset the recognised amounts and there is an intention to settle on a net basis or realise the asset and settle the liability simultaneously. The legally enforceable right must not be contingent on future events and must be enforceable in the normal course of business and in the event of default, insolvency or bankruptcy of the Company or the counter party.

# 5.18 Provisions, contingent assets and contingent liabilities

Provisions are recognised when the Company has a present legal or constructive obligation as a result of past event and it is probable that an outflow of resources embodying economic benefits will be required to settle the obligation and a reliable estimate of the obligation can be made. Provisions are reviewed at each reporting date and adjusted to reflect the current best estimate.

Contingent assets are not recognised and are also not disclosed unless an inflow of economic benefits is probable and contingent liabilities are not recognised and are disclosed unless the probability of an outflow of resources embodying economic benefits is remote.

### 5.19 Revenue recognition

Revenue is recognised to the extent that it is probable that the economic benefits will flow to the Company and the amount of revenue can be measured reliably. Revenue is measured at the fair value of the consideration received or receivable and is reduced for allowances such as taxes, sales returns and commission. Revenue from different sources is recognised on the following basis:

# **Trading**

- Vehicles are treated as sold when invoiced and delivered. Commission income is recognised on the basis of shipment.
- Spare part sales are recorded on the basis of dispatches made to the customers.

#### Manufacturing

- Vehicles are treated as sold when invoiced and dispatched to customers.

#### Other

- Return on bank deposits, term deposit receipts and advance to Subsidiary Company is accounted for on accrual basis.
- Dividend income is recognised when the right to receive payment is established.

FOR THE YEAR ENDED JUNE 30, 2018

# 5.20 Borrowing cost

Borrowing costs directly attributable to the acquisition, construction or production of qualifying assets, which are assets that necessarily take a substantial period of time to get ready for their intended use are added to the cost of those assets, until such time as the assets are substantially ready for their intended use. All other borrowing costs are charged to income in the period in which they are incurred.

# 5.21 Foreign currency translation

Transactions in foreign currencies are translated into reporting currency at the rates of exchange prevailing on the date of transactions. Monetary assets and liabilities denominated in foreign currencies are translated into reporting currency equivalents using year end foreign exchange rates. Non monetary assets and liabilities are translated using exchange rate that existed when the values were determined. Exchange differences on foreign currency translations are taken to profit or loss currently.

# 5.22 Impairment loss

The carrying amounts of the Company's assets are reviewed at each reporting date to identify circumstances indicating occurrence of impairment loss or reversal of provisions for impairment losses. If any indications exist, the recoverable amounts of such assets are estimated and impairment losses or reversals of impairment losses are recognised in the profit or loss. Reversal of impairment loss is restricted to the original cost of the asset.

# 5.23 Earnings per share

The Company presents basic and diluted earnings per share (EPS) data for its ordinary shares. Basic EPS is calculated by dividing the profit or loss attributable to ordinary shareholders of the Company by the weighted average number of ordinary shares outstanding during the period.

# 5.24 Dividend and appropriation to reserves

Dividend and other appropriations to reserves are recognised in the period in which they are approved.

# 6. CHANGE IN ACCOUNTING POLICY

During the year, the Company changed its accounting policy for the surplus on revaluation of fixed assets, after enactment of the Companies Act, 2017, which has not carried forward requirement of disclosing the surplus on revaluation of fixed assets as a separate item below equity. Accordingly, in accordance with the requirements of International Accounting Standard - IAS 16, 'Property, plant and equipment', surplus on revaluation of fixed assets would now be presented within equity. The new accounting policy is explained in note 5.1.1.

The change in accounting policy has been accounted for retrospectively in accordance with the requirements of IAS 8 'Accounting policies, changes in accounting estimates and errors' and comparative figures have been restated.

The effect of the change is recognition and presentation of Rs.1,017.66 million for surplus on revaluation of fixed assets as a capital reserve i.e. separate component of equity and derecognition of surplus on revaluation of fixed assets of Rs.1,017.66 million, previously presented below equity in the statement of financial position. There is no impact of change in accounting policy on statement of profit or loss and other comprehensive income and statement of cash flows.

# NOTES TO THE FINANCIAL STATEMENTS FOR THE YEAR ENDED JUNE 30, 2018

		As	at July 1, 20	16	As	at June 30, 2	2017
		As previously stated	Effect of restatement		As previously stated	Effect of restatement	As restated
		F	Rupees in '000	0	F	Rupees in '00	00
	Impact on statement of						
	financial position						
	Surplus on revaluation of						
	fixed assets (below equity)	1,017,664	(1,017,664)	-	988,570	(988,570)	-
	Surplus on revaluation of						
	fixed assets (within equity)	-	1,017,664	1,017,664	-	988,570	988,570
	Impact on statement of						
	changes in equity						
	Surplus on revaluation of						
	leasehold land	-	1,017,664	1,017,664	-	988,570	988,570
7.	PROPERTY, PLANT AND EQUIPMENT					2018	2017
					Note	Rupees	
	Operating fixed assets				7.1	1,941,094	1,920,332
	Capital work-in-progress includes:						
	Building					120,703	50,637
	Plant and machinery					55,686	5,797
	Furniture and fixtures					2,587	-
	Vehicles					9,795	6,679
	Computers					3,600	-
					_	192,371	63,113
						2,133,465	1,983,445

# NOTES TO THE FINANCIAL STATEMENTS FOR THE YEAR ENDED JUNE 30, 2018

(162,724) 24,815

(95,175)

(813)

(498)

(353)

(137,909)

1,920,332

2,320

3,367

6,387

2,326,720 (406,388) 1,920,332

13,703 (11,383)

9,370 (6,003) **3,367** 

15,720 (9,333) **6,387** 

2,320

(6,379) 2,883 (3,496)

1,920,332 132,450

2,320

3,367 4,338

6,387

2,189,857 (343,403)

12,688 (10,597)

6,328 (5,505)

9,532 (8,980)

Total

Computers

Office equipment

equipment Other

1,846,454

2,091

823

552

1,846,454 309,256

2,091

823 3,042

552 6,188

(9,669) 7,375 (2,294)

(56) 27 (29)

							j	:	
	Freehold	Leasehold	Building	Leasehold	Plant and	Assembly	Furniture -	Vehicles	les
	(note 7.2)	(note 7.2)	land	ments	machinery	jigs	fixtures	Owned	Leased
At July 1 2016						R	Rupees in '000		
Revaluation / cost Accumulated depreciation	498,938	177,724 (19,785)	675,883 (65,898)	1 1	624,874 (123,029)	46,404 (43,369)	3,440 (2,630)	68,284 (45,512)	65,762 (18,098)
Net book value	498,938	157,939	609,985		501,845	3,035	810	22,772	47,664
Year ended June 30, 2017	400 000	167 020	300 003		E01 04E	2005	040	277.00	17 661
Additions	- 180,830	207,980			39,442	50,6	14,710	4,300	32,523
Disposals									
<ul> <li>cost</li> <li>accumulated depreciation</li> </ul>	1 1					1 1		(9,613) 7,348	
		, 	,		-		j ,	(2,265)	  -
Assets classified as held for sale									
- cost - accumulated depreciation		(162,724) 24,815		-					
		(137,909)	,		-				
Depreciation charge	•	(17,527)	(30,499)	-	(26,142)	(607)	(204)	(4,922)	(13,610)
Closing net book value	498,938	210,483	579,486		515,145	2,428	15,316	19,885	66,577
At June 30, 2017									
Revaluation / cost Accumulated depreciation	498,938	222,980 (12,497)	675,883 (96,397)		664,316 (149,171)	46,404 (43,976)	18,150 (2,834)	62,971 (43,086)	98,285 (31,708)
Net book value	498,938	210,483	579,486		515,145	2,428	15,316	19,885	66,577
Year ended June 30, 2018								Ï	
Opening net book value	498,938	210,483	579,486		515,145	2,428	15,316	19,885	66,577
Additions Disposals	1			44,751	33,740	6,341	254	11,925	15,095
- cost - accumulated depreciation					1 1			(6,379)	
			] .				j   	(3,496)	  -

	16,840	(8,798)	7,042	(4,602)	30,754		85,357	(54,603)	30,754	
		•		(1,550)	14,020		18,404	(4,384)	14,020	10
				(803)	7,966		52,745	(44,779)	7,966	
				(26,570)	522,315		698,056	(175,741)	522,315	5
				(1,305)	43,446		44,751	(1,305)	43,446	5
		•		(28,975)	550,511		675,883	(125,372)	550,511	5
				(21,048)	189,435		222,980	(33,545)	189,435	10
		•		1	498,938		498,938	•	498,938	
Transferred from lease to owned assets	- cost	<ul> <li>accumulated depreciation</li> </ul>		Depreciation charge	Closing net book value	At June 30, 2018	Revaluation / cost	Accumulated depreciation	Net book value	Depreciation rate (% per annum)

(108,192)

(962)

5,510

(2, 195)

(4,916)15,625

(7,042) (15,266) **59,364** 

(16,840) 9,798

2,452,791 (511,697)

15,555 (12,345) 3,210

13,708 (8,198)

29,874 (14,249) 15,625

96,540 (37,176)

1,941,094

5,510

59,364

Operating fixed assets

7.1

FOR THE YEAR ENDED JUNE 30, 2018

7.2 Particulars of immovable property (i.e freehold lands and leasehold lands) of the Holding Company are as follows:

Location	Total area (in acres)
Taluka & District Karachi (East)	
Naclass No. 362, Deh Joreji, Tapo Joreji.	16.00
Survey Nos. 37/6-39 and 111/2-12, Deh Khanto, Tapo Landhi.	9.11
i) Survey No.36, Deh Khanto, Tapo Landhi.	8.10
y) Survey No.112, Deh Khanto, Tapo Landhi.	4.14
District Malir Karachi.	
) Survey No. 38, Deh Khanto, Tapo Landhi .	10.00
vi) Survey Nos. 542, 543, 544 & 545, Deh Joreji, Taluka Bin Qasim.	16.00

7.3 Freehold land, buildings on freehold land and plant & machinery had previously been revalued on June 30, 1997, June 30, 1999, January 1, 2004 and June 30, 2009.

The Company as on June 30, 2014 again revalued its freehold land, buildings on freehold land, plant & machinery and assembly jigs. The revaluation exercise was carried out by independent valuer - Harvester Services (Pvt.) Ltd., (Approved valuers of Pakistan Banks' Association and Leasing Association of Pakistan) I. I. Chundrigar Road, Karachi. Freehold land was revalued on the basis of current market price whereas buildings on freehold land, plant & machinery and assembly jigs were revalued on the basis of depreciated market value (level 2).

The different levels have been defined in IFRS 13 as follows:

- Quoted prices (unadjusted) in active markets for identical assets or liabilities (level 1);
- Inputs other than quoted prices included within level 1 that are observable for the asset or liability, either directly (i.e., as prices) or indirectly (i.e., derived from prices) (level 2); and
- Inputs for the assets or liabilities that are not based on observable market data (i.e. unobservable inputs e.g. estimated future) (level 3).

The appraisal surplus arisen on latest revaluation exercise aggregating Rs.468.345 million has been incorporated in the books of the Company and at the time of latest revaluation, forced sale value of the freehold lands, building on freehold lands and plant & machinery along with jigs were Rs.374.203 million, Rs.483.892 million and Rs.372.435 million respectively.

7.4 Had the operating fixed assets been recognised under the cost model, the carrying amount of each revalued class of operating fixed assets would have been as follows:

	Rupees	s in '000
Freehold land	61,456	61,456
Buildings on freehold land	147,444	109,472
Plant and machinery	201,777	177,736
Assembly Jigs	7,834	2,262

FOR THE YEAR ENDED JUNE 30, 2018

# 7.5 The details of operating fixed assets disposed-off are as follows:

Particular of assets	Cost	Accumu- lated deprec- iation	Net book value	Sale proceeds	(Loss)/gain	Mode of disposal	Particular of buyers
		F	Rupees in '00	0			
Items having book value exceeding Rs.500,000 each Vehicles							
	1,791	452	1,339	678	(661)	Negotiation	Mr. Muhammad Noman, House # 128/9, Sector 5-E, New Karachi.
	1,791	452	1,339	670	(669)	Negotiation	Mr. Muhammad Arif, House # B-30, Sector C-1, North Karachi.
	698	158	540	655	115	Negotiation	Mrs.Sameera Usman, House # 173-C, Punjab Cooperative Housing Society, Lahore Cantt, Lahore
	4,280	1,062	3,218	2,003	(1,215)		
Items having book value upto							
Rs.500,000 each	2,099	1,821	278	1,200	922		
June 30, 2018	6,379	2,883	3,496	3,203	(293)		
June 30, 2017	9,669	7,375	2,294	5,986	3,692		

# 7.6 Depreciation charge has been allocated as follows:

		2010	2017
	Note	Rupees	in '000
Cost of goods manufactured	32.1	89,153	79,565
Administrative expenses	34	19,039	15,610
		108,192	95,175

7.7 The Company's present and future land, buildings on freehold land and plant & machinery are under mortgaged / hypothecated charged upto Rs.1,647 million (2017: Rs.1,647 million) with banks for short term finance facilities.

# 8. INTANGIBLE ASSETS

		2018	2017
	Note	Rupees	in '000
These represent computer software licenses.			
Cost			
At beginning of the year		500	500
Addition during the year		2,980	
At end of the year		3,480	500
Accumulated amortisation			
At beginning of the year		450	434
Add: charge for the year	34	286	16
At end of the year		736	450
Net book value		2,744	50
Rate of amortisation (% - per annum)		25	25

# FOR THE YEAR ENDED JUNE 30, 2018

# 9. LONG TERM INVESTMENTS

		2018	2017
	Note	Rupee	s in '000
Subsidiary Company - at cost			
Ghandhara DF (Private) Limited			
14,999,500 (2017: 14,999,500) ordinary shares of			
Rs.10 each		149,995	149,995
Equity held: 99.99% (2017: 99.99%)			
Break-up value per share on the basis of latest			
financial statements is Rs.35.80 (2017:Rs.24.05)			
Associated Company - at cost			
Ghandhara Industries Limited			
4,066,168 (2017: 5,166,168) ordinary shares of			
Rs.10 each	9.1	72,911	92,635
Equity held: 19.09% (2017: 24.25%)			
Fair value: Rs.2,873 million (2017: Rs.3,358 million)			
Others - available for sale			
Automotive Testing & Training Center			
(Private) Limited			
187,500 (2017: 187,500) ordinary shares of			
Rs.10 each - cost		1,875	1,875
Provision for impairment		(1,875)	(1,875)
		222,906	242,630
Movement in investment of Ghandhara Industries Limited			
movement in investment of analitatata industries Elimited		20	18
		Number of	
ALL STATES		Shares	<b>'000</b>
At beginning of the year		5,166,168	92,635
Disposal during the year		(1,100,000)	(19,724)

**9.1.1** The above disposal was made after the requisite approval of Board of Directors on April 9, 2018 and resultantly the Company earned gain of Rs.925.51 million from this transaction (Refer note 36).

# 10. LONG TERM LOANS - Unsecured,

At end of the year

9.1

considered good and interest free

	Note	Rupees	2017 in '000
Loans to employees Related parties - Key Management Personnel Other employees	10.1 & 10.2 10.1	2,730 9,667 12,397	3,417 10,656 14,073
Less: amounts recoverable within one year and grouped under current assets		12,337	14,073
Related parties - Key Management Personnel Other employees	16	1,841 3,584 5,425 6,972	1,243 3,284 4,527 9,546

4,066,168

72,911

# FOR THE YEAR ENDED JUNE 30, 2018

- 10.1 These represent interest free loans provided to employees of the Company as per terms of employment for various purposes. These loans are repayable on monthly instalments, which varies from case to case.
- The maximum aggregate amount outstanding at the end of any month during the year ended June 30, 2018 from Key Management Personnel aggregated to Rs.3.537 million (2017: Rs.4.136 million).
- 11. LONG TERM DEPOSITS Unsecured,

considered good and interest free

---- Rupees in '000 ----Deposits held with / against: Central Depository Company of Pakistan Limited 25 25 Lease facilities 12,912 13,893 Utilities 6,219 6,219 Others 110 110 20,247 19,266

2018

2017

- 12. DUE FROM SUBSIDIARY COMPANY Unsecured and interest bearing
- 12.1 The Company has an aggregate cash limit of Rs.800 million that can be provided as loan to Ghandhara DF (Private) Limited (Subsidiary company) for its working capital requirements. This advance is unsecured and has been granted for a period of three years. It carries mark-up at rate of six months KIBOR+3.00% and is receivable on quarterly basis.
- 12.2 The maximum aggregate amount of loan at the end of any month during the year was Rs.798.086 million (2017: Rs.521.944 million).
- 13. STORES, SPARES AND LOOSE TOOLS

		2018	2017
		Rupees	in '000
	Stores	90,752	86,288
	Spares and loose tools	1,015	186
		91,767	86,474
14.	STOCK-IN-TRADE		
	Raw materials		
	In hand	234,123	21,404
	less: provision for obsolete / slow moving stock	(15,000)	(15,000)
		219,123	6,404
	In transit	33,509	-
		252,632	6,404
	Finished goods		
	In hand		
	CBU - trucks and cars	163,130	94,897
	CKD - trucks	118,444	75,862
	Spare parts	6,295	41,471
	Held with third parties		
	CBU - trucks	6,743	771
	CKD - trucks	83,940	-
	In transit		
	CBU - trucks	107,139	58,285
		485,691	271,286
		738,323	277,690

The present and future stock-in-trade, trade debts and receivables aggregating Rs.3,100.34 million (2017: Rs.3,114.7 million) are under pledge / joint hypothecation charge with banks against short term finances and running finances (Refer note 29).

# FOR THE YEAR ENDED JUNE 30, 2018

15. TRADE DEBTS - Unsecured

	Considered goods	Note	2018 Rupees	2017 in '000
	Vehicles and assembly charges Spare parts	15.1	251,692 8,845 260,537	178,726 2,362 181,088
15.1	Trade debts include the following amounts due from related parties:			
	Ghandhara DF (Private) Limited Ghandhara Industries Limited		18,201 90,798	16,632 28,578
			108,999	45,210

**15.2** The ageing of the trade debts receivable from related parties as at the reporting date is as follows:

2018 2017 --- Rupees in '000 ---108,999 45,210

Up to 3 months

15.3 The maximum aggregate amount of trade receivable from related parties at the end of any month during the year was Rs.193.454 million (2017: Rs.150.697 million).

16. LOANS AND ADVANCES - Unsecured,

considered good and interest free

Note Note	2018 Rupees	2017 s in '000
Current portion of long term loans Loans to:  10	5,425	4,527
Related party- Key Management Personnel 16.1 & 16 Other employees 16.1	.2 147	466 441 907
Advances to / against: Related party- Key Management Personnel Other employees Suppliers, contractors and others  16.3	148 4,771 61,498 66,417	34 2,655 41,487 44,176
Letters of credit	201 72,190	163 49,773

- These represent interest free general loans and special loans provided to employees in accordance with Company's policy and have maturities upto twelve months.
- The maximum aggregate amount outstanding at the end of any month during the year ended June 30, 2018 from Key Management Personnel aggregated to Rs.0.400 million (2017: Rs.0.800 million).
- 16.3 Includes Rs.0.266 million (2017: Rs.0.221 million) advanced to The General Tyre and Rubber Company of Pakistan Limited an Associated Company for purchase of tyres.

# FOR THE YEAR ENDED JUNE 30, 2018

# 17. DEPOSITS AND PREPAYMENTS

	2018 Rupees	2017 in '000
Deposits - considered good and interest free	3,082	4,241
Prepaid		
- rent [Bibojee Services (Private) Limited -		
the Holding Company]	590	708
- others	3,306	5,733
	3,896	6,441
Current account balances with statutory authorities	4,282	5,943
	11,260	16,625

# **18. INVESTMENTS** - at fair value through profit or loss

As at June 30, 2018, the Company has 11,645,239.4261 (2017: Nil) units of BMA Chundrigar Road Savings Fund having market value of Rs.100.928 million.

#### 19. OTHER RECEIVABLES

Considered good and interest free

Note	2018 Rupees	2017 in '000
Due from Subsidiary Company 19.1	1,760	864
Sales tax refundable / adjustable	53,411	-
Bank guarantee margin	21	7,574
Letters of credit margin	-	4,429
Security deposits and earnest money - interest free	8,656	4,693
Others	757	522
	64,605	18,082

19.1 This represents commission accrued on corporate guarantees given to the commercial banks by the Company against banking facilities utilised by the Subsidiary Company.

# 20. ACCRUED INTEREST / MARK-UP

		Note	2018 Rupees	2017 in '000
	Interest / mark-up accrued on: - long term advance to Subsidiary Company - term deposits receipts		17,735 20 17,755	7,528 141 7,669
21.	BANK BALANCES			
	Cash at banks on: - current accounts - deposit accounts - term deposits receipts - right subscription account	21.1 21.2	204,750 10,517 34,999 1,068,306 1,318,572	202,785 10,517 305,000 - 518,302
	Provision for doubtful bank balance	21.3	(3,912) 1,314,660	(3,912)

- **21.1** These, during the year, carry mark-up upto 5.50% (2017: 5.50%) per annum.
- Term deposit receipts (TDRs) have maturity days ranging from seven to thirty days from respective dates of acquisition. These TDRs carry mark-up at rates ranging from 5.0% to 6.2% (2017: 5.50% to 6.00%) per annum.

# FOR THE YEAR ENDED JUNE 30, 2018

21.3 This represents provision made against bank balance held with Indus Bank Limited whose operations were ceased by the State Bank of Pakistan and is under liquidation. The above balance is net of Rs.42.586 million deposited in the deposit account and margin account against four letters of credit due in May and June 2000. Despite full payments and several reminders, the payment of above letters of credit has not been made to the supplier of goods. The Company considers that it has discharged its obligation against the said letters of credit.

#### 22. SHARE CAPITAL

**2018** 2017 --- Rupees in '000 ---

# 22.1 Authorized capital

80,000,000 (2017: 80,000,000) ordinary shares of Rs.10 each

**800,000** 800,000

# 22.2 Issued, subscribed and paid-up capital

_	018 - No. of	2017 <b>shares</b>		2018 Rupees	2017 <b>in</b> ' <b>000</b>
14,8	800,000	14,800,000	Ordinary shares of Rs.10 each fully paid in cash	148,000	148,000
2	200,000	200,000	Ordinary shares of Rs.10 each issued as fully paid bonus shares	2,000	2,000
30,0	02,500	30,002,500	Ordinary shares of Rs.10 each issued for acquisition	300,025	300,025
45,0	02,500	45,002,500	•	450,025	450,025

22.3 At June 30, 2018, Bibojee Services (Private) Limited (the Holding Company) held 25,343,817 (June 30, 2017: 28,046,417) ordinary shares of the Company.

# 23. SURPLUS ON REVALUATION OF FIXED ASSETS - Net

Balance at beginning of the year
Transferred to unappropriated profit on
account of incremental depreciation for the year

Less: related deferred tax of:

- opening balance
- incremental depreciation for the year
- effect of change in tax rate
- closing balance

Balance at end of the year

Rupees i 1,226,546	<b>n '000</b> 1,268,109
1,226,546	1,268,109
(39,478)	(41,563)
1,187,068	1,226,546
237,976	250,445
(11,251)	(12,469)
(11,898)	-
214,827	237,976
972,241	988,570

**2018** 2017

# 24. LIABILITIES AGAINST ASSETS SUBJECT TO FINANCE LEASE - Secured

Balance at beginning of the year Assets acquired during the year Repaid / adjusted during the year

Current portion grouped under current liabilities

Balance at end of the year

72,173	53,836
14,486	33,502
(21,499)	(15,165)
65,160	72,173
(17,721)	(18,474)
47,439	53,699

FOR THE YEAR ENDED JUNE 30, 2018

These represent vehicles acquired under finance lease / diminishing musharakah arrangements from various financial institutions. Rentals are payable on monthly basis. These finance facilities, during the year, were subject to finance cost at the rates ranged from 7.47% to 17.50% (2017: 7.93% to 17.50%) per annum. These facilities are secured against title of the leased vehicles in the name of lessor. The Company intends to exercise its option to purchase the leased vehicles upon completion of the lease terms.

The future minimum lease payments to which the Company is committed under the agreements will be due as follows:

Particulars	Upto one year	From one to five years	2018 upees in '000	Upto one year	From one to five years	2017
Minimum lease payments Finance cost allocated to	21,464	50,940	72,404	22,929	58,827	81,756
future periods  Present value of minimum	(3,743)	(3,501)	(7,244)	(4,455)	(5,128)	(9,583)
lease payments	17,721	47,439	65,160	18,474	53,699	72,173

25. LONG TERM DEPOSITS - Interest free

		2018	2017
	Note	Rupees in '000	
Dealers' deposit	25.1	8,000	8,000
Vendors		111	111
Others		1,500	1,500
		9,611	9,611

25.1 These deposits are interest free and are not refundable during subsistence of dealership. Further, these security deposits are non utilisable and the Company has not utilized any such deposit for the purpose of its business during the year.

# 26. DEFERRED GAIN ON SALE AND LEASE BACK TRANSACTION

During the year ended June 30, 2015, the Company had entered into a sale and lease back transaction which resulted in finance lease. The excess of sale proceeds over the net book value of vehicle under sale and lease back arrangement has been recognised as deferred income and is amortized over the period of lease term.

#### 27. **DEFERRED TAXATION** - Net

2018 2017 ---- Rupees in '000 ----The liability for deferred taxation comprises of temporary differences relating to: - accelerated tax depreciation allowance 58,466 54,993 - surplus on revaluation of fixed assets 214,827 237,976 325 - lease finances 201 (4,028)- provision for gratuity (2,355)- provision for warranty claims (1,011)(1,065)- provision for obsolete / slow moving stock (4,275)(4,500)- provision for bank balances (1,115)(1,174)264,738 282.527

### FOR THE YEAR ENDED JUNE 30, 2018

#### 28. TRADE AND OTHER PAYABLES

		2010	2017
		Rupees	in '000
Trade creditors		124,175	83,664
Bills payable		145,310	58,077
Accrued liabilities 28	3.1	81,443	183,654
Refundable - CKD / CBU business		1,403	1,403
Customers' credit balances 28	3.2	231,276	71,075
Commission		28,975	14,505
Unclaimed gratuity		231	231
Dealers' advances against vehicles - interest free		4,000	23,400
Payable to Waqf-e-Kuli Khan		9,885	9,885
Payable to UD Truck Corporations, Japan		8,429	7,203
-,,,	3.3	12,320	13,427
Withholding tax		867	750
Sales tax payable - net		-	22,281
	3.4	15,502	4,775
Workers' welfare fund		4,656	15,114
Retention money		103	718
Advance against immoveable property		-	88,238
Warranty claims		3,549	3,550
Others 28	3.5	23,457	19,127
		695,581	621,077

- 28.1 Includes Rs.17.206 million (2017: Rs.20.878 million) which pertains to a key management person.
- 28.2 These represent advances from customers against sale of trucks and carry no mark-up.

#### 28.3 Provision for gratuity

The Company has established a Fund - 'Ghandhara Nissan Limited - Employees Gratuity Fund' governed under an irrevocable trust to pay / manage gratuities of eligible employees. This is a trustee-administered fund and is governed by local regulations which mainly includes Trust Act, 1882, Companies Act, 2017, Income Tax Rules, 2002 and Rules under the Trust deed of the Scheme. Responsibility for governance of the Scheme, including investment decisions and contributions schedules lies with the board of trustees. Trustee of the Fund are appointed by the Company and are employees of the Company.

The latest actuarial valuation of the Scheme as at June 30, 2018 was carried out using the 'Projected Unit Credit Method'. Details of the Scheme as per the actuarial valuation are as follows:

#### 28.3.1 Statement of financial position reconciliation

		Rupees	s in '000
	Present value of defined benefit obligation Fair value of plan assets Benefits payable Net liability at end of the year	124,341 (113,665) 1,644 12,320	106,433 (97,745) 4,739 13,427
28.3.2	Net liability recognised		
	Net liability at beginning of the year Charge to profit or loss Contributions made by the Holding Company Re-measurement recognised in	13,427 8,120 (13,427)	67,038 8,654 (78,963)
	other comprehensive income	4,200 12,320	16,698 13,427

2017

2018

# NOTES TO THE FINANCIAL STATEMENTS FOR THE YEAR ENDED JUNE 30, 2018

### 28.3.3 Movement in the present value of defined benefit obligation

		2018 Rupees	2017 s in ' <b>000</b>
		Tupoot	
	Balance at beginning of the year	106,433	95,390
	Current service cost	7,982	6,646
	Interest expense	9,709	6,964
	Benefits paid Benefits due but not paid	(1,984) (954)	(7,981) (3,091)
	Re-measurement	3,155	8,505
	Balance at end of the year	124,341	106,433
28.3.4	Movement in the fair value of plan assets		
	Balance at beginning of the year	97,745	30,000
	Contribution received during the year	13,427	78,963
	Interest income	9,571	4,956
	Benefits paid	(6,033)	(7,981)
	Re-measurement	(1,045) 113,665	(8,193)
			97,745
28.3.5	Expense recognised in consolidated statement of profit or loss		
	Current service cost	7,982	6,646
	Net interest expense	138	2,008
	Not interest expense	8,120	8,654
28.3.6	Re-measurement recognised in consolidated		
	other comprehensive income		
	Financial assumptions	102	179
	Experience adjustments	3,053	8,326
	Loss on remeasurement of plan assets	1,045	8,193
		4,200	16,698
28.3.7	Plan assets comprise of		
20.0.7	Truit assets comprise of		
	Fixed income instruments	53,652	30,153
	Mutual fund securities	55,990	33,643
	Cash at bank	4,023	33,949
		113,665	97,745
28.3.8	Significant actuarial assumptions and sensitivity		
		% per	annum
	Discount rate	9.25	7.75
	Expected rate of return on plan assets	9.25	7.75
	Expected rate of increase in future salaries	10.00	9.25
	Mortality rates (for death in service)	SLIC	SLIC
		2001-2005	2001-2005
			2001 2000

#### FOR THE YEAR ENDED JUNE 30, 2018

The sensitivity of the defined benefit obligation to changes in principal assumptions is:

	Impact on define benefit obligation		
	Change in assumption	Increase in assum- ption	Decrease in assumption
Discount rate	1.00%	112,891	136,545
Increase in future salaries	1.00%	136,566	112,672

The above sensitivity analysis is based on a change in an assumption while holding all other assumptions constant. In practice, this is unlikely to occur, and change in some of the assumptions may be correlated. When calculating the sensitivity of the defined benefit obligation to significant actuarial assumptions the same method (present value of defined benefit obligation calculated with the projected unit credit method at the end of reporting period) has been applied as when calculating the gratuity liability recognised within the statement of financial position.

The methods and types of assumptions used in preparing the sensitivity analysis did not change compared to the previous period.

- **28.3.9** Based on actuary's advice, the expected charge to profit or loss for the year ending June 30, 2019 amounts to Rs. 10.102 million.
- 28.3.10 The weighted average duration of the scheme is 10 years.

#### 28.3.11 Historical information

Present value of defined benefit obligation Experience adjustment

2018	2017	2016	2015	2014
	Ru	upees in '000	)	
124,341	106,433	95,390	80,791	70,356
4,200	16,698	3,297	2,061	3,636

### 28.3.12 Expected maturity analysis of undiscounted retirement benefit plan:

Less than a year		Between 2-5 years	Over 5 years	Total	
Rupees in '000					
15,493	4,445	20,426	1,456,211	1,496,575	

#### 28.4 Workers' profit participation fund

At June 30, 2018

	Note	Rupees	s in '000
Balance at beginning of the year		4,775	44,711
Allocation for the year	36	15,502	39,775
Interest on funds utilised in the			
Company's business	37	495	168
		20,772	84,654
Payment made during the year		(5,270)	(79,879)
Balance at end of the year		15,502	4,775

- 28.5 Includes deposits and instalments under the Company's staff vehicle policy aggregating Rs.11.143 million (2017: Rs.9.664 million).
- Running finance and short term facilities available from commercial banks under mark-up arrangements aggregate to Rs.1,075 million (2017: Rs.625 million) and are secured by way of equitable, hypothecation and pari passu charge over fixed and current assets of the Company. These, during the current financial year, carry mark-up at the rates ranging from 7.16% to 8.01% (2017: 7.54% to 7.65%) per annum. The arrangements are expiring on January 31, 2019.

2018

### FOR THE YEAR ENDED JUNE 30, 2018

- 29.1 The facilities for opening letters of credit as at June 30, 2018 aggregate to Rs.3,925 million (2017: Rs.3,525 million) of which the amount remained unutilised at the year-end was Rs.3,640 million (2017: Rs.3,490 million). Further, the Company also has Finance against Import Merchandise facilities aggregating Rs.2,475 million (2017: Rs.2,525 million) as main limits and sub limits of these letters of credit facilities and letters of guarantee facilities aggregating Rs.400 million (2017: Rs.310 million) as sub limits of these letters of credit facilities. These facilities are secured against effective pledge of imported consignments, first pari passu charge over land along with buildings and plant & machinery and hypothecation charge over present and future stocks & books debts.
- **29.2** Facilities aggregated Rs.2,275 million (2017: Rs.2,125 million) out of the above mentioned facilities are also available to the Subsidiary Company.

#### 30. CONTINGENCIES AND COMMITMENTS

- 30.1 Certain cases have been filed against the Company in respect of employees matters. These cases are pending before High Court of Sindh and National Industrial Relations Commission, Karachi. The management is confident that the outcome of these cases will be in the Company's favour.
- **30.2** Commitment in respect of irrevocable letters of credit as at June 30, 2018 aggregate to Rs.140.251 million (2017: Rs.34.800 million).
- **30.3** Guarantees aggregating Rs.5.601 million (2017: Rs.15.787 million) are issued by banks of the Company to various government and other institutions. Further, the Company has issued corporate guarantees aggregating Rs.538.749 million (2017: Rs.259.443 million) to the commercial banks against letters of credit facilities utilised by the Subsidiary Company.

2017

#### 31. REVENUE - Net

			2018	2017
	Manufacturing activity	Note	Rupees	in '000
	Manufacturing activity  Local sales		1,288,668	5,338,836
	Less:		1,200,000	3,330,030
	- sales tax		187,243	775,728
	- commission		16,320	70,200
	- 60111111631011		203,563	845,928
			1,085,105	4,492,908
	Trading activity		1,000,100	1, 102,000
	Local sales		1,352,367	427,631
	Export sales		_	1,483
			1,352,367	429,114
	Less:			<b>i</b>
	- sales tax		197,453	62,394
	- discount and commission		21,285	1,450
			218,738	63,844
			1,133,629	365,270
			2,218,734	4,858,178
32.	COST OF SALES			
	Finished goods at beginning of the year		213,001	113,586
	Cost of goods manufactured	32.1	904,072	3,626,931
	Purchases - trading goods		1,046,909	399,667
	Finished was dead and of the const		1,950,981	4,026,598
	Finished goods at end of the year		(378,552)	(213,001)
			1,785,430	3,927,183

### FOR THE YEAR ENDED JUNE 30, 2018

#### 32.1 Cost of goods manufactured

		Note	2018 Rupees	2017 s in '000
	Raw materials and parts consumed	32.2	363,364	3,025,136
	Fabrication of contract vehicles		-	1,200
	Stores and spares consumed		41,821	81,677
	Salaries, wages and benefits	32.3	265,562	270,836
	Transportation		16,109	13,665
	Repair and maintenance		46,409	56,493
	Depreciation	7.6	89,153	79,565
	Material handling		301	6,476
	Insurance		2,176	3,537
	Communication		1,863	641
	Rent, rates and taxes		6,648	7,088
	Travelling and entertainment		2,877	1,527
	Power generation costs		53,638	56,131
	Printing, stationery and office supplies		2,227	2,028
	Royalty expense		580	12,738
	Plant security		9,520	6,079
	Other manufacturing expenses		1,824	2,114
			904,072	3,626,931
32.2	Raw materials and parts consumed			
	Stocks at beginning of the year		6,404	331,421
	Purchases		576,083	2,700,119
			582,487	3,031,540
	Stocks at end of the year	14	(219,123)	(6,404)
			363,364	3,025,136

32.3 Salaries, wages and benefits include Rs.3.914 million (2017: Rs.4.139 million) and Rs.3.723 million (2017: Rs.3.525 million) in respect of staff retirement gratuity and staff provident fund respectively.

#### 33. DISTRIBUTION COST

	2018	2017
Note	Rupees	in '000
Salaries and benefits 33.1	35,309	25,272
Utilities	154	306
Rent	3,000	7,500
Insurance	24	39
Repair and maintenance	27	11
Travelling and entertainment	6,996	3,964
Telephone and postage	103	119
Vehicle running	118	203
Printing, stationery and office supplies	267	38
Security	663	893
Warranty services	331	395
Godown and forwarding	522	370
Sales promotion expenses	4,523	347
Others	1,632	385
	53,669	39,842

33.1 Salaries and benefits include Rs.0.987 million (2017: Rs.1.087 million) and Rs.1.188 million (2017: Rs.1.079 million) in respect of staff retirement gratuity and staff provident fund respectively.

FOR THE YEAR ENDED JUNE 30, 2018

#### 34. ADMINISTRATIVE EXPENSES

Note	2018 Rupees	2017 s in '000
Salaries and benefits Utilities Rent, rates and taxes Directors' fee Insurance Repairs and maintenance Depreciation and amortisation Auditors' remuneration Advertising Travelling and conveyance Legal and professional charges Vehicle running Telephone and postage Printing and stationery Subscription Security expenses Donation  34.1  34.1  34.1  34.1  34.1  34.1  34.1  34.1  34.1  34.1  34.1  34.1  34.1  34.1  34.2  Advertising Telephone and amortisation 34.2  Advertising Travelling and conveyance Legal and professional charges Vehicle running Telephone and postage Printing and stationery Subscription Security expenses Donation	127,285 1,865 8,437 1,275 3,124 1,600 19,325 1,000 1,768 8,300 12,595 2,162 4,551 5,253 3,262 8,383	123,066 2,884 10,792 1,200 2,944 7,776 15,626 1,000 2,917 8,155 3,952 2,488 3,843 4,805 1,991 5,119 400
Others	3,022 213,207	2,878 201,836

34.1 Salaries and benefits include Rs.3.219 million (2017: Rs.3.428 million) and Rs.3.339 million (2017: Rs.2.767 million) in respect of staff retirement gratuity and staff provident fund respectively.

#### 34.2 Auditors' remuneration

	N Audit fee	lote	2018 Rupees	2017 s in '000
	ShineWing Hameed Chaudhri & Co. Junaidy, Shoaib, Asad		500 500 1,000	500 500 1,000
35.	OTHER INCOME		1,000	1,000
	Income from financial assets Interest / mark-up earned on:			
	- term deposit receipts - long term advance to Subsidiary Company	35.1 35.1 35.2 9.1	530 15,858 51,092 925,506 928	1,855 7,388 34,522 -
	(an Associated Company)		77,493 1,071,407	51,662 95,427
	Income from non-financial assets Scrap sales - net of sales tax Gain on disposal of operating fixed assets Gain on disposal of non current asset		4,582	5,296 3,692
	classified as held for sale  Amortization of gain on sale and lease back  of fixed assets		36,802	5
	Commission income Exchange gain Others		16,688	9,155 344 401
	Others		742 58,820 1,130,227	18,893 114,320

### FOR THE YEAR ENDED JUNE 30, 2018

- 35.1 Interest at the rates ranged from 4.16% to 6.20% (2017: 4.10% to 6.00%) per annum has been earned during the year on term deposit receipts and deposit accounts placed under conventional banking system.
- 35.2 Interest at the rates ranged from 9.16% to 9.15% (2017: 9.06% to 9.15%) per annum has been earned during the year on long term advance to Subsidiary Company.

#### 36. OTHER EXPENSES

		Note	2018 Rupees	2017 s in '000
	Workers' profit participation fund Workers' welfare fund Exchange loss - net	28.4	15,502 4,656 1,226	39,775 15,114
	Loss on disposal of operating fixed assets	7.5	293 21,677	54,889
37.	FINANCE COST			
	Mark-up on running finances Lease finance charges Interest on workers' profit participation fund Bank and other charges	28.4	15,066 4,800 495 2,421 22,782	1,124 4,924 168 1,923 8,139
38.	TAXATION			
	Current - for the year - prior year		208,784 10,564 219,348	227,260 89,419 316,679
	Deferred - origination and reversal of temporary differences - impact of change in tax rate		(2,378) (2,295) (4,673) 214,675	13,454 516 13,970 330,649
38.1	Relationship between income tax expense and accounting profit			
	Net profit before taxation Tax at the applicable income tax rate of 30% (2017: 31%) Tax effect of expenses, which are not deductible for tax		1,252,196 375,659	740,609 229,589
	purposes and are taken to profit or loss  Tax effect of expenses, which are deductible for tax		131,731	34,692
	purposes but are not taken to profit or loss  Tax effect of gains, which are not chargeable for tax		(31,177)	(42,861)
	purposes and are taken to profit or loss  Tax effect of tax credits  Tax effect of income subject to final tax regime		(288,693) (4,008) (13,145)	- (3,944) (11,645)
	Adjustments for current tax of prior years Super tax		10,564 38,417	89,419 21,429
	Deferred taxation		(4,673) 214,675	13,970 330,649

### FOR THE YEAR ENDED JUNE 30, 2018

The provision for current year tax represent tax on taxable income at the rate of 30%. It also include provision for super tax at 3% as required under section 4B of the Income Tax Ordinance, 2001. The management considers the tax provision made in the financial statements sufficient. A comparison of last three years of income tax provisions with tax assessed is presented below:

	2017	2016	2015	
	Rupees in '000			
Income tax provision for the year - accounts	227,260	279,989	141,103	
Income tax as per tax assessment	215,027	260,138	132,830	
Excess	12,233	19,851	8,273	

**38.3** Excess is mainly due to super tax provision recorded in respective years which have not become due as the Company has filed petition in the High Court of Sindh against levy of super tax.

#### 39. EARNINGS PER SHARE

#### 39.1 Basic earnings per share

	<b>2018</b> 2017 Rupees in '000
Net profit for the year	1,037,521 409,960 Restated Number of shares
Weighted average ordinary shares in issue	<b>45,066,973</b> 45,066,973
	Restated
Earnings per share - basic and diluted	<b>23.02</b> 9.10

#### 39.2 Diluted earnings per share

No figures for diluted earnings per share has been presented as the Company has not issued any instruments carrying options which would have an impact on earnings per share when exercised.

#### 40. REMUNERATION OF CHIEF EXECUTIVE, DIRECTORS AND EXECUTIVES

		2018		2017		
	Chief Executive	Directors	Executives	Chief Executive	Director	Executives
		F	Rupees in '00	0		
Managerial remuneration	15,780	-	37,899	15,780	2,525	35,077
Bonus	-	-	9,944	2,550	615	4,654
Contribution to provident fund	850	-	1,958	850	103	1,521
Gratuity	850	-	1,584	850	103	1,266
Utilities	1,020	-	3,527	1,020	-	1,417
Passage / privilege leave			1,382		182	1,021
	18,500	-	56,294	21,050	3,528	44,956
Number of persons	1	-	12	1	1	12

- 40.1 The Chief Executive is also entitled for the use of the Company maintained car, security, telephone, club and medical expenses at actual. He is also entitled to receive other benefits as per Company policy applicable to all management employees.
- **40.2** Directors and certain Executives of the Company are also provided with free use of the Company maintained vehicles.
- 40.3 Aggregate amount charged in the financial statements for meeting fee to Directors was Rs.1.275 million (2017: Rs.1.200 million).

FOR THE YEAR ENDED JUNE 30, 2018

#### 41. TRANSACTIONS WITH RELATED PARTIES

Related parties comprise of the Holding Company, the Subsidiary Company, Associated Companies, directors of the Company, companies in which directors are interested, staff retirement benefit plans, key management personnel and close members of the families of the directors & key management personnel. The Company in the normal course of business carries out transactions with various related parties. Amounts due from and to related parties are shown under receivables and payables. Significant transactions with related parties are as follows:

Name	Nature of transaction	2018 Rupees	2017 in '000
(i) Holding Company			
Bibojee Services (Private)	Corporate office rent	6,000	8,850
Limited - 56.32% shares	Dividend	140,232	140,232
held in the Company	Subscription money against right issue	675,797	_
(ii) Subsidiary Company	9	,	
Ghandhara DF (Private)	Contract assembly charges	133,614	40,652
Limited 99.99% shares	Purchase of parts	302	2,384
held by the Company	Sale of parts	52,456	3,714
	Long term advances made - net	453,854	-
	Repayment against long term		
	advances - net	-	165,304
	Interest income	51,092	34,522
	Guarantee commission	6,631	3,957
	Reimbursement of expenses	-	246
(iii) Associated Companies			
Ghandhara Industries Limited	Contract assembly charges	764,724	444,998
19.09% shares held by	Fabrication of vehicles	•	676
the Company (41.1)	Reimbursement of expenses	6,481	27,480
	Purchase of parts and tyres	3,079	17
	Sale of vehicles		1,050
	Sale of parts	6	12
	Head office rent	2,640	2,138
The Control T	Dividend income	77,493	51,662
The General Tyre and	Divingly and of the way the land		
Rubber Company of	Purchase of tyres, tubes	00	44 115
Pakistan Limited (41.1) Gammon Pakistan	and flaps	92	44,115
Limited (41.1)	Regional office rent	3,000	3,000
Janana De Malucho			
Textile Mills Limited (41.1)	Reimbursement of expenses	1,639	1,276
(iv) Others			
Staff provident fund	Contribution made	8,251	7,371
Staff gratuity fund	Contribution made	13,427	78,963
Key management	Remuneration and other	,	3,000
personnel	short term benefits	79,811	67,567
,	Subscription money against		2.,007
	right issue	5,288	-
	Sale of fleet vehicles		4,533
			., = 30

**41.1** Associated company by virtue of common directorship.

FOR THE YEAR ENDED JUNE 30, 2018

#### 42. PLANT CAPACITY

Against the production capacity of 4,800 (2017: 4,800) trucks and buses on single shift basis, the Company produced 4,884 (2017: 4,923) trucks and buses of JAC, DongFeng and Isuzu. The Company has also processed 4,754 (2017: 4.616) truck cabs through paint shop.

Against the designed annual production capacity of 6,000 vehicles at car plant, on single shift basis, the Company has not assembled any vehicle and the plant was idle during the year ended June 30, 2018 and June 30, 2017.

#### FINANCIAL RISK MANAGEMENT 43.

#### 43.1 Financial risk factors

The Company has exposures to the following risks from its use of financial instruments:

- credit risk;
- liquidity risk; and
- market risk (including foreign exchange risk, interest rate risk and price risk).

The board of directors has overall responsibility for the establishment and overview of Company's risk management frame work. The board is also responsible for developing and monitoring the Company's risk management policies.

#### **Credit risk** (a)

Credit risk represents the risk of financial loss being caused if counterparty fails to perform as contracted or discharge an obligation.

Credit risk primarily arises from long term loans, long term deposits, due from Subsidiary Company, trade debts, loans and advances, other receivables, accrued interest / mark-up, short term investment and bank balances. To manage exposure to credit risk in respect of trade debts, management performs credit reviews taking into account the customer's financial position, past experience and other relevant factors. Where considered necessary, advance payments are obtained from. Credit risk on bank balances and margin held with banks is limited as the counter parties are banks with reasonably crediting ratings.

2018

2017

2017

The maximum exposure to credit risk as at June 30, 2018 along with comparative is tabulated below:

	Rupees in '000	
Long term loans	6,972	9,546
Long term deposits	6,354	6,354
Due from Subsidiary Company	766,994	313,140
Trade debts	260,537	181,088
Loans and advances	5,572	5,434
Deposits and prepayments	3,082	4,241
Other receivables	11,194	18,082
Accrued interest / mark-up	17,755	7,669
Bank balances	1,314,660	514,390
	2,393,120	1,059,944

All exposure to credit risk for trade debts at the reporting date by geographic region is with-in Pakistan.

The ageing of trade debts at the reporting date is as follows:	Rupees	in '000
Up to 3 months 3 to 6 months more than 6 months	215,301 28,117 17,119	119,611 4,627 56,850
	260,537	181,088

Based on past experience, consideration of financial position, past track records and recoveries, the Company believes that trade debts past due over six months do not require any impairment.

FOR THE YEAR ENDED JUNE 30, 2018

### (b) Liquidity risk

Liquidity risk is the risk that an entity will encounter difficulty, in meeting obligation associated with financial liabilities. The Company's approach is to ensure, as far as possible, to always have sufficient liquidity to meet its liabilities when due. Prudent liquidity risk management implies maintaining sufficient cash and cash equivalent and ensuring the availability of adequate credit facilities. The Company's treasury department aims at maintaining flexibility in funding by keeping committed credit lines available.

Financial liabilities in accordance with their contractual maturities are presented below:

	Carrying amount	Less than 1 year	Between 1 to 5 years	5 years and above
June 30, 2018		Rupees in '000		
Liabilities against assets subject to finance lease Long term deposits Trade and other payables Accrued mark-up Unclaimed dividend	65,160 9,611 443,280 6,736 10,675 535,462	17,721 - 443,280 6,736 10,675 478,412	47,439 - - - - 47,439	9,611 - - - - 9,611
	Carrying amount	Less than 1 year	Between 1 to 5 years	5 years and above
June 30, 2017 Liabilities against assets		Rupees	in '000	
subject to finance lease Long term deposits	72,173 9,611	18,474	53,699	- 9,611
Trade and other payables Accrued mark-up Unclaimed dividend	537,095 347 7,732	537,095 347 7,732	-	- - -
	626,958	563,648	53,699	9,611

### (c) Market risk

Market risk is the risk that changes in market prices, such as foreign exchange rates, interest rates and equity prices will affect the Company's income or the value of its holdings of financial instruments. The objective of market risk management is to manage and control market risk exposures within acceptable parameters while optimising the return.

#### Foreign exchange risk

Foreign exchange risk is the risk that the fair value of future cash flows of a financial instrument shall fluctuate because of changes in foreign exchange rates. The Company is exposed to foreign exchange risk on import of raw materials, stores & spares and commission income denominated in U.S. Dollar, Euro, Japanese Yen and Chinese Yuan Renminbi (RMB). The Company's exposure is as follows:

	Rupees	Euro	U.S. Dollar	KMB		
June 30, 2018	in '000					
Trade and other payables	145,310	264	801	564		
June 30, 2017			Rupees	RMB '000		
Trade and other payables The following significant exchange rates have been applied:			58,077	3,692		
			Reporting	date rate		
			2018	2017		
RMB to Rupee			18.76	15.73		
U.S. Dollar to Rupee			121.60 141.57	105.00 120.14		
			141.37	1/1/14		

FOR THE YEAR ENDED JUNE 30, 2018

#### **Sensitivity analysis**

At June 30, 2018, if Rupee had strengthened by 5% against RMB, Dollar and Euro with all other variables held constant, profit before taxation for the year would have been higher/ (lower) by the amount shown below mainly as a result of net foreign exchange gain / (loss) on translation of net financial liabilities.

Effect	00	nrafit	for	tha	VOOR.
Ellect	UII	DIOIL	101	uie	veai

RMB to Rupee U.S. Dollar to Rupee Euro to Rupee

2018	2017
Rupees	in '000
529	2,904
4,870	-
1,869	
1,009	
7,268	2,904

2018

2017

#### Interest rate risk

Interest rate risk represents the risk that the fair value or future cash flow of a financial instrument will fluctuate because of change in market interest rates.

Majority of the interest rate risk of the Company arises from short term borrowings from banks, due from Subsidiary Company, short term investment and balances held with banks. At the reporting date the profile of the Company's interest bearing financial instruments is as follows:

	Rupees	in '000
Fixed rate instruments - financial assets		
Bank balances	45,516	315,517
Variable rate instruments		
Financial assets		
Due from Subsidiary Company	766,994	313,140
Financial liabilities		
Liabilities against assets subject to finance lease	65,160	72,173

#### Sensitivity analysis

At June 30, 2018, if the interest rates on the Company's variable rate instruments had been 1% higher / (lower) with all other variables held constant, profit before tax for the year would have been Rs.7.018 million (2017: Rs.2.409 million) lower / higher mainly as a result of net higher / (lower) interest income.

#### **Price risk**

Price risk represents the risk that the fair values or future cash flows of financial instruments will fluctuate because of changes in market prices (other than those arising from foreign exchange risk or interest rate risk), whether those changes are caused by factors specific to the individual financial instrument or its issuer, or factors affecting all similar financial instruments traded in the market.. At June 30, 2018 / 2017 the Company, except short term investment having value Rs.100.928 million (2017: Rs. Nil) did not have any other financial instruments dependent on market prices.

#### 43.2 Fair value of financial assets and liabilities

The carrying values of all financial assets and liabilities reflected in the financial statements approximate their fair values.

#### 44. CAPITAL RISK MANAGEMENT

The Company's objectives when managing capital are to safeguard the Company's ability to continue as a going concern in order to provide returns for shareholders and benefits for other stakeholders and to maintain an optimal capital structure to reduce the cost of capital.

FOR THE YEAR ENDED JUNE 30, 2018

The Company manages its capital structure by monitoring return on net assets and makes adjustments to it in the light of changes in economic conditions. In order to maintain or adjust the capital structure, the Company may adjust the amount of dividends paid to shareholders and / or issue new shares. There was no change to the Company's approach to capital management during the year.

#### 45. NUMBER OF EMPLOYEES

	Fac	tory	Other		
	2018	2017	2018	2017	
Number of employees as at June 30,					
- Permanent	157	142	112	119	
- Contractual	592	447	45	44	
Average number of employees					
during the year					
- Permanent	140	145	116	113	
- Contractual	521	437	43	41	

#### 46. PROVIDENT FUND RELATED DISCLOSURES

**46.1** The following information is based on un-audited financial statements of the Company's Fund for the year ended June 30, 2018:

	2018 2017 Rupees in '000		
Size of the Fund - total assets	115,421	92,148	
Cost of investments made	95,846	75,388	
Percentage of investments made	83.04%	75.67%	
Fair value of investments	127,982	113,973	

#### 46.2 Break-up of the investments is as follows:

	2018 Percei	2017 ntage	<b>2018</b> 2017 Rupees in '000		
Bank deposits	6.13	4.20	7,074	3,867	
Government securities	50.16	45.25	57,900	41,700	
Mutual funds	9.08	8.58	10,485	9,900	
National Investment Trust - units	12.96	15.48	14,961	14,262	
Others	4.70	6.14	5,426	5,659	

**46.3** The investments out of provident fund have been made in accordance with the provisions of section 218 of the Act and conditions specified thereunder.

FOR THE YEAR ENDED JUNE 30, 2018

#### 47. SHAHRIAH SCREENING DISCLOSURE

	2018			- 2017
	Convent	Shariah	Convent	Shariah
	-ional	Compliant	-ional	
		Rupees	s in 000	
Bank balances	1,309,988	8,584	517,578	724
Accrued mark-up	17,755	-	7,669	-
Accrued mark-up on running finance	3,810	2,926	347	-
Revenue	-	2,218,734	-	4,858,178
Other income				
a) Profit on saving accounts and				
term deposit receipts	64,965	2,515	43,765	-
b) Gain from sale of investment	-	925,506	-	-
c) Unrealised gain on investment	928	-	-	-
d) Dividend income	_	77,493	-	51,662
e) Others including exchange gain on				
actual currency	-	58,820	-	18,893
Mark-up / interest expense	12,022	8,339	3,243	2,973

#### 48. NON-ADJUSTING EVENT AFTER REPORTING DATE

The Board of Directors of the Company in their meeting held on September 19, 2018 have proposed final cash dividend of Rs. Nil (2017: Rs.5.00) per share, amounting to Rs. Nil (2017: Rs.225.013 million), for the year ended June 30, 2018.

#### 49. CORRESPONDING FIGURES

The corresponding figures have been rearranged and reclassified, wherever considered necessary, to comply with the requirements of the Companies Act, 2017 and for the purposes of comparison and better presentation. Following major reclassification have been made:

**Reclassified from component** 

Trade and other payable

**Reclassified to component** 

Unclaimed dividend (Disclosed on the face of consolidated statement of financial position) June 30, 2017

**Rupees in '000** 7,732

#### 50. DATE OF AUTHORISATION FOR ISSUE

These financial statements were authorised for issue on September 19, 2018 by the Board of Directors of the Company.

Ahmed Kuli Khan Khattak

Chief Executive Officer

Syed Haroon Rashid

Director

# Statement of Compliance with Listed Companies (Code of Corporate Governance) Regulations, 2017

Name of the Company:

Year Ended:

Ghandhara Nissan Limited
June 30, 2018

The Company has complied with the requirement of the Regulations in the following manner:

1. The total number of directors are 9 as per the following

a. Male: 09 b. Female: Nil

2. The composition of Board is as follows:

a. Independent Director:
b. Other Non-executive Directors:
c. Executive Director:
01
07
01
01
02
03
04
05
06
07
08
09
09
09
01
01
01
02
03
04
05
06
07
07
08
09
09
09
09
09
09
09
09
09
09
09
09
09
09
09
09
09
09
09
09
09
09
09
09
09
09
09
09
09
09
09
09
09
09
09
09
09
09
09
09
09
09
09
09
09
09
09
09
09
09
09
09
09
09
09
09
09
09
09
09
09
09
09
09
09
09
09
09
09
09
09
09
09
09
09
09
09
09
09
09
09
09
09
09
09
09
09
09
09
09
09
09
09
09
09
09
09
09
09
09
09
09
09
09
09
09
09
09
09
09
09
09
09
09
09
09
09
09
09
09
09
09
09
09
09
09
09
09
09
09
09
09
09
09
09
09

3. The company encourages representation of independent non-executive directors and directors representing minority interests on its Board. At present, the Board includes:

		Category				
Sr. No.	Name of Directors	Independent (1)	Non-Executive (7)	Executive (1)		
1.	Mr. Polad Merwan Polad	✓				
2.	Mr. Ahmed Kuli Khan Khattak			✓		
3.	Mr. Raza Kuli Khan Khattak		✓			
4.	Lt. Gen. (Retd.) Ali Kuli Khan Khattak		<b>✓</b>			
5.	Mr. Jamil A. Shah		✓			
6.	Mr. Mushtaq Ahmed Khan (FCA)		✓			
7.	Mr. M. Saleem Baig		✓			
8.	Syed Haroon Rashid		<b>✓</b>			
9.	Mr. Muhammad Zia		✓			

- 4. The directors have confirmed that none of them is serving as a director on more than five listed companies, including this company (excluding the listed subsidiaries of listed holding companies where applicable).
- 5. The company has prepared a Code of Conduct and has ensured that appropriate steps have been taken to disseminate it throughout the company along with its supporting policies and procedures.
- 6. The Board has developed a vision/mission statement, overall corporate strategy and significant policies of the company. A complete record of particulars of significant policies along with the dates on which they were approved or amended has been maintained.
- 7. All powers of the Board have been duly exercised and decisions on relevant matters have been taken by Board / shareholders as empowered by the relevant provisions of the Companies Act, 2017 (Act) and the Listed Companies (Code of Corporate Governance) Regulations, 2017 (Regulations).
- 8. The meetings of the Board were presided over by the Chairman and in his absence, by a director elected by the Board for this purpose. The Board has complied with the requirements of Act and the Regulations with respect to frequency, recording and circulating minutes of meeting of Board.

- The Board has arranged a presentation for the directors in order to appraise them with the significant changes introduced through the Listed Companies (Code of Corporate Governance) Regulations, 2017. This also covered changes introduced through Companies Act, 2017 with regards to powers of Board of Directors and disclosure requirements in financial statements. The incoming directors are also provided with appropriate briefing and orientation material to enable them firsthand knowledge on the working of the company. Out of the nine, two Directors have already obtained Directors' Training certification, three Directors are exempted from requirement by virtue of their experience as prescribed by the SECP, two Directors have to apply for relaxation/ exemption and remaining two Directors will undertake the Directors' Training Program within the stipulated time.
- 10. The Board of directors have a formal policy and transparent procedures for remuneration of directors in accordance with the Act and these Regulations.
- 11. The Board has approved appointment of Chief Financial Officer, Company Secretary and Head of Internal Audit, including their remuneration and terms and conditions of employment and complied with relevant requirements of the Regulations.
- 12. Chief Financial Officer and Chief Executive Officer duly endorsed the financial statements before approval of the Board.
- 13. The Board has formed committees comprising of members given below:
  - a) Audit Committee:

Mr. Polad Merwan Polad
 Lt.Gen (Retd.) Ali Kuli Khan Khattak
 Mr. Jamil A. Shah
 Mr. Muhammad Zia
 Chairman
 Member
 Member

b) Human Resource and Remuneration Committee:

Lt.Gen (Retd.) Ali Kuli Khan Khattak
 Mr. Ahmed Kuli Khan Khattak
 Mr. Muhammad Zia
 Mr. Jamil A. Shah
 Chairman
 Member
 Member
 Member

- 14. The terms of reference of the aforesaid Committees have been formed, documented and advised to the Committee for compliance.
- 15. The frequency of meetings (quarterly/half yearly/ yearly) of the committee were as per following:
  - a) Audit Committee:

1st Meeting
2nd Meeting
3rd Meeting
4th Meeting
within one month of end of quarter.
within two months of end of half year.
within one month of end of quarter.
within three months of end of quarter

- b) Human Resource and Remuneration Committee:
  - Held once during the financial year

- 16. The Board has set up an effective Internal Audit Function, which functionally reports to the Audit Committee.
- 17. The statutory auditors of the company have confirmed that they have been given a satisfactory rating under the quality control review program of the Institute of Chartered Accountants of Pakistan (ICAP) and registered with Audit Oversight Board of Pakistan, that they or any of the partners of the firm, their spouses and minor children do not hold shares of the company and that the firm and all its partners are in compliance with International Federation of Accountants (IFAC) guidelines on code of ethics as adopted by the ICAP.
- 18. The statutory auditors or the persons associated with them have not been appointed to provide other services except in accordance with the Act, these regulations or any other regulatory requirement and the auditors have confirmed that they have observed IFAC guidelines in this regard.
- 19. The 'Closed Period', prior to the announcement of interim/final results, and business decisions, which may materially affect the market price of Company's securities, was determined and intimated to directors, employees and stock exchange.
- 20. Material/price sensitive information has been disseminated among all market participants at once through stock exchange.
- 21. We confirm that all other requirements of the Regulations have been complied with.

For and on behalf of the Board of Directors

Ahmed Kuli Khan Khattak

of well

Chief Executive Officer

Karachi

Dated: 19th September, 2018

Syed Haroon Rashid
Director

# Independent Auditor's Review Report to the Members of Ghandhara Nissan Limited

## REVIEW REPORT ON THE STATEMENT OF COMPLIANCE CONTAINED IN LISTED COMPANIES (CODE OF CORPORATE GOVERNANCE) REGULATIONS, 2017

We have reviewed the enclosed Statement of Compliance with Listed Companies (Code of Corporate Governance) Regulations, 2017 (the Regulations) prepared by the Board of Directors of Ghandhara Nissan Limited (the Company) for the year ended June 30, 2018, in accordance with the requirements of regulation 40 of the Regulations.

The responsibility for compliance with the Regulations is that of the Board of Directors of the Company. Our responsibility is to review whether the Statement of Compliance reflects the status of the Company's compliance with the provisions of the Regulations and report if it does not and to highlight any non-compliance with the requirements of the Regulations. A review is limited primarily to inquiries of the Company's personnel and review of various documents prepared by the Company to comply with the Regulations.

As a part of our audit of the financial statements we are required to obtain an understanding of the accounting and internal control systems sufficient to plan the audit and develop an effective audit approach. We are not required to consider whether the Board of Directors' statement on internal control covers all risks and controls or to form an opinion on the effectiveness of such internal controls, the Company's corporate governance procedures and risks.

The Regulations requires the Company to place before the Audit Committee, and upon recommendation of the Audit Committee, place before the Board of Directors for their review and approval, its related party transactions and also ensure compliance with the requirements of section 208 of the Companies Act, 2017. We are only required and have ensured compliance of this requirement to the extent of the approval of the related party transactions by the Board of Directors upon recommendation of the Audit Committee. We have not carried out procedures to assess and determine the Company's process for identification of related parties and that whether the related party transactions were undertaken at arm's length price or not.

Based on our review, nothing has come to our attention which causes us to believe that the Statement of Compliance does not appropriately reflect the Company's compliance, in all material respects, with the requirements contained in the Regulations as applicable to the Company for the year ended June 30, 2018.

**CHARTERED ACCOUNTANTS** 

KARACHI: SEPTEMBER 19, 2018

tand Chicking Co. CHARTERED ACCOUNTANTS

KARACHI: SEPTEMBER 19, 2018

# Key Operating and Financial Data

Particulars  Sales  Gross profit / (Loss) Profit/(Loss) before tax Profit/(Loss) after tax Share Capital Shareholders equity without revaluation surplus Shareholders equity with revaluation surplus Fixed Assets	Jun-18  2,218,734  433,304 1,252,196 1,037,521 450,025  3,695,640  4,667,881 2,133,465 5,825,353	Jun-17  4,858,178  930,995 740,609 409,960 450,025  1,803,568  2,792,138 1,983,445 3,857,777	Jun-16  5,005,148  1,092,201 832,511 546,263 450,025  1,601,216  2,618,880 1,852,218 4,081,090	Jun-15  5,445,392  1,131,014 787,277 508,867 450,025  1,274,111  2,322,406 1,749,285	Jun-14  2,619,910  471,089 269,695 173,930 450,025  824,400  1,878,588 1,764,038	Jun-13 (Restated) 1,852,238 225,800 17,693 10,234 450,025 632,844 1,346,133
Gross profit / (Loss) Profit/(Loss) before tax Profit/(Loss) after tax Share Capital Shareholders equity without revaluation surplus Shareholders equity with revaluation surplus Fixed Assets	433,304 1,252,196 1,037,521 450,025 3,695,640 4,667,881 2,133,465	930,995 740,609 409,960 450,025 1,803,568 2,792,138 1,983,445	1,092,201 832,511 546,263 450,025 1,601,216 2,618,880 1,852,218	1,131,014 787,277 508,867 450,025 1,274,111 2,322,406 1,749,285	471,089 269,695 173,930 450,025 824,400	225,800 17,693 10,234 450,025 632,844
Profit/(Loss) before tax Profit/(Loss) after tax Share Capital Shareholders equity without revaluation surplus Shareholders equity with revaluation surplus Fixed Assets	1,252,196 1,037,521 450,025 3,695,640 4,667,881 2,133,465	740,609 409,960 450,025 1,803,568 2,792,138 1,983,445	832,511 546,263 450,025 1,601,216 2,618,880 1,852,218	787,277 508,867 450,025 1,274,111 2,322,406 1,749,285	269,695 173,930 450,025 824,400 1,878,588	17,693 10,234 450,025 632,844
Profit/(Loss) after tax Share Capital Shareholders equity without revaluation surplus Shareholders equity with revaluation surplus Fixed Assets	1,037,521 450,025 3,695,640 4,667,881 2,133,465	409,960 450,025 1,803,568 2,792,138 1,983,445	546,263 450,025 1,601,216 2,618,880 1,852,218	508,867 450,025 1,274,111 2,322,406 1,749,285	173,930 450,025 824,400 1,878,588	10,234 450,025 632,844
Share Capital Shareholders equity without revaluation surplus Shareholders equity with revaluation surplus Fixed Assets	450,025 3,695,640 4,667,881 2,133,465	450,025 1,803,568 2,792,138 1,983,445	450,025 1,601,216 2,618,880 1,852,218	450,025 1,274,111 2,322,406 1,749,285	450,025 824,400 1,878,588	450,025 632,844
Shareholders equity without revaluation surplus Shareholders equity with revaluation surplus Fixed Assets	3,695,640 4,667,881 2,133,465	1,803,568 2,792,138 1,983,445	1,601,216 2,618,880 1,852,218	1,274,111 2,322,406 1,749,285	824,400 1,878,588	632,844
revaluation surplus Shareholders equity with revaluation surplus Fixed Assets	4,667,881 2,133,465	2,792,138 1,983,445	2,618,880 1,852,218	2,322,406 1,749,285	1,878,588	
Shareholders equity with revaluation surplus Fixed Assets	4,667,881 2,133,465	2,792,138 1,983,445	2,618,880 1,852,218	2,322,406 1,749,285	1,878,588	
revaluation surplus Fixed Assets	2,133,465	1,983,445	1,852,218	1,749,285		1,346,133
Fixed Assets	2,133,465	1,983,445	1,852,218	1,749,285		1,346,133
					1 764 038	
T	5,825,353	3,857,777	4,081,090	2 571 064	1,704,000	1,326,266
Total Assets				3,571,264	3,434,954	2,217,550
Unit Produced and Supplied						
(Contract Assembly)	4,525	4,197	2,106	1,527	1,628	1,568
Units Produced	359	720	804	852	384	214
Units Sold (CBU)	526	69	69	87	52	9
Units Sold (CKD)	177	702	807	856	380	226
Interim Dividend - Cash	_	-	10%	-	-	_
Dividend - Cash	-	50%	50%	45%	20%	-
Ratios						
Profitability						
Gross profit margin	19.5%	19.2%	21.8%	20.8%	18.0%	12.2%
Profit/(Loss) before tax	56.4%	15.2%	16.6%	14.5%	10.3%	1.0%
Profit/(Loss) after tax	46.7%	8.4%	10.9%	9.3%	6.6%	0.6%
Return to shareholders:						
Return/(Loss) on Equity						
without surplus(BT)	33.9%	41.0%	52.0%	61.8%	32.7%	2.8%
Return/(Loss) on Equity	00.070	, , , , ,	02.070	0070	32,0	2.0 / 5
without surplus (AT)	28.1%	22.7%	34.1%	39.9%	21.1%	1.6%
Earning/(Loss) per share (BT) - Rs		16.45	18.50	17.49	5.99	0.39
Earning/(Loss) per share (AT) - Rs		9.10	12.14	11.31	3.86	0.23
Basic Earning Per Share	23.02	9.10	12.14	11.31	3.86	0.23
_						
Activity:						
Sales to total assets - Times	0.38	1.26	1.23	1.52	0.76	0.84
Sales to fixed assets -Times	1.04	2.45	2.70	3.11	1.49	1.40
Liquidity:						
Current ratio -Times	3.20	1.60	1.30	1.97	1.18	1.02
Break-up value per share- Rs.	103.72	62.04	58.19	51.61	41.74	29.91

# Pattern of Shareholding As at 30th June 2018

No. of	Having Shares		Shares Held	Percentage
Shareholders	From	То	Shares Helu	reiteillage
1,187	1	100	72,241	0.1605
1,934	101	500	725,015	1.6111
767	501	1,000	652,243	1.4493
869	1,001	5,000	2,084,300	4.6315
149	5,001	10,000	1,126,292	2.5027
44	10,001	15,000	547,738	1.2171
26	15,001	20,000	473,472	1.0521
11	20,001	25,000	244,248	0.5427
15	25,001	30,000	418,877	0.9308
2	30,001	35,000	66,500	0.1478
2	35,001	40,000	79,000	0.1755
3	40,001	45,000	129,800	0.2884
4	45,001	50,000	200,000	0.4444
3	50,001	55,000	158,000	0.3511
3	55,001	60,000	174,284	0.3873
5	60,001	65,000	308,924	0.6865
3	65,001	70,000	205,900	0.4575
2	70,001	75,000	150,000	0.3333
1	75,001	80,000	80,000	0.1778
3	85,001	90,000	265,900	0.5909
1	90,001	95,000	95,000	0.2111
2	95,001	100,000	197,400	0.4386
2	100,001	105,000	206,835	0.4596
1	110,001	115,000	110,100	0.2447
1	125,001	130,000	130,000	0.2889
1	145,001	150,000	149,500	0.3322
1	205,001	210,000	208,500	0.4633
1	210,001	215,000	214,200	0.4760
i 1	230,001	235,000	235,000	0.5222
1	245,001	250,000	245,813	0.5462
2	250,001	255,000	506,200	1.1248
1	300,001	305,000	304,600	0.6769
i 1	580,001	585,000	580,100	1.2890
1	1,205,001	1,210,000	1,205,211	2.6781
i 1	1,375,001	1,380,000	1,377,100	3.0601
i 1	2,190,001	2,195,000	2,190,700	4.8680
1	3,645,001	3,650,000	3,647,090	8.1042
i 1	5,115,001	5,120,000	5,119,820	11.3767
1	20,115,001	20,120,000	20,116,597	44.7011
5,055	, ,	,,,	45,002,500	100.0000

# Categories of Shareholders As at 30th June 2018

Bibojee Services (Pvt) Ltd.	No.	Categories of Shareholders	Number of Shares held	Category wise No. of Folios/CDC A/Cs	Category wise shares held	%
Bibojee Services (Pvt) Ltd.	1	Mr. Raza Kuli Khan Khattak Lt. Gen. (Retd.) Ali Kuli Khan Khattak Mr. Ahmed Kuli Khan Khattak Mr. Mushstaq Ahmed Khan Mr. Jamil Ahmed Shah Mr. Muhammad Zia Mr. Muhammad Saleem Baig	60,070 69,565 3,805 1,312 512 500	19	198,345	0.4407
CDC - Trustee National Investment (unit) Trust   1,205,211	2	Bibojee Services (Pvt) Ltd. UD Truck Corporation Japan		5	28,990,907	64.4207
Meezan Bank Limited	3	CDC - Trustee National Investment (unit) Trust		2	1,210,961	2.6909
Gulf Insurance Company Limited   17,800   2,190,700   EFU Life Assurance Limited   2,190,700   EVA LITE IN SURVINE   2,190,700   EVA LITE IN	4	Meezan Bank Limited National Bank of Pakistan MCB Bank Limited – Treasury Pak Brunei Investment Company Limited MCB Islamic Bank Limited	1,510 580,100 87,100 304,600	6	1,231,310	2.7361
FIRST UDL MODARABA	5	Gulf Insurance Company Limited Premier Insurance Limited EFU Life Assurance Limited Excel Insurance Co. Ltd. Dawood Family Takaful Limited Takaful Pakistan Limited	3,900 2,190,700 15,000 14,000 6,000	7	2,264,118	5.0311
8         General Public (Foreign)         274         385,010           9         Foreign Companies         2         101,000	6	FIRST UDL MODARABA FIRST ALNOOR MODARABA CDC - TRUSTEE AL MEEZAN MUTUAL FUND BMA CAPITAL MANAGEMENT LTD MUTUAL FUND JS GLOBAL CAPITAL LIMITED - MUTUAL FUND STANDARD CAPITAL SECURITIES (PVT) LIMITED - MUTUAL FUND ARIF HABIB LIMITED - MUTUAL FUND BIPL SECURITIES LIMITED - MUTUAL FUND HORIZON SECURITIES LIMITED - MUTUAL FUND BACKERS & PARTNERS (PRIVATE) LIMITED - MUTUAL FUND MRA SECURITIES LIMITED - MUTUAL FUND SAKARWALA CAPITAL SECURITIES (PRIVATE) LIMITED - MUTUAL FUND MOHAMMAD MUNIR MOHAMMAD AHMED KHANANI SECURITIES (PLIVATE) LIMITED - MUTUAL FUND ZILLION CAPITAL SECURITIES (PRIVATE) LIMITED - MUTUAL FUND	2,600 235,000 4,000 10,600 16,000 3,000 10,400 9,900 2,000 5,100 68,900 12,100 2,500 9,600 4,700	17	402,000	0.8933
9 Foreign Companies 2 101,000		General Public (Local)	5,500			19.3210
		`				0.8555 0.2244
	10	Others		77	1,523,923	3.3863

Shareholders holding 10% or more Voting interest in the Company

Share held

Percentage

Bibojee Services (Pvt) Limited

25,343,817

56.32

## **Directors' Report on Consolidated Financial Statements**

The directors are pleased to present their report together with consolidated financial statements of Ghandhara Nissan Limited (GNL) and its subsidiary Ghandhara DF (Pvt.) Limited for the year ended 30th June 2018.

The Company has annexed consolidated financial statements alongwith its standalone financial statements in accordance with the requirements of the International Financial Reporting Standard-10 (Consolidated Financial Statements).

The consolidated financial statements show turnover of Rs.4,896.6 million (last year Rs.6,568.8 million), gross profit of Rs. 778.8 million (last year Rs.1,212.3 million) and profit after tax of Rs. 1,348.3 million (last year Rs.719.2 million).

Dongfeng business has seen commendable growth during the year due to consistency in performance and offering value-for-money to the esteemed customers.

Going forward, the brand is expecting accelerating demand from Oil Sector due to fleet replacement as a result of OGRA requirements and infrastructural projects in pipeline. Taking this into consideration, we have been introducing new variants to comply with the upcoming market requirements.

Considering the growing business of Dongfeng trucks, together with the impact of recently introduced JAC and Renault Trucks, we are confident to offer added value to our stakeholders.

For and on behalf of the Board of Directors

Ahmed Kuli Khan Khattak

+ amy

Chief Executive Officer

Karachi

Dated: 19th September, 2018

Syed Haroon Rashid
Director

# مجموعی مالیاتی گوشوارول پر ڈائر یکٹران کی ربورٹ

گندھارا نسان کمیٹٹر (GNL) اور اس کی ذیلی سمپنی گندھارا ڈی ایف (پرائیویٹ) کمیٹٹر کے مجموعی مالیاتی گوشواروں برائے محتتمہ سال 30 جون 2018 پیش کرتے ہوئے ڈائر یکٹران اظہار مسرت کرتے ہیں۔

کمپنی نے اپنے مالیاتی گوشواروں کے ساتھ مجموعی مالیاتی گوشوارے منسلک کردئیے ہیں جو کہ عالمی معیاری رپورٹنگ کے معیار نمبر 10 کے مطابق منسلک کرنا ضروری ہیں

منسلک کردئیے ہیں جو کہ عالمی معیاری ربورٹنگ کے معیار نمبر 10 کے مطابق منسلک کرنا ضروری ہیں

مجموعی مالیاتی گوشوارے میں فروخت 4,896.6 ملین روپے (گزشتہ سال 6,568.8 ملین روپے)، خام منافع 778.8 ملین روپے (گزشتہ سال 1.212.3 ملین روپے) رہا۔ 1.212.3 ملین روپے) اور منافع بعد از ٹیکس 1,348.3 ملین روپے (گزشتہ سال 719.2 ملین روپے) رہا۔

کار کردگی میں تسلسل اور معزز گاہوں کی رقم کے عوض انہیں بہترین مصنوعات کی فراہمی کی وجہ سے سال کے دوران ڈونگ فینگ کی کاروباری سر گرمی قابل تعریف رہی۔

مزیر بر آن میل ترسیل کی مارکیٹ میں اوگراکی مطلوبات کے مطابق بیڑے میں نئی گاڑیوں کی شمولیت اور زیر بھیل بنیادی ڈھانچے کے نئے پروجیکٹس کی وجہ سے ہمارے برانڈ کی طلب تیزی سے بڑھتی جارہی ہے۔ اس بات کو مد نظر رکھتے ہوئے ہم نئی اقسام کی گاڑیاں متعارف کرارہے ہیں۔ ہیں۔

ڈونگ فینگ ٹرکس کے بڑھتے ہوئے کاروبار اور حال ہی میں متعارف کئے گئے JAC اور رینالٹ ٹرکس کے انژات کے پیش نظر ہمیں قوی امید ہے کہ ہم تمام مستقیدان کو بہترین منفعت فراہم کرنے میں کامیاب ہوجائیں گے۔

برائے و منجانب بورڈ آف ڈائر یکٹرز

م المحمد قلى خان فتك احمد قلى خان فتك چيف ايگز يكؤ آفسر

کراچی مورخه: 19 ستمبر 2018

همس المعلم المسلم المس

# INDEPENDENT AUDITORS' REPORT TO THE MEMBERS OF GHANDARA NISSAN LIMITED

#### Opinion

We have audited the annexed consolidated financial statements of Ghandhara Nissan Limited and its subsidiary (the Group), which comprise the consolidated statement of financial position as at June 30, 2018, and the consolidated statement of profit or loss and other comprehensive income, the consolidated statement of changes in equity and the consolidated statement of cash flows for the year then ended, and notes to the consolidated financial statements, including a summary of significant accounting policies and other explanatory information.

In our opinion, consolidated financial statements give a true and fair view of the consolidated financial position of the Group as at June 30, 2018, and (of) its consolidated financial performance and its consolidated cash flows for the year then ended in accordance with the accounting and reporting standards as applicable in Pakistan.

#### **Basis for Opinion**

We conducted our audit in accordance with International Standards on Auditing (ISAs) as applicable in Pakistan. Our responsibilities under those standards are further described in the Auditor's Responsibilities for the Audit of the Consolidated Financial Statements section of our report. We are independent of the Group in accordance with the International Ethics Standards Board for Accountants' Code of Ethics for Professional Accountants as adopted by the Institute of Chartered Accountants of Pakistan (the Code) and we have fulfilled our other ethical responsibilities in accordance with the Code. We believe that the audit evidence we have obtained is sufficient and appropriate to provide a basis for our opinion.

## Key Audit Matters

Key audit matters are those matters that, in our professional judgment, were of most significance in our audit of the consolidated financial statements of the current period. These matters were addressed in the context of our audit of the consolidated financial statements as a whole, and in forming our opinion thereon, and we do not provide a separate opinion on these matters.

Following are the Key Audit Matters:

#### S.No. Key Audit Matters

#### How the matter was addressed in our audit

#### 1. Compliance with Laws and Regulations and changes in 4th Schedule

The Companies Act, 2017 (the Act, 2017) promulgated on May 30, 2017. The Act, 2017 revised and replaced the Fourth Schedule of the Companies Ordinance, 1984 and brought changes in the presentation and disclosures of the consolidated financial statements by elimination of duplicative disclosures with IFRS disclosure requirements and incorporation of significant additional disclosures. These changes are applicable first time to the Group's consolidated financial statements for the year ended June 30, 2018.

The changes are considered as a key audit matter in view of the extensive impacts on the consolidated financial statements of the Group.

Refer note 2, 6, 7, 10, 14.2, 15.2, 36.2, 44, 46 and 48 of the consolidated financial statements for changes in disclosures made through the Act, 2017.

Our audit procedures in respect of this area included: Obtained an understanding of the related provisions and

schedules of the Act, 2017 applicable to the Group and prepared document to assess the Group's compliance with the disclosure requirements of the Act, 2017;

We discussed the applicable changes with the Group's management and those charged with governance as to whether the Group is in compliance with such changes;

We also maintained a high level of vigilance when carrying out our other audit procedures for indication of non-compliance; and

We ensured that the consolidated financial statements have been prepared in accordance with the approved accounting standards as applicable in Pakistan and the Act, 2017.

#### S.No. Key Audit Matters

#### How the matter was addressed in our audit

### 2. Disposal of investment in an Associated Company and resulting gain

The Holding Company during the year, after approval from its Board of Directors disposed-off 1.1 million shares of Ghandhara Industries Limited - an Associated Company and recorded a gain of Rs.790.62 million. The disposal made for generating cashflows to be used in planned expansion of car plant. We identified this area as key audit matter because the gain on disposal of shares constitutes 48.46% of profit before tax of the Group for the year ended June 30, 2018.

Refer note 2.1 and 9.1.1 of the consolidated financial relation to the disposal of shares. statements.

Our audit procedures in respect of this area included: Reviewed minutes of meeting of the Board of Directors regarding partial disposal of shares in Associated Company;

Verified number of shares disposed, share price and other relevant information from underlying supporting documents:

Performed recalculation for computation of gain on sale of shares; and

We also considered the adequacy of the disclosures made in the consolidated financial statements in relation to the disposal of shares.

#### 3. Stock-in-trade

The Group's stock-in-trade has been increased significantly from Rs.699.54 million at June 30, 2017, to Rs.1,767.58 million at June 30, 2018. During the current financial year, the management increased the stock levels of the Group due to local assembly of JAC trucks and increased business activity of DongFeng. We identified this area as key audit matter because stock-in-trade increased by 152.68% as at June 30, 2018.

Refer note 2.3 and 13 of the consolidated financial statements.

Our audit procedures in respect of this area included: Observation of physical inventory count procedures and compared on a sample basis, physical count with valuations sheets:

Compared on a sample basis specific purchases and directly attributable cost with underlying supporting documents;

Compared the NRV, on a sample basis, to the cost of finished goods to assess whether any adjustments are required to value stocks in accordance with applicable accounting and reporting standards; and

We also considered the adequacy of the disclosures made in the consolidated financial statements.

### Information Other than the Consolidated Financial Statements and Auditor's Report

Management is responsible for the other information. The other information comprises the information included in the Annual Report, but does not include the consolidated financial statements and our auditor's report thereon.

Our opinion on the consolidated financial statements does not cover the other information and we do not express any form of assurance conclusion thereon.

In connection with our audit of the consolidated financial statements, our responsibility is to read the other information and, in doing so, consider whether the other information is materially inconsistent with the consolidated financial statements or our knowledge obtained in the audit or otherwise appears to be materially misstated. If, based on the work we have performed, we conclude that there is a material misstatement of this other information, we are required to report that fact. We have nothing to report in this regard.

# Responsibilities of Management and Board of Directors for the Consolidated Financial Statements

Management is responsible for the preparation and fair presentation of the consolidated financial statements in accordance with the accounting and reporting standards as applicable in Pakistan and Companies Act, 2017 and for such internal control as management determines is necessary to enable the preparation of consolidated financial statements that are free from material misstatement, whether due to fraud or error.

In preparing the consolidated financial statements, management is responsible for assessing the Group's ability to continue as a going concern, disclosing, as applicable, matters related to going concern and using the going concern basis of accounting unless management either intends to liquidate the Group or to cease operations, or has no realistic alternative but to do so.

The Board of Directors are responsible for overseeing the Group's financial reporting process.

## Auditor's Responsibilities for the Audit of the Consolidated Financial Statements

Our objectives are to obtain reasonable assurance about whether the consolidated financial statements as a whole are free from material misstatement, whether due to fraud or error, and to issue an auditor's report that includes our opinion. Reasonable assurance is a high level of assurance, but is not a guarantee that an audit conducted in accordance with ISAs as applicable in Pakistan will always detect a material misstatement when it exists. Misstatements can arise from fraud or error and are considered material if, individually or in the aggregate, they could reasonably be expected to influence the economic decisions of users taken on the basis of these consolidated financial statements.

As part of an audit in accordance with ISAs as applicable in Pakistan, we exercise professional judgment and maintain professional skepticism throughout the audit. We also:

- Identify and assess the risks of material misstatement of the consolidated financial statements, whether due to
  fraud or error, design and perform audit procedures responsive to those risks, and obtain audit evidence that is
  sufficient and appropriate to provide a basis for our opinion. The risk of not detecting a material misstatement
  resulting from fraud is higher than for one resulting from error, as fraud may involve collusion, forgery, intentional
  omissions, misrepresentations, or the override of internal control.
- Obtain an understanding of internal control relevant to the audit in order to design audit procedures that are appropriate in the circumstances, but not for the purpose of expressing an opinion on the effectiveness of the Group's internal control.
- Evaluate the appropriateness of accounting policies used and the reasonableness of accounting estimates and related disclosures made by management.
- Conclude on the appropriateness of management's use of the going concern basis of accounting and, based on the audit evidence obtained, whether a material uncertainty exists related to events or conditions that may cast significant doubt on the Group's ability to continue as a going concern. If we conclude that a material uncertainty exists, we are required to draw attention in our auditor's report to the related disclosures in the consolidated financial statements or, if such disclosures are inadequate, to modify our opinion. Our conclusions are based on the audit evidence obtained up to the date of our auditor's report. However, future events or conditions may cause the Group to cease to continue as a going concern.
- Evaluate the overall presentation, structure and content of the consolidated financial statements, including the disclosures, and whether the financial statements represent the underlying transactions and events in a manner that achieves fair presentation.
- Obtain sufficient appropriate audit evidence regarding the financial information of the entities or business activities within the Group to express an opinion on the consolidated financial statements. We are responsible for the direction, supervision and performance of the group audit. We remain solely responsible for our audit opinion.

We communicate with the Board of Directors regarding, among other matters, the planned scope and timing of the audit and significant audit findings, including any significant deficiencies in internal control that we identify during our audit.

We also provide the Board of Directors with a statement that we have complied with relevant ethical requirements regarding independence, and to communicate with them all relationships and other matters that may reasonably be thought to bear on our independence, and where applicable, related safeguards.

From the matters communicated with the Board of Directors, we determine those matters that were of most significance in the audit of the consolidate financial statements of the current period and are therefore the key audit matters. We describe these matters in our auditor's report unless law or regulation precludes public disclosure about the matter or when, in extremely rare circumstances, we determine that a matter should not be communicated in our report because the adverse consequences of doing so would reasonably be expected to outweigh the public interest benefits of such communication.

The engagement partners on the audit resulting in this independent auditor's report are Farrukh V. Junaidy from Junaidy Shoaib Asad and Raheel Ahmed from ShineWing Hameed Chaudhri & Co.

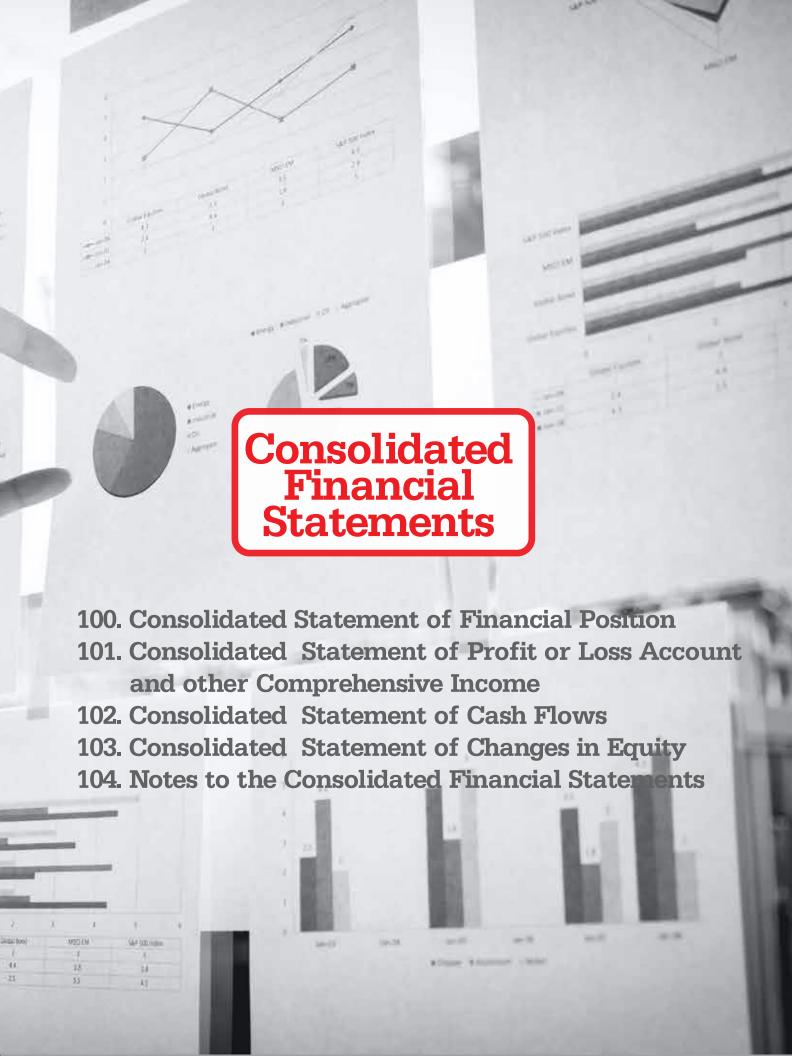
JUNAIDY SHOAIB ASAD
CHARTERED ACCOUNTANTS

KARACHI: SEPTEMBER 19, 2018

CHARTERED ACCOUNTANTS

KARACHI: SEPTEMBER 19, 2018





# CONSOLIDATED STATEMENT OF FINANCIAL POSITION AS AT JUNE 30, 2018

		2018	Restated 2017	Restated July 1, 2016
ASSETS	Note		Rupees in '00	0
Non current assets	7	0.440.000	1 000 000	1 000 040
Property, plant and equipment	7 8	2,140,333	1,992,030 258	1,862,949 344
Intangible assets Long term investments	9	2,900 886,352	857,012	647,079
Long term loans	10	6,972	9,546	9,438
Long term deposits	11	20,735	19,266	17,487
2 3		3,057,292	2,878,112	2,537,297
Current assets				
Stores, spares and loose tools	12	91,767	86,474	68,048
Stock-in-trade	13	1,767,583	699,540	1,249,977
Trade debts	14	1,201,044	516,167	448,895
Loans and advances	15	76,224	51,235	51,993
Deposits and prepayments Investment	16 17	18,931	31,372	23,333
Other receivables	18	100,928 146,617	89,761	158,323
Taxation - net	10	66,965	- 05,701	132,113
Cash and bank balances	19	1,323,012	573,693	394,789
		4,793,071	2,048,242	2,527,471
Non current asset classified as held for sale			137,909	
Total assets		7,850,363	5,064,263	5,064,768
EQUITY AND LIABILITIES				
Share capital and reserves				
Share capital	20	450,025	450,025	450,025
Subscription money against right issue		1,054,319	-	-
Capital reserve				
- share premium	0.4	40,000	40,000	40,000
- surplus on revaluation of fixed assets	21	1,286,608	1,389,904	1,370,097
- Items directly credited to equity by an Associate		70,235 1,396,843	68,426	66,516 1,476,613
Revenue reserve - unappropriated profit		2,966,287	1,498,330 1,818,045	1,306,554
Equity attributable to shareholders of the Holding Company		5,867,474	3,766,400	3,233,192
Non-controlling interest		44	26	11
Total equity		5,867,518	3,766,426	3,233,203
Liabilities				
Non current liabilities				
Liabilities against assets subject to finance lease	22	65,828	92,194	40,177
Long term deposits  Deferred gain on sale and lease back transaction	23 24	9,611	9,611	8,611
Deferred taxation	25	265,416	282,843	274,145
Belefied taxation	20	340,855	384,654	322,944
Current liabilities		0 10,000	00 1,00 1	022,011
Trade and other payables	26	1,429,111	862,747	1,489,973
Accrued mark-up on running finance		9,528	347	136
Running finance under mark-up arrangements	27	153,661	-	-
Current portion of liabilities against assets			06.515	40.050
subject to finance lease	22	39,015	38,313	13,659
Taxation - net		10.675	4,044	1 052
Unclaimed dividend		10,675 1,641,990	7,732 913,183	4,853 1,508,621
Total liabilities		1,982,845	1,297,837	1,831,565
Contingencies and commitments	28	1,302,043	1,207,007	1,001,000
Total equity and liabilities		7,850,363	5,064,263	5,064,768

The annexed notes from 1 to 49 form an integral part of these consolidated financial statements.

Ahmed Kuli Khan Khattak Chief Executive Officer

Director

# CONSOLIDATED STATEMENT OF PROFIT OR LOSS ACCOUNT AND OTHER COMPREHENSIVE INCOME

FOR THE YEAR ENDED JUNE 30, 2018

		2018	2017
	Note	Rupees	s in '000
Revenue	29	4,896,644	6,568,846
Cost of sales	30	(4,117,779)	(5,356,508)
Gross profit		778,865	1,212,338
Distribution cost	31	(66,768)	(54,473)
Administrative expenses	32	(237,699)	(214,224)
Other income	33	861,628	26,567
Other expenses	34	(20,451)	(54,889)
Profit from operations		1,315,575	915,319
Finance cost	35	(31,152)	(9,620)
		1,284,423	905,699
Share of profit of an Associate		346,934	210,870
Profit before taxation		1,631,357	1,116,569
Taxation	36	(283,001)	(397,369)
Profit after taxation		1,348,356	719,200
Other comprehensive income			
Items that will not be reclassified to profit or loss			
Re-measurement of staff retirement benefit obligation		(4,200)	(16,698)
Impact of deferred tax		1,218	5,009
Share of other comprehensive loss of an Associate		(328)	(86)
Effect of change in tax rates on balance			
of revaluation of fixed assets		11,898	-
Other comprehensive income / (loss) for the year - net of tax		8,588	(11,775)
Total comprehensive income for the year		1,356,944	707,425
Attributable to:			
- Shareholders of the Holding Company		1,356,926	707,410
- Non-controlling interest		18	15
		1,356,944	707,425
		_	Restated
	07	Rup	
Earnings per share - basic and diluted	37	29.92	15.96

The annexed notes from 1 to 49 form an integral part of these consolidated financial statements.

Ahmed Kuli Khan Khattak Chief Executive Officer Syed Haroon Rashid
Director

# CONSOLIDATED STATEMENT OF CASH FLOWS FOR THE YEAR ENDED JUNE 30, 2018

	2018 Rupees	2017 s in '000
CASH FLOWS FROM OPERATING ACTIVITIES		
Profit before taxation	1,631,357	1,116,569
Adjustments for non-cash charges and other items:	110.047	07.407
Depreciation and amortisation	110,247	97,407 8,654
Provision for gratuity and compensated absences Interest income	8,120 (16,389)	(9,278)
Loss / (gain) on disposal of property, plant and equipment	293	(3,692)
Gain on disposal of non current assets for sale	(36,802)	(0,002)
Gain on disposal of investment in an Associated Company	(790,615)	-
Unrealised gain on investments	(928)	-
Share of profit of an Associate	(346,934)	(210,870)
Amortization of gain on sale and lease back		
of fixed assets	(6)	(5)
Finance cost	31,152	6,952
Exchange gain - net	(76)	
Operating profit before working capital changes	589,419	1,005,737
(Increase) / decrease in current assets: Stores, spares and loose tools	(5,293)	(10.406)
Stock-in-trade	(1,068,043)	(18,426) 550,437
Trade debts	(684,877)	(67,272)
Loans and advances	(24,989)	758
Deposit and prepayments	12,441	(8,039)
Other receivables	(56,856)	128,162
	(1,827,617)	585,620
Increase / (decrease) in trade and other payables	567,547	(573,615)
Cash (used in) / generated from operations	(670,651)	1,017,742
Gratuity and compensated absences paid	(13,427)	(78,963)
Long term loans - net	2,574	(108) 1,000
Long term deposits - net Finance cost paid	(21,971)	(6,741)
Taxes paid	(358,321)	(247,505)
Net cash (used in) / generated from operating activities	(1,061,796)	685,425
CASH FLOWS FROM INVESTING ACTIVITIES	(1,001,100)	000, 120
Fixed capital expenditure	(246,613)	(334,082)
Intangible assets	(2,980)	-
Proceeds from disposal of property, plant and equipment	177,914	5,986
Proceeds from disposal of investment in an Associated Company	945,230	-
Interest income received	16,389	9,475
Short term investment	(100,000)	-
Long term deposits - net	(1,469)	(1,779)
Dividend received	77,493	51,662
Net cash generated from / (used in) investing activities	865,964	(268,738)
CASH FLOWS FROM FINANCING ACTIVITIES	(40.750)	(45.040)
Lease finances - net	(40,759)	(15,649)
Running finance under mark-up arrangements Dividend paid	153,661 (222,070)	(222,134)
Subscription money against right issue	1,054,319	(222,104)
Net cash generated from / (used in) financing activities	945,151	(237,783)
Net increase in cash and cash equivalents	749,319	178,904
Cash and cash equivalents at beginning of the year	573,693	394,789
Cash and cash equivalents at end of the year	1,323,012	573,693

The annexed notes from 1 to 49 form an integral part of these consolidated financial statements.

Ahmed Kuli Khan Khattak Chief Executive Officer

**Syed Haroon Rashid** Director

# CONSOLIDATED STATEMENT OF CHANGES IN EQUITY FOR THE YEAR ENDED JUNE 30, 2018

	Share capital	Subscription money against right issue	Share premi -um	Items directly credited to equity by an Associate	Unappro- priated profit	Surplus on revaluation of fixed assets	Total	Non - controlling interest
				Rupees ir	יייייי 000' ר			
Balance as at July 1, 2016 - as								
previously stated	450,025	-	40,000	66,516	1,306,554	-	1,863,095	11
Effect of restatement - note 6			-			1,370,097	1,370,097	
Balance as at July 1, 2016 - as restated	450,025	-	40,000	66,516	1,306,554	1,370,097	3,233,192	11
Transactions with owners,								
recognised directly in equity								
Final dividend for the year ended June 30,								
2016 at the rate of Rs.5.00 per share	-	-	-	-	(225,013)	-	(225,013)	-
Total comprehensive income for								
the year ended June 30, 2017								
Profit for the year	-	-	-	-	719,185	-	719,185	15
Other comprehensive loss	-	-	-	-	(11,775)	-	(11,775)	-
	-	-	-	-	707,410	-	707,410	15
Share of surplus arise due to revaluation of an Associated Company	-	-	-	-	-	50,811	50,811	-
Transfer from surplus on revaluation of								
fixed assets on account of incremental								
depreciation - net of deferred tax	-	-	-	-	29,094	(29,094)	-	-
Effect of item directly credited in equity								
by an Associated Company	-	-	-	1,910	-	(1,910)	-	-
Balance as at June 30, 2017 - as restated	450,025		40,000	68,426	1,818,045	1,389,904	3,766,400	26
Transaction with owners,								
recognised directly in equity								
Final dividend for the year ended June 30,								
2017 at the rate of Rs.5.00 per share	-	-	-	-	(225,013)	-	(225,013)	-
Total comprehensive income for								
the year ended June 30, 2018				,				
Profit for the year	-	-	-	-	1,348,338	-	1,348,338	18
Other comprehensive (loss) / income	-	-	-		(3,310)	11,898	8,588	-
	-	-	-	-	1,345,028	11,898	1,356,926	18
Share of surplus pertain to investment								
disposed-off of an Associated Company	-	-	-	-	-	(85,158)	(85,158)	-
Transfer from surplus on revaluation of								
fixed assets on account of incremental								
depreciation - net of deferred tax	-	-	-	-	28,227	(28,227)	-	-
Effect of item directly credited in equity by								
an Associated Company	-	-	-	1,809	_	(1,809)		
Gross subscription money received	-	1,068,306	-	-	-	-	1,068,306	-
Issuance cost	-	(13,987)	-	-	-	-	(13,987)	-
		1,054,319	-		-		1,054,319	
Balance as at June 30, 2018	450,025	1,054,319	40,000	70,235	2,966,287	1,286,608	5,867,474	44

The annexed notes from 1 to 49 form an integral part of these consolidated financial statements.

**Ahmed Kuli Khan Khattak** Chief Executive Officer

**Syed Haroon Rashid** Director

## NOTES TO THE CONSOLIDATED FINANCIAL STATEMENTS

FOR THE YEAR ENDED JUNE 30, 2018

#### 1. THE GROUP AND ITS OPERATIONS

1.1 The Group consists of Ghandhara Nissan Limited (the Holding Company) and Ghandhara DF (Private) Limited (the Subsidiary Company).

#### 1.2 **Ghandhara Nissan Limited**

Ghandhara Nissan Limited (the Holding Company) was incorporated on August 8, 1981 in Pakistan as a private limited company and subsequently converted into a public limited company on May 24, 1992. The registered office of the Holding Company is situated at F-3, Hub Chowki Road, S.I.T.E., Karachi. Its manufacturing facilities are located at Port Qasim, Karachi and regional offices in Lahore and Rawalpindi. The Holding Company's shares are listed on Pakistan Stock Exchange Limited. Bibojee Services (Private) Limited is the ultimate holding company of the Group.

The principal business of the Holding Company is assembly / progressive manufacturing of vehicles including JAC Trucks, import and sale of Nissan, Dongfeng and Renault vehicles in Completely Built-up condition and assembly of other vehicles under contract agreement.

#### 1.3 **Ghandhara DF (Private) Limited**

Ghandhara DF (Private) Limited (the Subsidiary Company) was incorporated on June 25, 2013 in Pakistan as a private limited company. The registered office of the Subsidiary Company is situated at F-3, Hub Chowki Road, S.I.T.E., Karachi. It has outsourced assembly of the vehicles to the Holding Company.

The Subsidiary Company has cooperation agreement with DongFeng Commercial Vehicles Limited dated December 11, 2013 as well as 'Motor Vehicles & Related Products Distribution' agreements with Wuhan DongFeng Foreign Trade Company Limited (a subsidiary company of DongFeng Automobile Company Limited) dated January 24, 2014.

#### 2. **SUMMARY OF SIGNIFICANT TRANSACTIONS AND EVENTS**

#### Disposal of 1.1 million shares of an Associated Company 2.1

During the year, the Holding Company has disposed-off 1.1 million shares of Ghandhara Industries Limited - an associated company for the purpose of expansion of car plant. Refer note 9.1.1 for detailed information.

#### 2.2 Subscription money against right issue

During the year, the Board of Directors in their meeting held on April 24, 2018 approved issue of 12,000,000 right shares of Rs.100 each (including premium of Rs.90 per right share) in proportion of 26.67 shares for every 100 shares held as at May 15, 2018. At June 30, 2018, the Holding Company received 1,068.31 million against the above right issue in a separate bank account maintained with Summit Bank Limited (Refer note 19).

#### 2.3 Introduction of JAC trucks

The Group initially started import and marketing of JAC trucks in CBU condition. It was followed by local assembly of JAC units in CKD condition. The sales from JAC trucks constitute 15.39% of sales. The JAC trucks constitutes 22.30% of stock-in-trade.

#### 2.4 Companies Act, 2017

Due to applicability of the Companies Act, 2017, the amounts reported for equity for the previous years have been restated. Refer note 6 for detailed information.

#### 2.5 For details on performance review of the Group, refer Directors' Report.

#### 3. **BASIS OF PREPARATION**

#### 3.1 Statement of compliance

These financial statements have been prepared in accordance with the accounting and reporting standards as applicable in Pakistan. The accounting and reporting standards applicable in Pakistan comprise:

## NOTES TO THE CONSOLIDATED FINANCIAL STATEMENTS

FOR THE YEAR ENDED JUNE 30, 2018

- International Financial Reporting Standards (IFRS) issued by the International Accounting Standards Board (IASB) as notified under the Companies Act, 2017;
- Islamic Financial Accounting Standards (IFAS) issued by the Institute of Chartered Accountants of Pakistan as notified under the Companies Act, 2017; and
- Provision of and directives issued under the Companies Act, 2017.

Where provision of and directives issued under the Companies Act, 2017 differ from the IFRS, the provision of and directives issued under the Companies Act, 2017 have been followed.

#### 3.2 Basis of consolidation

These consolidated financial statements include the financial statements of Holding Company and its Subsidiary Company. The Holding Company's direct interest in the Subsidiary Company is 99.99% as at June 30, 2018 and June 30, 2017.

Subsidiary is an entity over which the Group has the power to govern the financial and operating policies generally accompanying a shareholding of more than one half of the voting rights. The existence and effect of potential voting rights that are currently exercisable or convertible are considered when assessing whether the Group controls another entity. Further, the Group also considers whether:

- it has power to direct the relevant activities of the subsidiary;
- is exposed to variable returns from the subsidiary; and
- decision making power allows the Group to affects its variable returns from the subsidiary.

Subsidiary is fully consolidated from the date on which control is transferred to the Group and is de-recognized from the date the control ceases.

Inter-company transactions, balances, income and expenses on transactions between group companies are eliminated. Profits and losses (unrealized) are also eliminated.

#### 3.3 Transactions and non-controlling interests

The Group treats transactions with non-controlling interests that do not result in loss of control as transactions with equity owners of the Group. The difference between fair value of any consideration paid and the relevant share acquired of the carrying value of net assets of the subsidiary is recorded in equity. Gains or losses on disposals to non-controlling interests are also recorded in equity.

#### 3.4 Functional and presentation currency

These consolidated financial statements are presented in Pakistan Rupees which is the functional currency of the Group and figures are rounded off to the nearest thousand of rupees unless otherwise specified.

#### 3.5 Changes in accounting standards and interpretations

### 3.5.1 Standards and amendments to approved accounting standards effective in current year

New and amended standards mandatory for the first time for the financial year beginning July 1, 2017:

(a) Amendments to IAS 7, 'Statement of cash flows' are applicable for annual periods beginning on or after January 1, 2017. The amendment requires disclosures that enable users of financial statements to evaluate changes in liabilities arising from financing activities, including both changes arising from cash flow and non-cash changes.

## NOTES TO THE CONSOLIDATED FINANCIAL STATEMENTS

FOR THE YEAR ENDED JUNE 30, 2018

- (b) Amendment to IAS 12, 'Income taxes' is applicable on annual periods beginning on or after January 1, 2017. The amendment clarifies deferred tax treatment for debt instrument and also addresses guestions regarding determination of future taxable profit for the recognition test of deferred tax.
- (c) The Companies Act, 2017, promulgated last year, is applicable on the presentation of the financial statements for the current year. The Companies Act, 2017 has also revised the 4th Schedule to the Companies Ordinance, 1984 and brought changes in the presentation and disclosures of financial statement of the listed companies. These changes are applicable on the financial statements for the year ended June 30, 2018.

The other new standards, amendments to approved accounting standards and interpretations that are mandatory for the financial year beginning on July 1, 2017 are considered not to be relevant or to have any significant effect on the Group's financial reporting and operations.

#### 3.5.2 Standards, amendments to approved accounting standards and interpretations that are not yet effective and have not been early adopted by the Group

The following new standards and amendments to approved accounting standards are not effective for the financial year beginning on July 1, 2017 and have not been early adopted by the Group:

- (a) IFRS 9, 'Financial instruments' is applicable in Pakistan on accounting periods beginning on or after July 1, 2018. IASB has published the complete version of IFRS 9, 'Financial instruments', which replaces the guidance in IAS 39. This final version includes requirements on the classification and measurement of financial assets and liabilities; it also includes an expected credit losses model that replaces the incurred loss impairment model currently being used. The standard not likely to have material impact on the Group's financial statements.
- (b) IFRS 15, 'Revenue from contracts with customers' is applicable in Pakistan on accounting periods beginning on or after July 1, 2018. The IASB has issued a new standard for the recognition of revenue. This will replace IAS 18 which covers contracts for goods and services and IAS 11 which covers construction contracts. The new standard is based on the principle that revenue is recognised when control of a good or service transfers to a customer - so the notion of control replaces the existing notion of risks and rewards. The standard permits a modified retrospective approach for the adoption. Under this approach entities will recognise transitional adjustments in retained earnings on the date of initial application (e.g. July 1, 2018), i.e. without restating the comparative period. They will only need to apply the new rules to contracts that are not completed as of the date of initial application. The Group has yet to assess the full impact of this standard on its financial statements.
- Amendment to IAS 12 'Income taxes' as part of annual improvement 2015-2017 cycle is applicable on accounting (c) periods beginning on or after January 1, 2019. The amendment clarifies that all income tax consequences of dividends (including payments on financial instruments classified as equity) are recognised consistently with the transactions that generated the distributable profits - i.e. in profit or loss, other comprehensive income or equity. The amendment is not likely to have material impact on the Company's financial statements.
- (d) Amendments to IAS 23 'Borrowing Costs' as part of annual improvement 2015-2017 cycle is applicable on accounting periods beginning on or after January 1, 2019. The amendments clarify that the general borrowings pool used to calculate eligible borrowing costs excludes only borrowings that specifically finance qualifying assets that are still under development or construction. Borrowings that were intended to specifically finance qualifying assets that are now ready for their intended use or sale - or any non qualifying assets - are included in that general pool. This amendment will be applied prospectively to borrowing costs incurred on or after the date an entity adopts the amendments. The amendments are not likely to have material impact on the Group's financial statements.
- IFRIC 22 'Foreign Currency Transactions and Advance Consideration' is applicable for annual periods beginning on or (e) after January 1, 2018. The interpretation clarifies which date should be used for translation when a foreign currency transaction involves an advance payment or receipt. The related item is translated using the exchange rate on the date that the advance foreign currency was paid or received and the prepayment or deferred income recognised. The interpretation is not expected to have a material impact on the Company's financial statements.
- (f) IFRIC 23 'Uncertainty over Income Tax Treatment' is applicable for annual periods beginning on or after January 1, 2019. The interpretation clarifies the accounting for income tax when there is uncertainty over income tax treatment under IAS12. The interpretation requires the uncertainty over tax treatment be reflected in the measurement of current and deferred tax. The interpretation is not expected to have a material impact on the Group's financial statements.

### FOR THE YEAR ENDED JUNE 30, 2018

There are a number of other standards, amendments and interpretations to the published standards that are not yet effective and are also not relevant to the Group and, therefore, have not been presented here.

### **BASIS OF MEASUREMENT** 4.

- 4.1 These consolidated financial statements have been prepared under the historical cost convention, except for certain classes of property, plant and equipment which have been included at revalued amounts and provision for gratuity which is carried at present value of defined benefit obligation net of fair value of plan assets.
- 4.2 The preparation of consolidated financial statements in conformity with approved accounting standards requires management to make judgments, estimates and assumptions that affect the application of accounting policies and the reported amounts of assets, liabilities, income and expenses. Actual results may differ from these estimates.

Estimates and underlying assumptions are reviewed on an on-going basis. Revisions to accounting estimates are recognised in the period in which the estimate is revised and in any future periods affected.

The areas where various assumptions and estimates are significant to the Group's financial statements or where judgment was exercised in application of accounting policies are as follows:

- (i) Estimate of useful lives and residual values of property, plant & equipment and intangible assets (notes 5.1 and 5.2)
- (ii) Stock-in-trade (note 5.6)
- (iii) Provision for staff benefits (note 5.11)
- (iv) Provision for warranty (note 5.13)
- (v) Provision for taxation (note 5.15)

#### SIGNIFICANT ACCOUNTING POLICIES 5.

The principal accounting policies applied in the preparation of these financial statements are set out below. These polices have been consistently applied to all the years presented, unless otherwise stated.

#### 5.1 Property, plant and equipment

### 5.1.1 Operating fixed assets **Owned assets**

Operating fixed assets except for freehold land, building on freehold land and plant & machinery are stated at cost less accumulated depreciation and impairment loss, if any. Freehold land is stated at revalued amount and building on freehold land and plant & machinery are stated at revalued amounts less accumulated depreciation. Cost includes expenditure that is directly attributable to the acquisition of the asset.

### Subsequent cost

Subsequent cost are included in the asset's carrying amount or recognised as a separate asset, as appropriate, only when it is probable that future economic benefits associated with the item will flow to the entity and its cost can be reliably measured. Cost incurred to replace a component of an item of operating fixed assets is capitalised and the asset so replaced is retired from use. Normal repairs and maintenance are charged to the consolidated profit or loss during the period in which they are incurred.

### **Depreciation**

Depreciation on all items of operating fixed assets other than freehold land is charged to profit or loss applying the reducing balance method at the rates stated in note 7.1. Depreciation on additions to operating fixed assets is charged from the month in which an asset is acquired or capitalised while no depreciation is charged for the month in which the asset is disposed-off.

The depreciation method and useful lives of items of operating fixed assets are reviewed periodically and altered if circumstances or expectations have changed significantly. Any change is accounted for as a change in accounting estimate by changing depreciation charge for the current and future periods.

FOR THE YEAR ENDED JUNE 30, 2018

### **Disposal**

Gains or losses on disposal or retirement of fixed assets are determined as the difference between the sale proceeds and the carrying amounts of assets and are included in the consolidated profit or loss.

### Revaluation of assets

Revaluation is carried out with sufficient regularity to ensure that the carrying amount of assets does not differ materially from the fair value. Any Surplus on revaluation of fixed assets is recognised in other comprehensive income and presented as a separate component of equity as "Surplus on revaluation of fixed assets", except to the extent that it reverses a revaluation decrease for the same asset previously recognised in profit or loss, in which case the increase is credited to profit or loss to the extent of the decrease previously charged. Any decrease in carrying amount arising on the revaluation of operating fixed assets is charged to profit or loss to the extent that it exceeds the balance, if any, held in the revaluation surplus on operating fixed assets relating to a previous revaluation of that asset. The revaluation reserve is not available for distribution to the Group's shareholders.

### Leased assets

Fixed assets acquired by way of finance lease are stated at an amount equal to the lower of its fair value and present value of the minimum lease payments at inception of the lease less accumulated depreciation and impairment losses, if any.

### **Impairment**

The Group assesses at each reporting date whether there is any indication that operating fixed assets may be impaired. If such indication exists, the carrying amounts of such assets are reviewed to assess whether they are recorded in excess of their recoverable amount. Where carrying values exceed the respective recoverable amount, assets are written down to their recoverable amounts and the resulting impairment loss is taken to consolidated profit or loss except for impairment loss on revalued assets, which is adjusted against related revaluation surplus to the extent that the impairment loss does not exceed the surplus on revaluation of that asset.

### 5.1.2 Capital work-in-progress

Capital work-in-progress is stated at cost less identified impairment loss, if any. All expenditure connected with specific assets incurred during installation and construction period are carried under capital work-in-progress. These are transferred to specific assets as and when assets are available for use.

### 5.2 Intangible assets

Intangible assets are stated at cost less accumulated amortisation and impairment loss, if any.

Cost associated with developing or maintaining computer software programs are recognised as an expense as incurred. Costs that are directly associated with identifiable and unique software products controlled by the Group and will probably generate economic benefits exceeding costs beyond one year, are recognised as intangible assets. Direct costs include staff cost, costs of the software development team and an appropriate portion of relevant overheads.

### Subsequent expenditure

Expenditure which enhance or extend the performance of computer software programs beyond their original specifications are recognised as capital improvement and added to the original cost of the software.

### **Amortisation**

Intangible assets are amortised using the reducing balance method at the rate stated in note 8.

FOR THE YEAR ENDED JUNE 30, 2018

### 5.3 Non current assets held for sale

Non current assets are classified as assets held for sale when their carrying amount is to be recovered principally through a sale transaction rather than continuing use and sale is considered highly probable. They are stated at the lower of carrying amount and fair value less cost to sell.

### 5.4 Investments

### 5.4.1 Investments in an Associated Company

Investment in an Associate is accounted for using the equity method of accounting. Under the equity method, the investment is initially recognised at cost, and the carrying amount is increased or decreased to recognise the Group's share of profit or loss of the investee after the date of acquisition.

The Group's share of post acquisition profit or loss is recognised in the consolidated profit or loss, and its share of post acquisition movements in other comprehensive income is recognised in consolidated other comprehensive income with the corresponding adjustment to the carrying amount of the investment. When the Group's share of losses in an Associate equals or exceeds its interest in the Associate the Group does not recognise further losses, unless it has incurred legal or constructive obligations or made payments on behalf of the Associate.

The Group determines at each reporting date whether there is any objective evidence that the investment in the Associate is impaired. If this is the case, the Group calculates the amount of impairment as the difference between the recoverable amount of the Associate and its carrying value and recognises the amount adjacent to share of profit / loss of an Associate in the consolidated profit or loss.

### 5.4.2 Held to maturity

Held to maturity investments are non derivative financial assets with fixed or determinable payments and fixed maturity with a positive intention and ability to hold to maturity. They are included in non current assets unless the investment matures or management intends to dispose-off it within 12 months of the end of the reporting date.

Subsequent to initial recognition held to maturity investments are carried at amortised cost using the effective interest method. Interest on held to maturity investments is calculated using the effective interest method and is recognised in the consolidated profit or loss.

### 5.4.3 Available for sale

Investments which are intended to be held for an undefined period of time but may be sold in response to the need for liquidity or changes in interest rates are classified as available for sale.

Subsequent to initial recognition at cost, these are re-measured at fair value, with any resultant gain or loss being recognised in consolidated other comprehensive income. Gains or losses on available for sale investments are recognised in consolidated other comprehensive income until the investments are sold or disposed-off, or until the investments are determined to be impaired, at that time cumulative gain or loss previously reported in consolidated other comprehensive income is included in current period's consolidated profit or loss.

### 5.5 Stores, spares and loose tools

Stores, spares and loose tools are stated at the cost which is based on weighted average cost less provision for obsolescence, if any. Items in transit are stated at cost comprising of invoice value plus other charges thereon accumulated upto the reporting date.

FOR THE YEAR ENDED JUNE 30, 2018

### 5.6 Stock-in-trade

These are valued at lower of cost and net realisable value. The cost of various classes of stock-in-trade is determined as follows:

### **Stock category**

Complete Knock Down Kits (CKD)

Complete Built-up Units (CBU)

Local raw materials

Work-in-process and finished goods

Stock-in-transit

### **Valuation method**

Specific cost identification

Specific cost identification

At cost on weighted average basis.

At cost which comprises of raw materials, import incidentals, direct labour and appropriate portion of manufacturing overheads.

At invoice price plus all charges paid thereon upto the reporting date.

Net realisable value signifies the estimated selling price in the ordinary course of business less costs necessary to be incurred in order to make the sale.

### 5.7 Trade debts and other receivables

Trade debts are initially recognised at original invoice amount which is the fair value of consideration to be received in future and subsequently carried at cost less provision for doubtful debts, if any. Carrying amounts of trade and other receivables are assessed at each reporting date and a provision is made for doubtful receivables when collection of the amount is no longer probable. Debts considered irrecoverable are written-off.

### 5.8 Loans and receivables

Loans and receivables are non-derivative financial assets with fixed or determinable payments that are not quoted in an active market. They are included in current assets, except for maturities outstanding for more than 12 months as at the reporting date, in which case, they are classified as non current assets.

### 5.9 Cash and cash equivalents

Cash and cash equivalents are carried in the statement of financial position at cost. For the purpose of statement of cash flows, cash and cash equivalents include cash and bank balances, deposits held at call with banks and other short term highly liquid investments with original maturities of three months or less.

### 5.10 Mark-up bearing loans and borrowings

Mark-up bearing loans and borrowings are recorded at the proceeds received. Finance charges are accounted for on accrual basis.

### 5.11 Staff benefits - The Holding Company

### 5.11.1 Defined benefit plan

The Holding Company operates funded gratuity scheme which defines the amount of benefit that an employee will receive on retirement subject to minimum qualifying period of service under the scheme. The amount of retirement benefit is usually dependent on one or more factors such as age, years of service and salary. Provision for gratuity is made annually to cover obligation under the scheme in accordance with the actuarial recommendations. Latest actuarial valuation was conducted on June 30, 2018 on the basis of the projected unit credit method by an independent Actuary. The liability recognised in the consolidated statement of financial position in respect of defined benefit plan is the present value of the defined benefit obligation at the end of the reporting period less the fair value of plan assets.

The amount arising as a result of re-measurement is recognised in the consolidated statement of financial position immediately, with a charge or credit to consolidated other comprehensive income in the periods in which they occur. Past-service cost, if any, are recognised immediately in income.

FOR THE YEAR ENDED JUNE 30, 2018

### 5.11.2 Defined contribution plan

The Holding Company operates defined contribution plan (i.e. recognised provident fund scheme) for all its permanent employees. The Company and the employees make equal monthly contributions to the fund at the rate of 8.33% of the basic salary and cost of living allowance. The assets of the fund are held separately under the control of trustees.

### 5.12 Trade and other payables

Trade and other payables are stated at their cost which is the fair value of the consideration to be paid in future for goods and services, whether or not billed.

### 5.13 Warranty obligations

The Group recognises the estimated liability, on an accrual basis, to repair parts of trucks under warranty at the reporting date, and recognises the estimated product warranty costs in consolidated profit or loss when the sale is recognised.

### 5.14 Research and development cost

Research and development cost is charged in the year in which it is incurred. Development costs previously charged to income are not recognised as an asset in the subsequent period.

### 5.15 Taxation

Income tax expense represents the sum of current tax payable, adjustments, if any, to provision for tax made in previous years arising from assessments framed during the year for such years and deferred tax.

### Current

Provision of current tax is based on the taxable income for the year determined in accordance with the prevailing law for taxation of income. The charge for current tax is calculated using prevailing tax rates or tax rates expected to apply to the profit for the year, if enacted.

### **Deferred**

Deferred tax is accounted for using the balance sheet liability method in respect of all temporary differences arising from differences between the carrying amounts of assets and liabilities in the consolidated financial statements and the corresponding tax base used in the computation of the taxable profit.

Deferred tax liabilities are generally recognised for all taxable temporary differences and deferred tax assets are recognised to the extent that it is probable that taxable profit shall be available against which the deductible temporary differences, unused tax losses and tax credits can be utilised.

Deferred tax is calculated at the rates that are expected to apply to the period when the differences reverse based on tax rates that have been enacted or substantively enacted by the reporting date. Deferred tax is charged or credited in the consolidated profit or loss, except in the case of items credited or charged to equity in which case it is included in equity.

### 5.16 Financial assets and liabilities

Financial assets and financial liabilities are recognised at the time when the Group becomes a party to the contractual provisions of the instrument and derecognised when the Group loses control of contractual rights that comprise the financial assets and in the case of financial liabilities when the obligation specified in the contract is discharged, cancelled or expired. Any gain or loss on derecognition of financial assets and financial liabilities is included in the consolidated profit or loss for the year.

FOR THE YEAR ENDED JUNE 30, 2018

Financial instruments carried on the consolidated statement of financial position includes long term loans, long term deposits, trade debts, loans & advances, short term deposits, accrued interest / mark-up, investments, other receivables, cash and bank balances, liabilities against assets subject to finance lease, long term deposits, trade and other payables, accrued mark-up, running finance under mark-up arrangements. All financial assets and liabilities are initially measured at cost, which is the fair value of consideration given and received respectively. These financial assets and liabilities are subsequently measured at fair value, amortised cost or cost as the case may be. The particular recognition methods adopted are disclosed in the individual policy statements associated with each item.

### 5.17 Off-setting of financial assets and liabilities

Financial assets and liabilities are offset and the net amount reported in the consolidated statement of financial position when there is a legally enforceable right to offset the recognised amounts and there is an intention to settle on a net basis or realise the asset and settle the liability simultaneously. The legally enforceable right must not be contingent on future events and must be enforceable in the normal course of business and in the event of default, insolvency or bankruptcy of the counter party.

### 5.18 Provisions, contingent assets and contingent liabilities

Provisions are recognised when the Group has a present legal or constructive obligation as a result of past event and it is probable that an outflow of resources embodying economic benefits will be required to settle the obligation and a reliable estimate of the obligation can be made. Provisions are reviewed at each reporting date and adjusted to reflect the current best estimate.

Contingent assets are not recognised and are also not disclosed unless an inflow of economic benefits is probable and contingent liabilities are not recognised and are disclosed unless the probability of an outflow of resources embodying economic benefits is remote.

### 5.19 Revenue recognition

Revenue is recognised to the extent that it is probable that the economic benefits will flow to the Group and the amount of revenue can be measured reliably. Revenue is measured at the fair value of the consideration received or receivable and is reduced for allowances such as taxes, sales returns, commission and discount. Revenue from different sources is recognised on the following basis:

### **Trading**

- Vehicles are treated as sold when invoiced and delivered. Commission income is recognised on the basis of shipment.
- Spare part sales are recorded on the basis of dispatches made to the customers.

### Manufacturing

- Vehicles are treated as sold when invoiced and dispatched to customers.

### Other

- Return on bank deposits and term deposit receipts is accounted for an accrual basis.
- Dividend income is recognised when the right to receive payment is established.

### 5.20 Borrowing cost

Borrowing costs directly attributable to the acquisition, construction or production of qualifying assets, which are assets that necessarily take a substantial period of time to get ready for their intended use are added to the cost of those assets, until such time as the assets are substantially ready for their intended use. All other borrowing costs are charged to income in the period in which they are incurred.

FOR THE YEAR ENDED JUNE 30, 2018

### 5.21 Foreign currency translation

Transactions in foreign currencies are translated into reporting currency at the rates of exchange prevailing on the date of transactions. Monetary assets and liabilities denominated in foreign currencies are translated into reporting currency equivalents using year end foreign exchange rates. Non monetary assets and liabilities are translated using exchange rate that existed when the values were determined. Exchange differences on foreign currency translations are taken to consolidated profit or loss currently.

### 5.22 Impairment loss

The carrying amounts of the Group's assets are reviewed at each reporting date to identify circumstances indicating occurrence of impairment loss or reversal of provisions for impairment losses. If any indications exist, the recoverable amounts of such assets are estimated and impairment losses or reversals of impairment losses are recognised in the consolidated profit or loss. Reversal of impairment loss is restricted to the original cost of the asset.

### 5.23 Earnings per share

The Group presents basic and diluted earnings per share (EPS) data for its ordinary shares. Basic EPS is calculated by dividing the consolidated profit or loss attributable to ordinary shareholders of the Holding Company by the weighted average number of ordinary shares outstanding during the period.

### 5.24 Segment reporting

Segment information is presented on the same basis as that used for internal reporting purposes by the Chief Operating Decision Maker, who is responsible for allocating resources and assessing performance of the operating segments. On the basis of its internal reporting structure, the Group considers itself to be a single reportable segment.

### 5.25 Dividend and appropriation to reserves

Dividend and other appropriations to reserves are recognised in the period in which they are approved.

### 6. CHANGE IN ACCOUNTING POLICY

During the year, the Group changed its accounting policy for the surplus on revaluation of fixed assets, after enactment of the Companies Act, 2017, which has not carried forward requirement of disclosing the surplus on revaluation of fixed assets as a separate item below equity. Accordingly, in accordance with the requirements of International Accounting Standard - IAS 16, 'Property, plant and equipment', surplus on revaluation of fixed assets would now be presented within equity. The new accounting policy is explained in note 5.1.1.

The change in accounting policy has been accounted for retrospectively in accordance with the requirements of IAS 8 'Accounting policies, changes in accounting estimates and errors' and comparative figures have been restated.

The effect of the change is recognition and presentation of Rs.1,370 million for surplus on revaluation of fixed assets as a capital reserve i.e. separate component of equity and derecognition of surplus on revaluation of fixed assets of Rs.1,370 million, previously presented below equity in the statement of financial position. There is no impact of change in accounting policy on consolidated statement of profit or loss and other comprehensive income and statement of cash flows.

# NOTES TO THE CONSOLIDATED FINANCIAL STATEMENTS FOR THE YEAR ENDED JUNE 30, 2018

		As	at July 1, 20	16	As	As at June 30, 20		
		As previously stated	Effect of restatement	As restated	As previously stated	Effect of restatement	As restated	
		F	Rupees in '00	0	F	Rupees in '00	0	
	Impact on statement of financial position							
	Surplus on revaluation of fixed assets (below equity)	1,370,097	(1,370,097)	-	1,389,904	(1,389,904)	-	
	Surplus on revaluation of fixed assets (within equity)	-	1,370,097	1,370,097	-	1,389,904	1,389,904	
	Impact on statement of changes in equity							
	Surplus on revaluation of leasehold land	-	1,370,097	1,370,097	-	1,389,904	1,389,904	
7.	PROPERTY, PLANT AND EQUIPMENT							
					Note	2018 Rupees	2017 in '000	
	Operating fixed assets				7.1	1,947,962	1,928,917	
	Capital work-in-progress includes:							
	Building					120,703	50,637	
	Plant and machinery					55,686	5,797	
	Furniture and fixtures					2,587	-	
	Vehicles					9,795	6,679	
	Computers					3,600	-	
						192,371	63,113	
						2,140,333	1,992,030	

# NOTES TO THE CONSOLIDATED FINANCIAL STATEMENTS FOR THE YEAR ENDED JUNE 30, 2018

	ú	n
٠	;	ī
	ì	ř
	ĕ	4
	×	;
	•	•
Ī	ζ	2
	ç	Ų
	2	5
١	۰	
	ζ	3
	g	
١	i	
i	Ċ	ō
	5	
	S	Ļ
C		)

	Freehold	Leasehold	Building	Leasehold		::	Furniture	Vehicles	sels	1 3	- 590		
	land (note 7.2)	land (note 7.2)	on freehold land	improve- ments	Plant and machinery	Assembly jigs	and fixtures	Owned	Leased	Other equipment	Office	Computers	Total
						Rupe	Rupees in '000						
At July 1, 2016 Revaluation / cost	498,938	177,724	675,883	1	624,874	60,317	3,440	70,304	65,762	9,532	6,328	12,688	2,205,790
callidated depleciation		(13,702)	(00,00)		(123,023)	(+0,001)	(2,030)	(+0,010)	(060,01)	(0,96,0)	(5,505)	(186,01)	(240,000)
Net book value	498,938	157,939	609,985		501,845	12,310	810	24,228	47,664	552	823	2,091	1,857,185
Year ended June 30, 2017 Opening net book value Additions	498,938	157,939 207,980	609,985	1 1	501,845 39,442	12,310	810 14,710	24,228 4,300	47,664 32,523	552 6,188	823 3,042	2,091	1,857,185 309,256
sposais - cost - accumulated depreciation			1 1					(9,613)				(56)	(9,669)
Assets classified as held for sale		,	,	,	,	] ,	,	(2,265)		j '	,	(29)	(2,294)
<ul><li>cost</li><li>accumulated depreciation</li></ul>		(162,724) 24,815		1 1									(162,724) 24,815
		(137,909)						j		į .			(137,909)
Depreciation charge	1	(17,527)	(30,499)	•	(26,142)	(2,462)	(204)	(5,213)	(13,610)	(353)	(498)	(813)	(97,321)
Closing net book value	498,938	210,483	579,486		515,145	9,848	15,316	21,050	66,577	6,387	3,367	2,320	1,928,917
<b>At June 30, 2017</b> Revaluation / cost Accumulated depreciation	498,938	222,980 (12,497)	675,883 (96,397)		664,316 (149,171)	60,317 (50,469)	18,150 (2,834)	64,991 (43,941)	98,285	15,720 (9,333)	9,370 (6,003)	13,703 (11,383)	2,342,653 (413,736)
Net book value	498,938	210,483	579,486		515,145	9,848	15,316	21,050	66,577	6,387	3,367	2,320	1,928,917
Year ended June 30, 2018 Opening net book value Additions	498,938	210,483	579,486	-44,751	515,145 33,740	9,848 6,341	15,316 254	21,050 11,925	66,577 15,095	6,387	3,367 4,338	2,320	1,928,917
- cost - accumulated depreciation								(6,379)					(6,379) 2,883
Transferred from lease to owned assets	ı		1				ı	(3,496)		•			(3,496)
<ul><li>cost</li><li>accumulated depreciation</li></ul>				1 1				16,840 (9,798)	(16,840) 9,798		1 1	1 1	
Depreciation charge		(21,048)	. (28,975)	(1,305)	. (26,570)	(2,287)	. (1,550)	7,042 (4,835)	(7,042) (15,266)	- (4,916)	(2,195)	. (962)	- (109,909)
Closing net book value	498,938	189,435	550,511	43,446	522,315	13,902	14,020	31,686	59,364	15,625	5,510	3,210	1,947,962
<b>At June 30, 2018</b> Revaluation / cost Accumulated depreciation	498,938	222,980 (33,545)	675,883 (125,372)	44,751 (1,305)	698,056 (175,741)	66,658 (52,756)	18,404 (4,384)	87,377 (55,691)	96,540 (37,176)	29,874 (14,249)	13,708 (8,198)	15,555 (12,345)	2,468,724 (520,762)
Net book value	498,938	189,435	550,511	43,446	522,315	13,902	14,020	31,686	59,364	15,625	5,510	3,210	1,947,962
Depreciation rate (% ner annum)		10	5	2	5	20	10	20	20	33	33	33	

FOR THE YEAR ENDED JUNE 30, 2018

7.2 Particulars of immovable property (i.e freehold lands and leasehold lands) of the Holding Company are as follows:

	Location	Total area (in acres)
	Taluka & District Karachi (East)	
(i)	Naclass No. 362, Deh Joreji, Tapo Joreji.	16.00
(ii)	Survey Nos. 37/6-39 and 111/2-12, Deh Khanto, Tapo Landhi.	9.11
(iii)	Survey No.36, Deh Khanto, Tapo Landhi.	8.10
(iv)	Survey No.112, Deh Khanto, Tapo Landhi.	4.14
	District Malir Karachi	
(v)	Survey No. 38, Deh Khanto, Tapo Landhi .	10.00
(vi)	Survey Nos. 542, 543, 544 & 545, Deh Joreji, Taluka Bin Qasim.	16.00

**7.3** Freehold land, buildings on freehold land and plant & machinery had previously been revalued on June 30, 1997, June 30, 1999, January 1, 2004 and June 30, 2009.

The Holding Company as on June 30, 2014 again revalued its freehold land, buildings on freehold land, plant & machinery and assembly jigs. The revaluation exercise was carried out by independent valuer - Harvester Services (Pvt.) Ltd., (Approved valuers of Pakistan Banks' Association and Leasing Association of Pakistan) I. I. Chundrigar Road, Karachi. Freehold land was revalued on the basis of current market price whereas buildings on freehold land, plant & machinery and assembly jigs were revalued on the basis of depreciated market value (level 2).

The different levels have been defined in IFRS 13 as follows:

- Quoted prices (unadjusted) in active markets for identical assets or liabilities (level 1);
- Inputs other than quoted prices included within level 1 that are observable for the asset or liability, either directly (i.e., as prices) or indirectly (i.e., derived from prices) (level 2); and
- Inputs for the assets or liabilities that are not based on observable market data (i.e. unobservable inputs e.g. estimated future) (level 3).

The appraisal surplus arisen on latest revaluation exercise aggregating Rs.468.345 million has been incorporated in the books of the Holding Company and at the time of latest revaluation, forced sale value of the freehold lands, building on freehold lands and plant & machinery along with jigs were Rs.374.203 million, Rs.483.892 million and Rs.372.435 million respectively.

7.4 Had the operating fixed assets been recognised under the cost model, the carrying amount of each revalued class of operating fixed assets would have been as follows:

	Rupees	2017 s in '000
Freehold land	61,456	61,456
Buildings on freehold land	147,444	109,472
Plant and machinery	201,777	177,736
Assembly Jigs	7,834	2,262

FOR THE YEAR ENDED JUNE 30, 2018

### 7.5 The details of operating fixed assets disposed-off are as follows:

Particular of assets	Cost	Accumu- lated deprec- iation	Net book value	Sale proceeds	(Loss)/gain	Mode of disposal	Particular of buyers
Items having book value exceeding Rs.500,000 each			- Rupees in '000				
Vehicles							
	1,791	452	1,339	678	(661)	Negotiation	Mr. Muhammad Noman, House # 128/9, Sector 5-E, New Karachi.
	1,791	452	1,339	670	(669)	Negotiation	Mr. Muhammad Arif, House # B-30, Sector C-1, North Karachi.
	698	158	540	655	115	Negotiation	Mrs.Sameera Usman, House # 173-C, Punjab Cooperative Housing Society, Lahore Cantt, Lahore
	4,280	1,062	3,218	2,003	(1,215)		
Items having book value upto							
Rs.500,000 each	2,099	1,821	278	1,200	922		
June 30, 2018	6,379	2,883	3,496	3,203	(293)		
June 30, 2017	9,669	7,375	2,294	5,986	3,692		

### 7.6 Depreciation charge has been allocated as follows:

		2018	2017
	Note	Rupees	in '000
Cost of goods manufactured	30.1	90,870	81,711
Administrative expenses	32	19,039	15,610
		109,909	97,321

7.7 The Holding Company's present and future land, buildings on freehold land and plant & machinery are under mortgaged / hypothecated charged upto Rs.1,647 million (2017: Rs.1,647 million) with banks for short term finance facilities.

### 8. INTANGIBLE ASSETS

9.

		2018	2017
N	lote	Rupees	in '000
These represent computer software licenses.			
Cost			
At beginning of the year		842	842
Addition during the year		2,980	
At end of the year		3,822	842
Accumulated amortisation			
At beginning of the year		584	498
Add: charge for the year	32	338	86
At end of the year		922	584
Net book value		2,900	258
Rate of amortisation (% - per annum)		25	25
LONG TERM INVESTMENTS			
Associate - equity accounted investment	9.1	886,352	857,012
Others - available for sale	9.2	-	-
		886,352	857,012

FOR THE YEAR ENDED JUNE 30, 2018

### 9.1 Ghandhara Industries Limited

	Rupees	s in '000
Balance at beginning of the year	857,012	647,079
Share of profit / OCI for the year	346,606	210,784
Disposal of investment	(239,773)	-
Share of revaluation during the year	-	50,811
Dividend received	(77,493)	(51,662)
Balance at end of the year	886,352	857,012

Investment in Ghandhara Industries Limited (GIL) represents 4,066,168 (June 30, 2017: 5,166,168) fully paid ordinary shares of Rs.10 each representing 19.09% (June 30, 2017: 24.25%) of its issued, subscribed and paid-up capital as at June 30, 2018. GIL was incorporated on February 23, 1963 and its shares are quoted on Pakistan Stock Exchange Limited. The principal activity of GIL is the assembly, progressive manufacturing and sale of Isuzu trucks and buses.

As at

As at

The summary of financial statements / reconciliation of GIL as of March 31, 2018 is as follows:

	March 31, 2018	March 31, 2017
Summarised Statement of Financial Position	Rupees	
Non current assets	2,442,009	2,054,638
Current assets	8,251,850	6,224,700
	10,693,859	8,279,338
Non current liabilities	90,875	128,875
Current liabilities	5,969,984	4,627,242
	6,060,859	4,756,117
Net asset	4,633,000	3,523,221
Reconciliation to carrying amount		
Opening net assets	3,523,221	2,657,524
Revaluation during the year - net	-	209,529
Profit for the year	1,430,699	869,566
Other comprehensive loss	(1,354)	(354)
Dividend paid	(319,566)	(213,044)
Closing net assets	4,633,000	3,523,221
Holding Company's share (Percentage)	19.086%	24.25%
Holding Company's share	884,254	854,381
Goodwill and other adjustment	2,098	2,631
Carrying amount of investment	886,352	857,012
	Ninemen	the newled
	end	ths period led
	March 31,	March 31,
Summarised Profit or Loss Account	2018	2017
Revenue	11,565,648	6,235,963
Profit before tax	1,750,083	902,247
Profit after tax	1,262,398	627,713

The above figures are based on unaudited condensed interim financial information of GIL as at March 31, 2018. The latest financial statements of GIL as at June 30, 2018 are not presently available. Accordingly, results of operations of first three guarters of financial year 2018 and last guarter of financial year 2017 have been considered.

FOR THE YEAR ENDED JUNE 30, 2018

The investee company is an Associate of the Holding Company by virtue of common directorship.

The market value of investment as at June 30, 2018 was Rs.2,873.520 million (June 30, 2017: Rs.3,356.577 million).

- **9.1.1** The disposal was made after the requisite approval of Board of Directors' on April 9, 2018 and resultantly the Group earned gain of Rs.790.615 million from this transaction (Refer note 33).
- **9.2** Others available for sale

<b></b>	Automotive Testing & Training Centre (Private) Limited	Note	2018 Rupees	2017 in ' <b>000</b>
	187,500 (2017: 187,500) ordinary shares of Rs.10 each - <b>cost</b> Provision for impairment		1,875 (1,875)	1,875 (1,875)
10.	LONG TERM LOANS - Unsecured, considered good and interest free			
	Loans to employees Related parties - Key Management Personnel Other employees  Less: amounts recoverable within one year and grouped under current assets	10.1 & 10.2 10.1	2,730 9,667 12,397	3,417 10,656 14,073
	Related parties - Key Management Personnel Other employees	15	1,841 3,584 5,425 6,972	1,243 3,284 4,527 9,546

- These represent interest free loans provided to employees of the Group as per terms of employment for various purposes. These loans are repayable on monthly instalments, which varies from case to case.
- The maximum aggregate amount outstanding at the end of any month during the year ended June 30, 2018 from Key Management Personnel aggregated to Rs.3.537 million (2017: Rs.4.136 million).
- 11. LONG TERM DEPOSITS Unsecured,

considered good and interest free

	Deposits held with / against	Rupees	in '000
	Deposits held with / against: Central Depository Company of Pakistan Limited Lease facilities	25 14,156	25 12,912
	Utilities Others	6,444 110 20,735	6,219 110 19,266
12.	STORES, SPARES AND LOOSE TOOLS		
	Stores Spares and loose tools	90,752 1,015 91,767	86,288 186 86,474

**2018** 2017

FOR THE YEAR ENDED JUNE 30, 2018

#### 13. STOCK-IN-TRADE

---- Rupees in '000----**Raw materials** In hand 592,076 213,793 less: provision for obsolete / slow moving stock (15,000)(15,000)577,076 198,793 In transit 467,452 123,934 1.044.528 322.727 **Finished goods** In hand CBU - trucks and cars 163,130 94,897 CKD - trucks 265,144 165,658 Spare parts 48,660 57,202 Held with third parties CBU - trucks 6,743 771 CKD - trucks 132,239 In transit CBU - trucks 107,139 58,285 723,055 376,813 1,767,583 699,540

The present and future stock-in-trade, trade debts and receivables aggregating Rs.3,100.34 million (2017: Rs.3,114.7 13.1 million) of the Holding Company are under pledge / joint hypothecation charge with banks against short term finances and running finances (Refer note 27).

### TRADE DEBTS - Unsecured 14. considered good

2018 2017 Note -- Rupees in '000 ----Vehicles and assembly charges - due from Ghandhara Industries Limited an Associated Company 14.1 90,798 28,578 - others 1,097,317 485,227 1,188,115 513,805 Spare parts 12,929 2,362 1,201,044 516,167

The ageing of the trade debts receivable from Associated Company as at the reporting date is as follows: 14.1

2018 2017 - Rupees in '000 ----28,578

2018

2017

90,798 Up to 3 months

14.2 The maximum aggregate amount of trade receivable from related parties at the end of any month during the year was Rs.133.824 million (2017: Rs.122.050 million).

### FOR THE YEAR ENDED JUNE 30, 2018

### **15. LOANS AND ADVANCES** - Unsecured,

considered good and interest free

	Note	2018 Rupees	2017 s in '000
Current portion of long term loans Loans to:	10	5,425	4,527
Related party- Key Management Personnel Other employees	15.1 & 15.2 15.1	147	466 441 907
Advances to: Related party- Key Management Personnel Other employees Suppliers, contractors and others	15.3	148 6,460 63,843 70,451	34 3,231 41,703 44,968
Letters of credit		201 76,224	833

- 15.1 These represent interest free general loans and special loans provided to employees in accordance with Group's policy and have maturities upto twelve months.
- The maximum aggregate amount outstanding at the end of any month during the year ended June 30, 2018 from Key Management Personnel aggregated to Rs.0.400 million (2017: Rs.0.800 million).
- 15.3 Includes Rs.0.266 million (2017: Rs.0.221 million) advanced to The General Tyre and Rubber Company of Pakistan Limited an Associated Company for purchase of tyres.

### 16. DEPOSITS AND PREPAYMENTS

	Rupees	in '000
Deposits - considered good and interest free Prepaid	3,082	4,241
<ul><li>rent [Bibojee Services (Private) Limited -</li><li>the Holding Company]</li><li>others</li></ul>	6,355 3,307	708 5,733
Current account balances with statutory authorities	9,662 6,187 18,931	6,441 20,690 31,372

### **17. INVESTMENTS** - at fair value through profit or loss

As at June 30, 2018, the Group has 11,645,239.4261 (2017: Nil) units of BMA Chundrigar Road Savings Fund having market value of Rs.100.928 million.

### 18. OTHER RECEIVABLES

Considered good and interest free	2018 Rupees	2017 s in '000
Sales tax refundable / adjustable	94,919	-
Bank guarantee margin	21	7,574
Letters of credit margin	-	19,002
Security deposits and earnest money - interest free	10,021	5,857
Accrued interest	20	141
Receivable against sub lease	36,598	56,665
Others	5,038	522
	146,617	89,761

2010

**2018** 2017

2017

FOR THE YEAR ENDED JUNE 30, 2018

### **CASH AND BANK BALANCES** 19.

	Note	Rupees	in '000
Cash in hand		1	1
Cash at banks on:			
- current accounts		213,102	262,087
- deposit accounts	19.1	10,517	10,517
- term deposits receipts	19.2	34,999	305,000
- right subscription account		1,068,306	_
		1,326,924	577,604
Provision for doubtful bank balance	19.3	(3,912)	(3,912)
		1,323,012	573,692
		1,323,013	573,693

2018

- 19.1 These, during the year, carry mark-up upto 5.50% (2017: 5.50%) per annum.
- 19.2 Term deposit receipts (TDRs) have maturity days ranging from seven to thirty days from respective dates of acquisition. These TDRs carry mark-up at rates ranging from 5.0% to 6.2% (2017: 5.50% to 6.00%) per annum.
- 19.3 This represents provision made against bank balance held with Indus Bank Limited whose operations were ceased by the State Bank of Pakistan and is under liquidation. The above balance is net of Rs.42.586 million deposited in the deposit account and margin account against four letters of credit due in May and June 2000. Despite full payments and several reminders, the payment of above letters of credit has not been made to the supplier of goods. The Group considers that it has discharged its obligation against the said letters of credit.

#### **SHARE CAPITAL** 20.

20.1	Authorized	•		Rupees	s in '000
	80,000,000 ( Rs.10 each		,000) ordinary shares of	800,000	800,000
20.2	Issued, sub	scribed and	paid-up capital		
	2018	2017			
	No. of	shares			
	14,800,000	14,800,000	Ordinary shares of Rs.10 each fully paid in cash	148,000	148,000
	200,000	200,000	Ordinary shares of Rs.10 each issued as fully paid		
			bonus shares	2,000	2,000
	30,002,500	30,002,500	Ordinary shares of Rs.10 each		
			issued for acquisition	300,025	300,025
	45,002,500	45,002,500		450,025	450,025

20.3 At June 30, 2018, Bibojee Services (Private) Limited (the Ultimate Holding Company) held 25,343,817 (June 30, 2017: 28,046,417) ordinary shares of the Holding Company.

FOR THE YEAR ENDED JUNE 30, 2018

# 21. SURPLUS ON REVALUATION OF FIXED ASSETS - Net

			2018	2017
	t de la companya de	Note	Rupees	in '000
	Surplus on revaluation of the Holding Company's fixed assets Share of surplus on revaluation of fixed	21.1	972,241	988,570
	assets of an Associated Company		314,367 1,286,608	401,334 1,389,904
21.1	Surplus on revaluation of the Holding Company's fixed assets			
	Balance at beginning of the year Transferred to unappropriated profit on		1,226,546	1,268,109
	account of incremental depreciation for the year		(39,478) 1,187,068	(41,563) 1,226,546
	Less: related deferred tax of:    - opening balance    - incremental depreciation for the year    - effect of change in tax rate    - closing balance Balance at end of the year		237,976 (11,251) (11,898) 214,827 972,241	250,445 (12,469) - 237,976 988,570
22.	LIABILITIES AGAINST ASSETS SUBJECT TO FINANCE LEASE - Secured			
	Balance at beginning of the year		130,507	53,836
	Assets acquired during the year Repaid / adjusted during the year		14,486 (40,150) 104,843	93,299 (16,628) 130,507
	Current portion grouped under current liabilities		(39,015)	(38,313)
	Balance at end of the year		65,828	92,194

22.1 These represent vehicles acquired under finance lease / diminishing musharakah arrangements from various financial institutions. Rentals are payable on monthly basis. These finance facilities, during the year, were subject to finance cost at the rates ranged from 7.47% to 17.50% (2017: 7.93% to 17.50%) per annum. These facilities are secured against title of the leased vehicles in the name of lessor. The Group intends to exercise its option to purchase the leased vehicles upon completion of the lease terms.

The future minimum lease payments to which the Group is committed under the agreements will be due as follows:

Particulars	Upto one year	From one to five years	2018	Upto one year	From one to five years	2017
		R	upees in '000	)		
Minimum lease payments	43,315	70,588	113,903	47,720	96,927	144,647
Finance cost allocated to						
future periods	(4,300)	(4,760)	(9,060)	(9,407)	(4,733)	(14,140)
Present value of minimum						
lease payments	39,015	65,828	104,843	38,313	92,194	130,507

### 23. LONG TERM DEPOSITS - Interest free

		2018	2017
	Note	Rupees	in '000
Dealers' deposit Vendors	23.1	8,000 111	8,000 111
Others		1,500	1,500
		9,611	9,611

FOR THE YEAR ENDED JUNE 30, 2018

23.1 These deposits are interest free and are not refundable during subsistence of dealership. Further, these security deposits are non utilisable and the Group has not utilized any such deposit for the purpose of its business during the year.

### **DEFERRED GAIN ON SALE AND LEASE BACK TRANSACTION** 24.

During the year ended June 30, 2015, the Holding Company had entered into a sale and lease back transaction which resulted in finance lease. The excess of sale proceeds over the net book value of vehicle under sale and lease back arrangement has been recognised as deferred income and is amortized over the period of lease term.

### 25. **DEFERRED TAXATION - Net**

			2018	2017
		Note	Rupees	in '000
	The liability for deferred taxation comprises of			
	temporary differences relating to:			
	- accelerated tax depreciation allowance		59,144	55,309
	- surplus on revaluation of fixed assets		214,827	237,976
	- lease finances		201	325
	- provision for gratuity		(2,355)	(4,028)
	- provision for warranty claims		(1,011)	(1,065)
	- provision for obsolete / slow moving stock		(4,275)	(4,500)
	- provision for bank balances		(1,115)	(1,174)
			265,416	282,843
26.	TRADE AND OTHER PAYABLES			
20.	THADE AND OTHER TATABLES			
	Trade creditors		145,064	106,560
	Bills payable		684,059	220,742
	Accrued liabilities	26.1	98,631	198,751
	Refundable - CKD / CBU business		1,403	1,403
	Customers' credit balances	26.2	354,112	90,145
	Commission		34,226	22,826
	Unclaimed gratuity		231	231
	Dealers' deposits against vehicles - interest free		7,000	26,900
	Due to related parties		9,885	11,225
	Payable to UD Truck Corporations, Japan		8,429	7,203
	Payable to gratuity fund	26.3	12,320	13,427
	Withholding tax		8,377	2,694
	Sales tax payable - net		-	10,493
	Workers' profit participation fund	26.4	15,502	4,775
	Workers' welfare fund		4,656	15,114
	Retention money		103	718
	Advance against immoveable property		-	88,238
	Warranty claims		3,549	3,550
	Others	26.5	41,564	37,752
			1,429,111	862,747

26.1 Includes Rs.17.206 million (2017: Rs.20.878 million) which pertains to a key management person.

### FOR THE YEAR ENDED JUNE 30, 2018

26.2 These represent advances from customers against sale of trucks and carry no mark-up.

### 26.3 Provision for gratuity

The Holding Company has established a Fund - 'Ghandhara Nissan Limited - Employees Gratuity Fund' governed under an irrevocable trust to pay / manage gratuities of eligible employees. This is a trustee-administered fund and is governed by local regulations which mainly includes Trust Act, 1882, Companies Act, 2017, Income Tax Rules, 2002 and Rules under the Trust deed of the Scheme. Responsibility for governance of the Scheme, including investment decisions and contributions schedules lies with the board of trustees. Trustee of the Fund are appointed by the Holding Company and are employees of the Holding Company.

The latest actuarial valuation of the Scheme as at June 30, 2018 was carried out using the 'Projected Unit Credit Method'. Details of the Scheme as per the actuarial valuation are as follows:

### 26.3.1 Statement of financial position reconciliation

		2018 Rupees	2017 in '000
	Present value of defined benefit obligation Fair value of plan assets Benefits payable Net liability at end of the year	124,341 (113,665) 1,644 12,320	106,433 (97,745) 4,739 13,427
26.3.2	Net liability recognised		
	Net liability at beginning of the year Charge to profit or loss Contributions made by the Holding Company Re-measurement recognised in other comprehensive income	13,427 8,120 (13,427) 4,200 12,320	67,038 8,654 (78,963) 16,698 13,427
26.3.3	Movement in the present value of defined benefit obligation		
	Balance at beginning of the year Current service cost Interest expense Benefits paid Benefits due but not paid Re-measurement Balance at end of the year	106,433 7,982 9,709 (1,984) (954) 3,155 124,341	95,390 6,646 6,964 (7,981) (3,091) 8,505 106,433
26.3.4	Movement in the fair value of plan assets		
	Balance at beginning of the year Contribution received during the year Interest income Benefits paid Re-measurement	97,745 13,427 9,571 (6,033) (1,045) 113,665	30,000 78,963 4,956 (7,981) (8,193) 97,745

2010

9.25

10.00

SLIC

7.75

9.25

SLIC

**2001-2005** 2001-2005

2017

FOR THE YEAR ENDED JUNE 30, 2018

### 26.3.5 Expense recognised in consolidated statement of profit or loss

Expected rate of return on plan assets Expected rate of increase in future salaries

Mortality rates (for death in service)

		2018	2017
		Rupees	in '000
	Current service cost	7,982	6,646
		138	
	Net interest expense		2,008
		8,120	8,654
	B		
26.3.6	Re-measurement recognised in consolidated		
	other comprehensive income		
	Financial assumptions	102	179
	Experience adjustments	3,053	8,326
	Loss on remeasurement of plan assets	1,045	8,193
	2000 of Formododiomonic of plant about	4,200	16,698
		-1,200	10,000
26.3.7	Plan assets comprise of		
20.3.7	Figure assets comprise of		
	Fixed income instruments	53,652	30,153
	Mutual fund securities	55,990	33,643
	Cash at bank	4,023	33,949
		113,665	97,745
26.3.8	Significant actuarial assumptions and sensitivity		
		% per a	annum
	Discount rate		
	Discount rate	9.25	7.75

The sensitivity of the defined benefit obligation to changes in principal assumptions is:

	Impact on d	lefine benefit	obligation
	Change in assumption	Increase in assum- ption	Decrease in assumption
Discount rate	1.00%	112,891	136,545
Increase in future salaries	1.00%	136,566	112,672

The above sensitivity analysis is based on a change in an assumption while holding all other assumptions constant. In practice, this is unlikely to occur, and change in some of the assumptions may be correlated. When calculating the sensitivity of the defined benefit obligation to significant actuarial assumptions the same method (present value of defined benefit obligation calculated with the projected unit credit method at the end of reporting period) has been applied as when calculating the gratuity liability recognised within the statement of financial position.

The methods and types of assumptions used in preparing the sensitivity analysis did not change compared to the previous period.

- 26.3.9 Based on actuary's advice, the expected charge to consolidated profit or loss for the year ending June 30, 2019 amounts to Rs. 10. 102 million.
- 26.3.10 The weighted average duration of the scheme is 10 years.

FOR THE YEAR ENDED JUNE 30, 2018

### 26.3.11 Historical information

Present value of defined benefit obligation Experience adjustment

2018	2017	2016	2015	2014				
Rupees in '000								
124,341	106,433	95,390	80,791	70,356				
4,200	16,698	3,297	2,061	3,636				

### 26.3.12 Expected maturity analysis of undiscounted retirement benefit plan:

Less than a year	Between 1-2 years	Between 2-5 years	Over 5 years	Total
	F	Rupees in '00	0	
15,493	4,445	20,426	1,456,211	1,496,575

### 26.4 Workers' profit participation fund

At June 30, 2018

Balance at beginning of the year Allocation for the year Interest on funds utilised in the Holding Company's business

Payment made during the year Balance at end of the year

	2018	2017
Note	Rupees	s in '000
	4,775	44,711
34	15,502	39,775
35	495	168
	20,772	84,654
	(5,270)	(79,879)
	15,502	4,775

- 26.5 Includes deposits and instalments under the Holding Company's staff vehicle policy aggregating Rs.11.143 million (2017: Rs.9.664 million).
- Running finance and short term facilities available from commercial banks under mark-up arrangements aggregate to Rs.1,075 million (2017: Rs.625 million) and are secured by way of equitable, hypothecation and pari passu charge over fixed and current assets of the Holding Company. These, during the current financial year, carry mark-up at the rates ranging from 7.16% to 8.01% (2017: 7.54% to 7.65%) per annum. The arrangements are expiring on January 31, 2019.
- 27.1 The facilities for opening letters of credit as at June 30, 2018 aggregate to Rs.3,925 million (2017: Rs.3,525 million) of which the amount remained unutilised at the year-end was Rs.3,101 million (2017: Rs.3,010 million). Further, the Holding Company also has Finance against Import Merchandise facilities aggregating Rs.2,475 million (2017: Rs.2,525 million) as main limits and sub limits of these letters of credit facilities and letters of guarantee facilities aggregating Rs.400 million (2017: Rs.310 million) as sub limits of these letters of credit facilities. These facilities are secured against effective pledge of imported consignments, first pari passu charge over land along with buildings and plant & machinery and hypothecation charge over present and future stocks & books debts.
- **27.2** Facilities aggregated Rs.2,275 million (2017: Rs.2,125 million) out of the above mentioned facilities are also available to the Group level.

### 28. CONTINGENCIES AND COMMITMENTS

- 28.1 Certain cases have been filed against the Holding Company in respect of employees matters. These cases are pending before High Court of Sindh and National Industrial Relations Commission, Karachi. The management is confident that the outcome of these cases will be in the Holding Company's favour.
- 28.2 Commitment in respect of irrevocable letters of credit as at June 30, 2018 aggregate to Rs.140.251 million (2017: Rs.294.243 million).
- Guarantees aggregating Rs.5.601 million (2017: Rs.15.787 million) are issued by banks of the Holding Company to various government and other institutions. Further, the Holding Company has issued corporate guarantees aggregating Rs.538.749 million (2017: Rs.259.443 million) to the commercial banks against letters of credit facilities utilised by the Subsidiary Company.

FOR THE YEAR ENDED JUNE 30, 2018

### 29. **REVENUE** - Net

			2018	2017
		Note	Rupees	in '000
	Manufacturing activity			
	Local sales		4,469,661	7,359,864
	Less:			
	- sales tax		649,651	1,081,300
	- commission		22,935	85,223
			672,586	1,166,523
			3,797,075	6,193,341
	Trading activity			
	Local sales		1,312,695	440,694
	Export sales			1,483
			1,312,695	442,177
	Less:			
	- sales tax		191,841	65,222
	- discount and commission		21,285	1,450
			213,126	66,672
			1,099,569	375,505
			4,896,644	6,568,846
30.	COST OF SALES			
30.	COST OF SALES			
	Einighed goods at beginning of the year		210 520	165,813
	Finished goods at beginning of the year Cost of goods manufactured	30.1	318,528 3,357,414	5,108,503
	Purchases - trading goods	30.1	1,057,753	400,720
	Furchases - trading goods		4,415,167	5,509,223
	Finished goods at end of the year		(615,916)	(318,528)
	Tillistica goods at cita of the year		4,117,779	5,356,508
			4,117,773	0,000,000
30.1	Cost of goods manufactured			
	Raw materials and parts consumed	30.2	2,790,184	4,472,159
	Fabrication of contract vehicles	00.2	_, ,	11,164
	Stores and spares consumed		63,260	100,108
	Salaries, wages and benefits	30.3	266,980	271,258
	Transportation		16,109	13,665
	Repair and maintenance		46,423	56,493
	Depreciation	7.6	90,870	81,711
	Material handling		301	6,476
	Insurance		2,928	7,123
	Communication		1,863	641
	Rent, rates and taxes		7,682	7,088
	Travelling and entertainment		2,930	1,527
	Power generation costs		53,638	56,131
	Printing, stationery and office supplies		2,227	2,028
	Royalty expense		580	12,738
	Plant security		9,520	6,079
	Other manufacturing expenses		1,919	2,114
			3,357,414	5,108,503

## FOR THE YEAR ENDED JUNE 30, 2018

### 30.2 Raw materials and parts consumed

N	ote	Rupees	in '000
Stocks at beginning of the year		198,793	809,944
Purchases		3,168,467	3,861,008
		3,367,260	4,670,952
Stocks at end of the year	13	(577,076)	(198,793)
		2,790,184	4,472,159

30.3 Salaries, wages and benefits include Rs.3.914 million (2017: Rs.4.139 million) and Rs.3.723 million (2017: Rs.3.525 million) in respect of staff retirement gratuity and staff provident fund respectively.

### 31. DISTRIBUTION COST

Note	2018 Rupees	2017
	парссо	· III 000
Salaries and benefits 31.1	39,342	26,640
Utilities	154	306
Rent	3,000	7,500
Insurance	77	204
Repair and maintenance	27	11
Travelling and entertainment	8,230	6,887
Telephone and postage	754	163
Vehicle running	128	236
Printing, stationery and office supplies	667	435
Security	1,048	893
Warranty services	1,231	3,105
Godown and forwarding	2,489	2,454
Sales promotion expenses	7,853	5,217
Others	1,768	422
	66,768	54,473

31.1 Salaries and benefits include Rs.0.987 million (2017: Rs.1.087 million) and Rs.1.188 million (2017: Rs.1.079 million) in respect of staff retirement gratuity and staff provident fund respectively.

### 32. ADMINISTRATIVE EXPENSES

	Note	2018 Rupees	2017 in '000
Salaries and benefits Utilities Rent, rates and taxes Directors' fee Insurance Repairs and maintenance Depreciation and amortisation Auditors' remuneration Advertising Travelling and conveyance	7.6 & 8 32.2	136,642 2,443 14,642 1,335 3,129 2,564 19,377 1,500 1,768 11,653	127,675 2,884 16,463 1,257 3,036 7,776 15,696 1,500 2,917 8,599
Legal and professional charges Vehicle running Telephone and postage Printing and stationery Subscription Security expenses Donation Others		13,767 2,162 4,551 5,869 3,262 8,769 1,000 3,266 237,699	4,013 2,488 3,843 5,166 1,991 5,119 725 3,076 214,224

2018

2017

FOR THE YEAR ENDED JUNE 30, 2018

32.1 Salaries and benefits include Rs.3.219 million (2017: Rs.3.428 million) and Rs.3.339 million (2017: Rs.2.767 million) in respect of staff retirement gratuity and staff provident fund respectively.

### 32.2 **Auditors' remuneration**

	No Audit fee	ote	2018 Rupees	2017 in '000
	ShineWing Hameed Chaudhri & Co. Junaidy, Shoaib, Asad		500 1,000 1,500	500 1,000 1,500
33.	OTHER INCOME		1,500	1,000
	Income from financial assets Interest / mark-up earned on:			
	- deposit accounts 33	3.1	531	1,890
	- term deposit receipts 33	3.1	15,858	7,388
	Gain from sale of investment 9.	.1	790,615	-
	Unrealised gain on investment		928	-
			807,932	9,278
	Income from non-financial assets			
	Scrap sales - net of sales tax		4,582	5,296
	Gain on disposal of operating fixed assets		-	3,692
	Gain on disposal of non current asset			
	classified as held for sale		36,802	-
	Amortization of gain on sale and lease back			
	of fixed assets		6	5
	Commission income		10,820	5,198
	Exchange gain		76	1,015
	Others		1,410	2,083
			53,696	17,289
			861,628	26,567

Interest at the rates ranged from 4.16% to 6.20% (2017: 4.10% to 6.00%) per annum has been earned during the year 33.1 on term deposit receipts and deposit accounts placed under conventional banking system.

### 34. **OTHER EXPENSES**

		Note	2018 Rupees	2017 in '000
	Workers' profit participation fund Workers' welfare fund	26.4	15,502 4,656	39,775 15,114
	Loss on disposal of operating fixed assets	7.5	293 20,451	54,889
35.	FINANCE COST			
	Mark-up on running finances		19,354	1,124
	Lease finance charges		7,846	5,660
	Interest on workers' profit participation fund	26.4	495	168
	Bank and other charges		3,457	2,668
			31,152	9,620

FOR THE YEAR ENDED JUNE 30, 2018

### 36. TAXATION

		2018 Rupees	2017
	Current	nupees	III 000
	Current - for the year	276,748	294,243
	- prior year	10,564	89,419
		287,312	383,662
	Deferred	(0.010)	10.101
	- origination and reversal of temporary differences - impact of change in tax rate	(2,016) (2,295)	13,191 516
	impact of change in tax rate	(4,311)	13,707
		283,001	397,369
36.1	Relationship between income tax expense		
30.1	and accounting profit		
	Net profit before taxation	1,631,357	1,116,569
	Tax at the applicable income tax rate of 30% (2017: 31%)  Tax effect of expenses, which are not deductible for tax	489,407	346,136
	purposes and are taken to profit or loss	131,731	50,471
	Tax effect of expenses, which are deductible for tax	,	
	purposes but are not taken to profit or loss	(24,389)	(42,834)
	Tax effect of gains, which are not chargeable for tax purposes and are taken to profit or loss	(237,185)	
	Tax effect of share of profit of an Associate	(104,080)	(65,370)
	Tax effect of tax credits	(4,008)	(3,944)
	Tax effect of income subject to final tax regime	(13,145)	(11,645)
	Adjustments for current tax of prior years	10,564	89,419
	Super tax Deferred taxation	38,417 (4,311)	21,429 13,707
		283,001	397,369

The provision for current year tax of Group represent tax on taxable income at the rate of 30%. It also include provision for super tax at 3% as required under section 4B of the Income Tax Ordinance, 2001 for Holding Company. The management considers the tax provision made in the financial statements sufficient. A comparison of last three years of income tax provisions with tax assessed is presented below:

The Holding Company	2017	2016	2015
	Rı	upees in '000	
Income tax provision for the year - accounts	294,243	279,989	141,103
Income tax as per tax assessment	215,027	260,138	132,830
Excess	79,216	19,851	8,273

**36.2.1** Excess is mainly due to super tax provision recorded in respective years which have not become due as the Holding Company has filed petition in the High Court of Sindh against levy of super tax.

The Subsidiary Company	2017	2016	2015
	Ru	pees in '000 -	
Income tax provision for the year - accounts	66,983	23,914	3,845
Income tax as per tax assessment	66,129	23,955	2,544
Excess / (short)	854	(41)	1.301

FOR THE YEAR ENDED JUNE 30, 2018

### 37. **EARNINGS PER SHARE**

### 37.1 Basic earnings per share

2018 2017 ---- Rupees in '000 ----Net profit for the year 1,348,338 719,185 -- Number of shares --Restated **45,066,973** 45,066,973 Weighted average ordinary shares in issue ---- Rupees ---Restated 15.96 Earnings per share - basic and diluted 29.92

### 37.2 Diluted earnings per share

No figures for diluted earnings per share has been presented as the Holding Company has not issued any instruments carrying options which would have an impact on earnings per share when exercised.

### REMUNERATION OF CHIEF EXECUTIVE, DIRECTORS AND EXECUTIVES 38.

	2018			2017		
	Chief Executive	Directors	Executives	Chief Executive	Director	Executives
			Rupees	in '000		
Managerial remuneration	15,780	3,600	40,590	15,780	2,525	35,077
Bonus	-	-	9,944	2,550	615	4,654
Contribution to provident fund	850	-	1,958	850	103	1,521
Gratuity	850	-	1,584	850	103	1,266
Utilities	1,020	-	3,527	1,020	-	1,417
Passage / privilege leave	-	-	1,382	-	182	1,021
	18,500	3,600	58,985	21,050	3,528	44,956
Number of persons	1	1	13	1	1	12

- 38.1 The Chief Executive of the Holding Company is also entitled for the use of the Company maintained car, security, telephone, club and medical expenses at actual. He is also entitled to receive other benefits as per Holding Company policy applicable to all management employees.
- 38.2 Directors and certain Executives of the Holding Company are also provided with free use of the Holding Company maintained vehicles.
- 38.3 Aggregate amount charged in the Consolidated financial statements for meeting fee to Directors of Holding Company and Subsidiary Company was Rs.1.335 million (2017: Rs.1.257 million).

#### 39. TRANSACTIONS WITH RELATED PARTIES

Related parties comprise of the Ultimate Holding Company, Associated Companies, directors of the Group, companies in which directors are interested, staff retirement benefit plans, key management personnel and close members of the families of the directors & key management personnel. The Group in the normal course of business carries out transactions with various related parties. Amounts due from and to related parties are shown under receivables and payables. Significant transactions with related parties are as follows:

FOR THE YEAR ENDED JUNE 30, 2018

Nature of transaction	2018 Rupees	2018 2017 Rupees in '000	
Corporate office rent Dividend Subscription money against right issue	12,000 140,232 675,797	13,470 140,232	
3			
Contract assembly charges Fabrication of vehicles Reimbursement of expenses Purchase of parts and tyres Sale of vehicles Sale of parts Head office rent Dividend income	764,724 - 6,481 3,084 - 6 2,640 77,493	444,998 676 27,480 17 1,050 12 2,138 51,662	
Purchase of tyres, tubes and flaps	32,526	57,835	
Regional office rent	3,000	3,000	
Reimbursement of expenses	1,639	1,276	
Contribution made	8,251	7,371	
Contribution made	13,427	78,963	
Remuneration and other short term benefits Subscription money against right issue Sale of fleet vehicles	83,411 5,288	71,167 - 4,533	
	Corporate office rent Dividend Subscription money against right issue  Contract assembly charges Fabrication of vehicles Reimbursement of expenses Purchase of parts and tyres Sale of vehicles Sale of parts Head office rent Dividend income  Purchase of tyres, tubes and flaps Regional office rent  Reimbursement of expenses  Contribution made Contribution made Remuneration and other short term benefits Subscription money against	Corporate office rent Dividend Dividend Subscription money against right issue  Contract assembly charges Fabrication of vehicles Reimbursement of expenses Purchase of parts and tyres Sale of vehicles Sale of parts Head office rent Dividend income  Purchase of tyres, tubes and flaps Regional office rent  Contribution made Contribution made Remuneration and other short term benefits Subscription money against right issue  12,000 140,232 764,724 764,724 Fafficial income  764,724 Fafficial income  6,481	

**39.1** Associated company by virtue of common directorship.

### 40. PLANT CAPACITY

### **The Holding Company**

Against the production capacity of 4,800 (2017: 4,800) trucks and buses on single shift basis, the Holding Company produced 4,884 (2017: 4,923) trucks and buses of JAC, DongFeng and Isuzu. The Holding Company has also processed 4,754 (2017: 4,616) truck cabs through paint shop.

Against the designed annual production capacity of 6,000 vehicles at car plant, on single shift basis, the Holding Company has not assembled any vehicle and the plant was idle during the year ended June 30, 2018 and June 30, 2017.

FOR THE YEAR ENDED JUNE 30, 2018

### 41. FINANCIAL RISK MANAGEMENT

### 41.1 Financial risk factors

The Group has exposures to the following risks from its use of financial instruments:

- credit risk:
- liquidity risk; and
- market risk (including foreign exchange risk, interest rate risk and price risk).

The board of directors has overall responsibility for the establishment and overview of Group's risk management frame work. The board is also responsible for developing and monitoring the Group's risk management policies.

### (a) Credit risk

Credit risk represents the risk of financial loss being caused if counterparty fails to perform as contracted or discharge an obligation.

Credit risk primarily arises from long term loans, long term deposits, trade debts, loans and advances, other receivables, accrued interest / mark-up, investments and bank balances. To manage exposure to credit risk in respect of trade debts, management performs credit reviews taking into account the customer's financial position, past experience and other relevant factors. Where considered necessary, advance payments are obtained from. Credit risk on bank balances and margin held with banks is limited as the counter parties are banks with reasonably crediting ratings.

The maximum exposure to credit risk as at June 30, 2018 along with comparative is tabulated below:

	2018 Rupees	2017 s in '000
Long term loans	6,972	9,546
Long term deposits	6,579	6,354
Trade debts	1,201,044	516,167
Loans and advances	5,572	5,434
Deposits and prepayments	3,082	4,241
Other receivables	51,698	89,761
Bank balances	1,323,011	573,692
	2,597,958	1,205,195
All exposure to credit risk for trade debts at the reporting date by geographic region is with-i	in Pakistan.	
	2018	2017
The ageing of trade debts at the reporting date is as follows:	Rupees	s in '000
Up to 3 months	1,066,646	428,958
3 to 6 months	99,223	23,933
more than 6 months	35,175	63,276
	1,201,044	516,167

Based on past experience, consideration of financial position, past track records and recoveries, the management believes that trade debts past due over six months do not require any impairment.

FOR THE YEAR ENDED JUNE 30, 2018

### (b) Liquidity risk

Liquidity risk is the risk that the Group will encounter difficulty, in meeting obligation associated with financial liabilities. The Group's approach is to ensure, as far as possible, to always have sufficient liquidity to meet its liabilities when due. Prudent liquidity risk management implies maintaining sufficient cash and cash equivalent and ensuring the availability of adequate credit facilities. The Group's treasury department aims at maintaining flexibility in funding by keeping committed credit lines available.

Financial liabilities in accordance with their contractual maturities are presented below:

	Carrying amount	Less than 1 year	Between 1 to 5 years	5 years and above
June 30, 2018		Rupees	in '000	
Liabilities against assets				
subject to finance lease	104,843	39,015	65,828	-
Long term deposits	9,611	-	-	9,611
Trade and other payables	1,046,464	1,046,464	-	-
Accrued mark-up	9,528	9,528	-	-
Unclaimed dividend	10,675	10,675		
	1,181,121	1,105,682	65,828	9,611
	Carrying amount	Less than 1 year	Between 1 to 5 years	5 years and above
June 30, 2017		Rupees	in '000	
Liabilities against assets				
subject to finance lease	130,507	38,313	92,194	-
Long term deposits	9,611	-	-	9,611
Trade and other payables	750,019	750,019	-	-
Accrued mark-up	347	347	-	-
Unclaimed dividend	7,732	7,732		
	898,216	796,411	92,194	9,611

### (c) Market risk

Market risk is the risk that changes in market prices, such as foreign exchange rates, interest rates and equity prices will affect the Group's income or the value of its holdings of financial instruments. The objective of market risk management is to manage and control market risk exposures within acceptable parameters, while optimising the return.

### Foreign exchange risk

Foreign exchange risk is the risk that the fair value of future cash flows of a financial instrument shall fluctuate because of changes in foreign exchange rates. The Group is exposed to foreign exchange risk on import of raw materials, stores & spares and commission income denominated in U.S. Dollar, Euro, Japanese Yen and Chinese Yuan Renminbi (RMB). The Group's exposure is as follows:

FOR THE YEAR ENDED JUNE 30, 2018

h 00 0040	Rupees	Euro	U.S. Dollar	RMB
June 30, 2018 Trade and other payables	684,059	264	3,026	14,859
June 30, 2017			Rupees	RMB
Trade and other payables The following significant exchange rates have been applied:			220,742	14,033
			Reporting	date rate
			2018	2017
RMB to Rupee U.S. Dollar to Rupee			18.76 121.60	15.73 105.00
Euro to Rupee			141.57	120.14

### Sensitivity analysis

At June 30, 2018, if Rupee had strengthened by 5% against RMB, Dollar and Euro with all other variables held constant, profit before taxation for the year would have been higher/ (lower) by the amount shown below mainly as a result of net foreign exchange gain / (loss) on translation of net financial liabilities.

	2010	2017
	Rupees	in '000
Effect on profit for the year		
RMB to Rupee	13,938	11,037
U.S. Dollar to Rupee	18,398	-
Euro to Rupee	1,869	
	34,205	11,037
RMB to Rupee U.S. Dollar to Rupee	18,398 1,869	-

### Interest rate risk

Interest rate risk represents the risk that the fair value or future cash flows of a financial instrument will fluctuate because of change in market interest rates.

Majority of the interest rate risk of the Group arises from short term borrowings from banks, investments and balances held with banks. At the reporting date the profile of the Group's interest bearing financial instruments is as follows:

Fixed rate instruments - financial assets	Rupees	in '000
Bank balances  Variable rate instruments - financial liabilities	45,516	315,517
Liabilities against assets subject to finance lease	104,843	130,507

### Sensitivity analysis

At June 30, 2018, if the interest rates on the Group's variable rate instruments had been 1% higher / (lower) with all other variables held constant, profit before tax for the year would have been Rs.1.048 million (2017: Rs.1.305 million) lower / higher mainly as a result of net higher / (lower) interest expense.

### Price risk

Price risk represents the risk that the fair values or future cash flows of financial instruments will fluctuate because of changes in market prices (other than those arising from foreign exchange risk or interest rate risk), whether those changes are caused by factors specific to the individual financial instrument or its issuer, or factors affecting all similar financial instruments traded in the market. At June 30, 2018 / 2017 the Group, except short term investment having value Rs.100.928 million (2017: Rs. Nil) did not have any other financial instruments dependent on market prices.

FOR THE YEAR ENDED JUNE 30, 2018

### 41.2 Fair value of financial assets and liabilities

The carrying values of all financial assets and liabilities reflected in these consolidated financial statements approximate their fair values.

### 42. CAPITAL RISK MANAGEMENT

The Group's objectives when managing capital are to safeguard the Group's ability to continue as a going concern in order to provide returns for shareholders and benefits for other stakeholders and to maintain an optimal capital structure to reduce the cost of capital.

The Group manages its capital structure by monitoring return on net assets and makes adjustments to it in the light of changes in economic conditions. In order to maintain or adjust the capital structure, the Group may adjust the amount of dividends paid to shareholders and / or issue new shares. There was no change to the Group's approach to capital management during the year.

### 43. OPERATING SEGMENTS

These consolidated financial statements have been prepared on the basis of a single reportable segment.

- (a) All non-current assets of the Group at June 30, 2018 and 2017 are located in Pakistan.
- (b) 100% (2017: 99.96%) of the Group's sales relate to customers in Pakistan.
- (c) During the year, the Group's customers base remains diverse with no single customer accounting for more than 10% of net revenue.

### 44. NUMBER OF EMPLOYEES

Number of employees as at June 30,

- Permanent
- Contractual

Average number of employees

during the year

- Permanent
- Contractual

Fac	tory	Other			
2018	2017	2018	2017		
157	142	134	137		
592	447	45	44		
140	145	135	130		
521	437	43	41		

2018

### 45. PROVIDENT FUND RELATED DISCLOSURES

**45.1** The following information is based on un-audited financial statements of the Holding Company's Fund for the year ended June 30, 2018:

	Rupees in '000	
Size of the Fund - total assets	115,421	92,148
Cost of investments made	95,846	75,388
Percentage of investments made	83.04%	75.67%
Fair value of investments	127,982	113,973

2017

# NOTES TO THE CONSOLIDATED FINANCIAL STATEMENTS FOR THE YEAR ENDED JUNE 30, 2018

### 45.2 Break-up of the investments is as follows:

	2018 2 Percen	2017 <b>tage</b>	2018 Rupees	2017 in '000
Bank deposits	6.13	4.20	7,074	3,867
Government securities	50.16	45.25	57,900	41,700
Mutual funds	9.08	8.58	10,485	9,900
National Investment Trust - units Others	12.96 4.70	15.48 6.14	14,961 5,426	14,262 5,659

45.3 The investments out of provident fund have been made in accordance with the provisions of section 218 of the Act and conditions specified thereunder.

### SHAHRIAH SCREENING DISCLOSURE 46.

	2018		2017	
	Convent Shariah -ional Compliant		Convent -ional	Shariah Compliant
		Rupees	in 000	
Bank balances	1,316,215	10,709	576,794	810
Accrued mark-up	20	-	141	-
Accrued mark-up on running finance	6,902	2,626	347	-
Revenue	-	4,896,644	-	6,568,846
Other income				
a) Profit on saving accounts and term deposit receipts	13,874	2,515	9,278	-
b) Gain from sale of investment	-	790,615	-	-
c) Unrealised gain on investment	928	-	-	-
d) Dividend income	-	77,493	-	51,662
e) Others including exchange gain on actual currency	-	53,696	-	17,289
Mark-up / interest expense	19,356	8,339	3,979	2,973

FOR THE YEAR ENDED JUNE 30, 2018

### 47. NON-ADJUSTING EVENT AFTER REPORTING DATE

The Board of Directors of the Holding Company in their meeting held on September 19, 2018 have proposed final cash dividend of Rs. Nil (2017: Rs.5.00) per share, amounting to Rs. Nil (2017: Rs.225.013 million), for the year ended June 30, 2018.

### 48. CORRESPONDING FIGURES

The corresponding figures have been rearranged and/or reclassified, wherever considered necessary, to comply with the requirements of the Companies Act, 2017 and for the purposes of comparison and better presentation. Following major reclassification have been made:

**Reclassified from component** 

Trade and other payable

Reclassified to component

Unclaimed dividend (Disclosed on the face of consolidated statement of financial position) June 30, 2017

Rupees in '000

7,732

### 49. DATE OF AUTHORISATION FOR ISSUE

These Consolidated financial statements were authorised for issue on September 19, 2018 by the Board of Directors of the Holding Company.

4-cully

Ahmed Kuli Khan Khattak
Chief Executive Officer

ham heis

Syed Haroon Rashid
Director

1 /100

Muhammad Umair Chief Financial Officer

of				b
a member(s) of Ghai	ndhara Nissan Limited ar	nd holder of		
Ordinary Shares	as per Registered F	olio No./CDC Participant's	s ID and	Account
	hereby ap	opoint		
of				
or failing him/her				
		who is a		
		DC Participant's ID and Acc		
		y/our behalf at the 36th Anr		_
Company to be held	on Tuesday, 23rd Octob	oer 2018 at 09:30 A.M. and a	any adjournn	nent thereof.
Signed this	day of	2018		
Signed this	day of	2016.		
		Signature		
Witness:		Witness:		
Name with		Name with		
CNIC No.:		CNIC No.:		
		<del></del>		
Address:		Address:		
				V
			AFFI	ENUE
			STA	
			Rs.5	
			1.010	<i>'</i>
IMPORTANT:				
2				
		ust be deposited at the Com		
	Road, S.I.T.E., Karachi,	not later than 48 hours bef	ore the time	e of holding
meeting.				
O A Drove about	d alaa ba a mambar af th	a Campany		
2. A Proxy shoul	d also be a member of th	ie Company.		
3. CDC Shareho	olders and their Proxie	s must each attach an at	ttested nho	tocony of
		Passport with this Proxy For		
- I	,	,		

\_\_\_\_\_

# نما ئندگی فارم

	میئرر جسٹر فولیو کے مطابق عام شیئر کے اہل ہیں / CDC کے شر اکت کار کاشاختی نمبر
کاتقرر کرتے ہ	
,	و کے پان کی ناکامی کی
	۔ ہرے / ہمارے نما ئندہ کے طور پر سمپنی کی 36واں سالانہ جزل میٹنگ میں میری / ہماری طرف ہے ،
·	2ا کتوبر 2018 کوئٹے 09:30 بجے، منعقد ہونے والی ہے۔
	شخط
گواه	ئواه
نام ئام	
شاختی کارڈ نمبر	نناختى كارۋنمېر
5 روپے کے ریونیو فکٹ پر دستخط	
, , , , , , , , , , , , , , , , , , ,	
	; <sub>(</sub> (
کھنٹاں سرکم: جو زمالی میں کمپنی کر جسٹر ٹائونی E-3 جربر کر درائ	. اس نمائندگی فارم کو پوری طرح مکمل اور دستخط شدہ ہوناچا ہیے اور میٹنگ منعقد ہونے کے بعد 48 گ
	. ۱۰ من معن مدر مارور مع مده، در چه به در این منده می از در این منده می
	ئے۔ ایس نما ئندہ خود بھی کمپنیٰ کا ممبر ہو ناچا ہیے۔
نیاختی کار ڈیا اسبوں عرفضہ کو تاثیث و کانی غیر ور منسائ <sup>ک کری</sup> ں	۔

# **Dividend Mandate Form**

T.H.K. Associates (Pvt.) Ltd. 1st Floor, 40-C, Block-6, P.E.C.H.S Karachi-75400	Date://
I / We, Mr. / Ms. / Mrs. / M/s,	and being the registered shareholder dit in my bank account cash dividend, warrant. Following are my details to
Name of Shareholder	52 17 NEO
Folio No.	
CNIC No. / NTN / Passport No.	
(please attach an attested photocopy)	
Title of Bank Account	
Bank Account Number (COMPLETE)	
Bank's Name	
Bank's Branch Name	
Branch Code	
Address of Bank Branch	
Telephone Number (Landline)	
Telephone Number (Mobile)	
It is stated that the above-mentioned information is correct and that I wi mentioned information to the company and its share registrar as soon as the	
Signature of Member:	
Name: (PLEASE WRITE NAME IN BLOCK LETTERS)	





# Be aware, Be alert, Be safe

Learn about investing at www.jamapunji.pk

# **Key features:**

- Licensed Entities Verification
- Scam meter\*
- Jamapunji games\*
- Company Verification
- Insurance & Investment Checklist
- ??? FAQs Answered
- Online Quizzes

- Stock trading simulator (based on live feed from KSE)
- Knowledge center
- Risk profiler\*
- Financial calculator
- Subscription to Alerts (event notifications, corporate and regulatory actions)
- Jamapunji application for mobile device

jamapunji.pk

@jamapunji\_pk



Jama Punji is an Investor Education Initiative of Securites and Exchange Commission of Pakistan

\*Mobile apps are also available for download for android and ios devices



Address: F-3, Hub Chowki Road, S.I.T.E., Karachi-75730

Tel: 021-32556901 - 10 UAN: 111-190-190 Fax: 021-32556911 - 12 Email: info@ghandhara.com.pk Web: www.ghandharanissan.com.pk